

FALL 2020 FACT SHEET FINAL

Chabot College

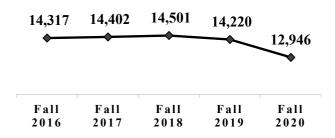
WWW.CHABOTCOLLEGE.EDU

Student Enrollment

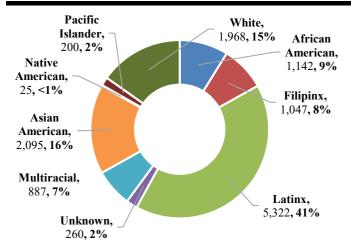
Unduplicated Headcount	12,946
Full-Time Equivalent (FTES)	4,233*

^{*}From the CLPCCD Argos Tool, as of 3/29/2021 (no exclusions)

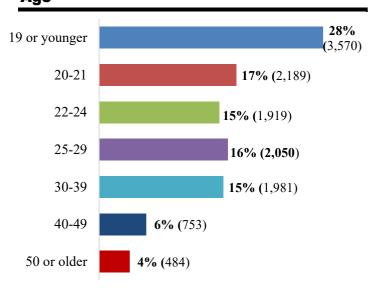
Five-Year Trend (Headcount)



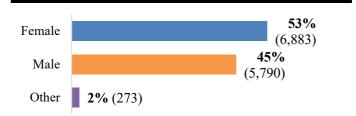
Race-Ethnicity



Age



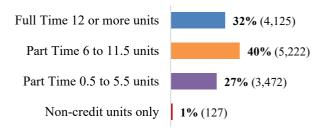
Gender



Citizenship

U.S. Citizen	11,276	87%
Permanent Resident	1,086	<u>8%</u>
Student Visa	64	<1%
Other	520	4%

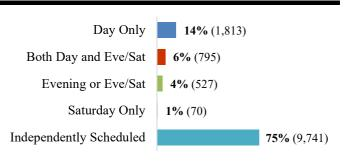
Attendance Status



Educational Goal

Transfer (with/without AA/AS)	7,065	55%
AA/AS Degree only	1,005	8%
Occupational certificate or job training	2,190	17%
Personal development	818	<u>6%</u>
Undecided	1,415	11%
Other / Unknown	453	3%

Enrollment Pattern



Annual Enrollment (2019-2020)

Unduplicated Headcount (Sum19, Fall 19 & Spr 20) 21,066



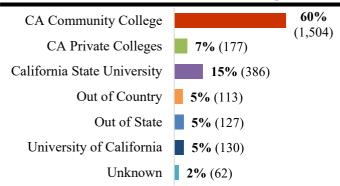
FALL 2020 FACT SHEET FINAL

Chabot College | www.chabotcollege.edu

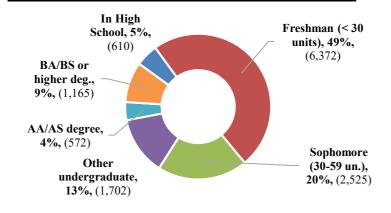
Enrollment Status

First time any college	2,147	17%
First time transfer	1,141	9%
Returning transfer	1,358	10%
Returning	6	<1%
Continuing	7,880	61%
In High School	414	3%

Transfer Students: Previous College



Student Educational Level



Residence (cities with 100+ students)

Hayward*	4,018	31%
San Leandro*	1,731	13%
Union City*	939	7%
Castro Valley*	870	7%
Oakland	834	6%
San Lorenzo*	637	5%
Fremont	556	4%
Livermore*	324	3%
Tracy	269	2%
Pleasanton*	231	2%
Dublin*	228	2%
Newark	192	1%
Alameda	123	1%
San Jose	112	1%
San Diego	103	1%
Other cities	1,779	14%

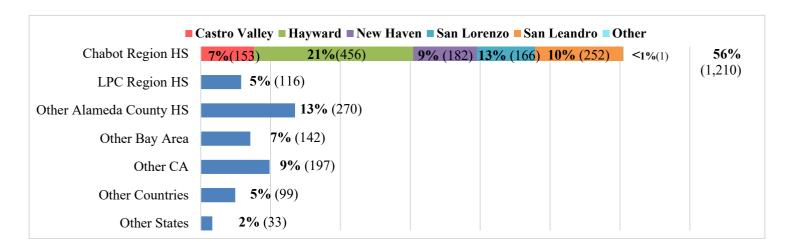
Note: *Cities in the District include Castro Valley, Hayward, San Leandro, San Lorenzo, Union City, Dublin, Livermore, and Pleasanton.

Official Residence (tuition purposes)

California Resident	12,536	97%
Out-of-state	253	2%
Out-of-country	157	1%

Note: "California Resident" category includes students who are exempt by law from paying non-resident tuition fees.

High School Districts (of First Time College Students)





SPRING 2021 FACT SHEET

Chabot College

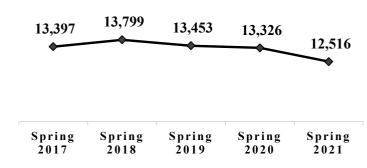
WWW.CHABOTCOLLEGE.EDU

Student Enrollment

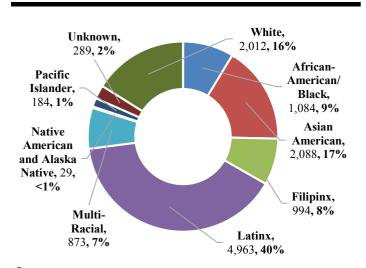
Unduplicated Headcount	12,516
Full-Time Equivalent (FTES)	4,081*

^{*}From the CLPCCD Argos Tool, as of 8/23/2021 (no exclusions)

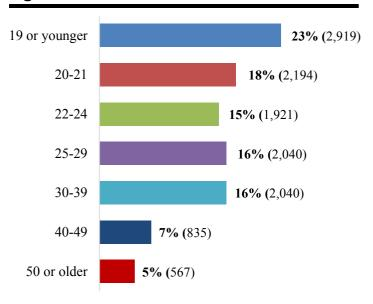
Five-Year Trend (Headcount)



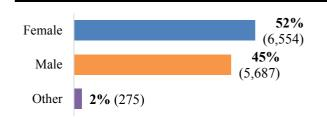
Race-Ethnicity



Age



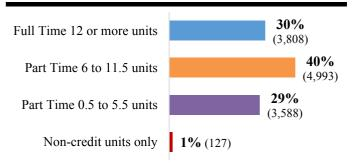
Gender



Citizenship

U.S. Citizen	10,934	87 <u>%</u>
Permanent Resident	1,043	8%
Student Visa	62	<1%
Other	477	4%


Attendance Status



Educational Goal

Transfer (with/without AA/AS)	6,645	53%
AA/AS Degree only	944	8%
Occupational certificate or job training	2,306	18%
Personal development	820	7%
Undecided	1,371	11%
Other / Unknown	430	3%

Enrollment Pattern



Annual Enrollment (2020-2021)

Unduplicated Headcount (Sum20, Fall 20 & Spr 21) 19,590



SPRING 2021 FACT SHEET

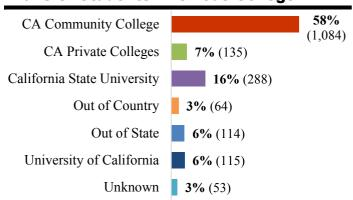
Chabot College

WWW.CHABOTCOLLEGE.EDU

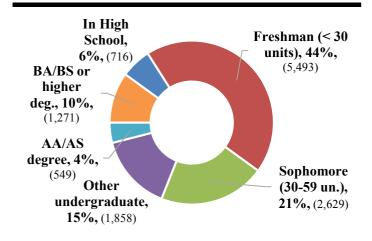
Enrollment Status

First time any college	800	6%
First time transfer	926	<u>7%</u>
Returning transfer	927	7%
Returning	4	<1%
Continuing	9,344	75%
In High School	515	4%

Transfer Students: Previous College



Student Educational Level



Residence (cities with 100+ students)

Hayward*	3,753	30%
San Leandro*	1,625	13%
Castro Valley*	859	7%
Union City*	793	6%
Oakland	790	6%
San Lorenzo*	564	5%
Fremont	549	4%
Livermore*	363	3%
Tracy	270	2%
Pleasanton*	257	2%
Dublin*	247	2%
Newark	163	1%
San Jose	127	1%
Alameda	116	1%
Other cities	2,040	16%

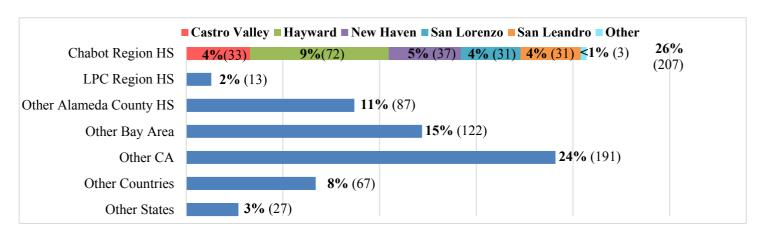
Note: *Cities in the District include Castro Valley, Hayward, San Leandro, San Lorenzo, Union City, Dublin, Livermore, and Pleasanton.

Official Residence (tuition purposes)

California Resident	12,161	97%
Out-of-state	225	2%
Out-of-country	130	1%

Note: "California Resident" category includes students who are exempt by law from paying non-resident tuition fees.

High School Districts (of First Time College Students)



Source: Chabot-Las Positas Institutional Research Dataset, Spring 2021 Final Count 7/15/2021