SUMMER 2019 FACT SHEET FINAL

Chabot College

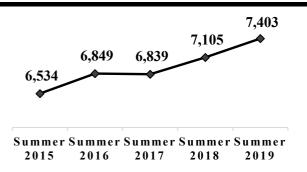
WWW.CHABOTCOLLEGE.EDU

Student Enrollment

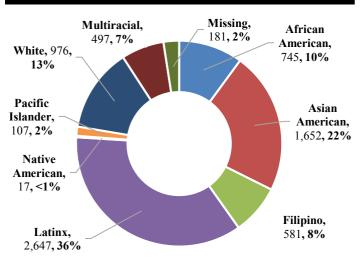
HABOT

Unduplicated Headcount	7,403
Full-Time Equivalent (FTES)	1,366*
*From CCCCO Data Mart	

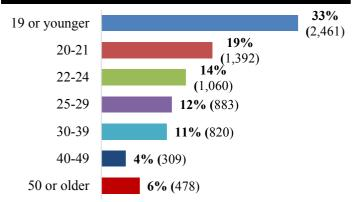
Five-Year Trend (Headcount)



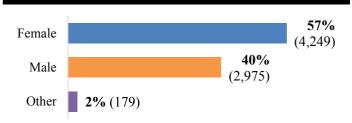
Race-Ethnicity



Age



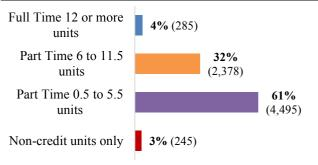
Gender



Citizenship

U.S. Citizen	6,486	88%
Permanent Resident	611	<u>9%</u>
Student Visa	33	<1 <u>%</u>
Other/Unknown	271	4%

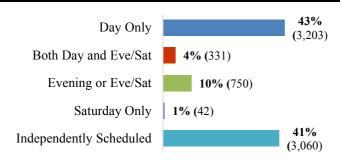
Attendance Status



Educational Goal

Transfer or Degree	4,037	55%
Occupational certificate or job training	663	9%
Personal development	777	10%
Undecided	979	13%
Other/Unknown	947	13%

Enrollment Pattern



Annual Enrollment (2018-2019)

Unduplicated Headcount (Sum18, Fall 18 & Spr 19) 20,935

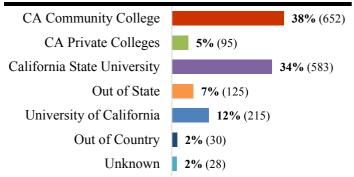


Chabot College | www.chabotcollege.edu

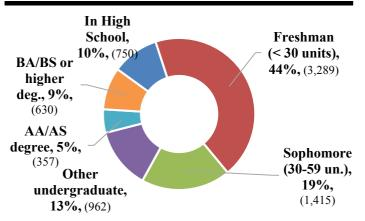
Enrollment Status

First time any college	593	8%
First time transfer	1,029	14%
Returning transfer	699	<u>9%</u>
Returning	6	<1%
Continuing	4,380	<u>59%</u>
In High School	696	9%

Transfer Students: Previous College



Student Educational Level



Local Residence (cities with 100+ students)			
Hayward*	2,498	34%	
San Leandro*	1,069	14%	
Union City*	554	7%	
Castro Valley*	529	7%	
Oakland	441	6%	
San Lorenzo*	386	5%	
Fremont	337	5%	
Livermore*	176	2%	
Dublin*	173	2%	
Pleasanton*	160	2%	
Tracy	159	2%	
Newark	134	2%	
Other cities	787	10%	

Note: *Cities in the District include Castro Valley, Hayward, San Leandro, San Lorenzo, Union City, Dublin, Livermore, and Pleasanton.

Official Residence (tuition purposes)

California Resident	7,213	97%
Out-of-state	121	2%
Out-of-country	67	1%

Note: "California Resident" category includes students who are exempt by law from paying non-resident tuition fees.

High School Districts (of First Time College Students)

Castro Valle	• •		w Haven	San Lorenzo	San Leandro	Other
Chabot Region HS	5% 16% (96)	7%	10%	7% (2	/	48%
LPC Region HS	⁽²⁷⁾ 6% (35)	(40)	(62)		(18)	(282)
Other Alameda County HS	13%	6 (78)				
Other Bay Area	13%	(75)				
Other CA	5% (27)					
Other Countries	6% (36)					
Other States	3% (17)					