Accountability Reporting for the Community Colleges (ARCC) 2010

Presentation to Chabot-Las Positas Community College District Board of Trustees June 1, 2010

Presenters

o Institutional Researchers

- Dr. Carolyn Arnold, Chabot
- Dr. Amber Machamer, Las Positas

Overview

o ARCC Background

o Methodology

Colleges' Performance & Assessment

o Next Steps

ARCC Background

- Accountability Reporting for the Community Colleges (ARCC)
- Annual evaluation of community college performance (on student outcomes)
- Compiled by CCC Chancellor's Office
- Requires "Board interaction"
- Report goes to the State Legislature

ARCC College Reports

Methodology
College measures
Peer groups

Self-Assessment

College Measures

• Progress and Achievement: Degree/Certificate/Transfer

- Progress and Achievement Rate
- Percentage of students earning 30 or more units
- Fall to Fall Persistence Rate for new students
- Progress and Achievement: Workforce Development
 - Annual success rate for vocational courses
- Pre-Collegiate Improvement
 - Annual success rate for Basic Skills courses
 - Basic Skills Improvement Rate
 - ESL Improvement Rate

Peer Groups

- For each college outcome, college peer groups were developed statistically based on similar college or local characteristics
- Benchmarking within peer groups
- Not diagnostic within college (shows what, not why)
- Chabot and Las Positas were usually in different peer groups

College Self-Assessment

- Each college composed a 1-page analysis of their performance
- Analyzed status within peer groups
- Identified college activities and local factors that could impact the numbers

ARCC

College Performance Chabot College

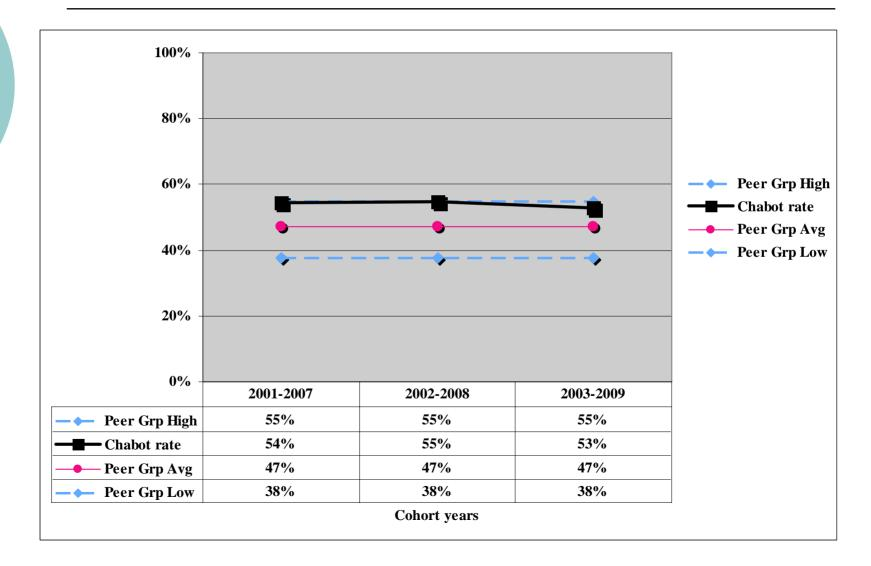
Chabot College Student Progress and Achievement: Degree/Certificate/Transfer

Progress and Achievement Rate: Percentage of first-time students who showed intent to complete and who achieved any of the following outcomes within six years: Transferred to a 4-year college; earned an AA/AS; earned a Certificate (18 units or more); achieved "Transfer Directed" status; achieved "Transfer Prepared" status.

	2001-02 to	2002-03 to	2003-04 to
	2006-07	2007-08	2008-09
Student Progress and Achievement Rate	54%	55%	53%

Chabot Peer Groups

Student Progress and Achievement Rate



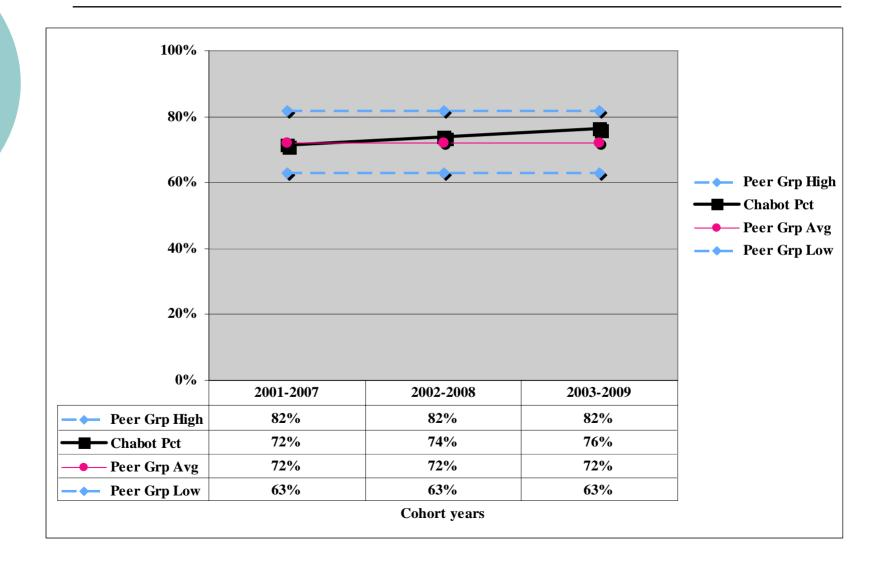
Chabot College Student Progress and Achievement: Degree/Certificate/Transfer

Percent of Students Who Earned at Least 30 Units:

Percentage of first-time students who showed intent to complete and who earned at least 30 units while in the CCC System.

	2001-02 to	2002-03 to	2003-04 to
	2006-07	2007-08	2008-09
Percent of Students Who Earned at Least 30 Units	72%	74%	76%

Chabot Peer Groups Percent of Students who Earn at Least 30 Units



Chabot College

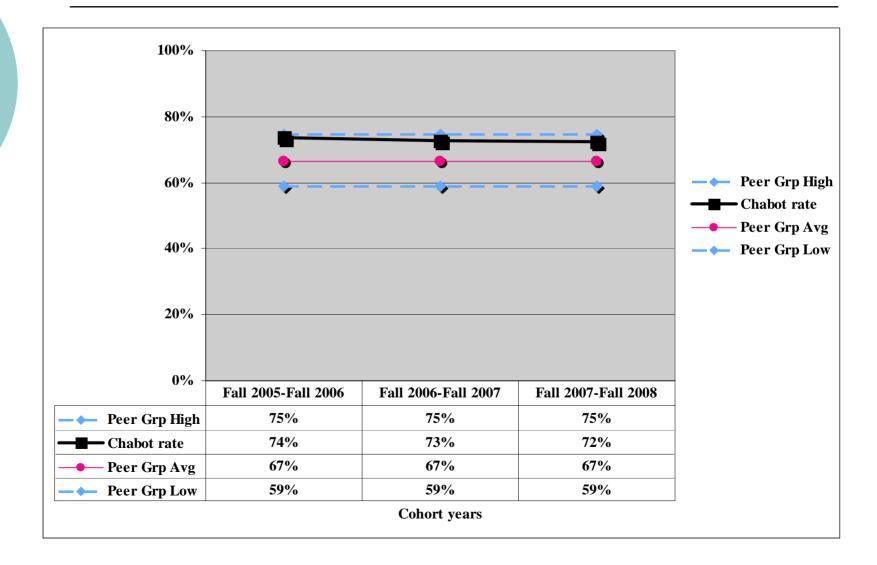
Student Progress and Achievement: Degree/Certificate/Transfer

Persistence Rate:

Percentage of first-time students with a minimum of six units earned in a Fall term and who returned and enrolled in the subsequent Fall term anywhere in the system.

	Fall 2005	Fall 2006	Fall 2007
	to Fall 2006	to Fall 2007	to Fall 2008
Fall-to-Fall Persistence Rate	74%	73%	72%

Chabot Peer Groups Fall to Fall Persistence Rate

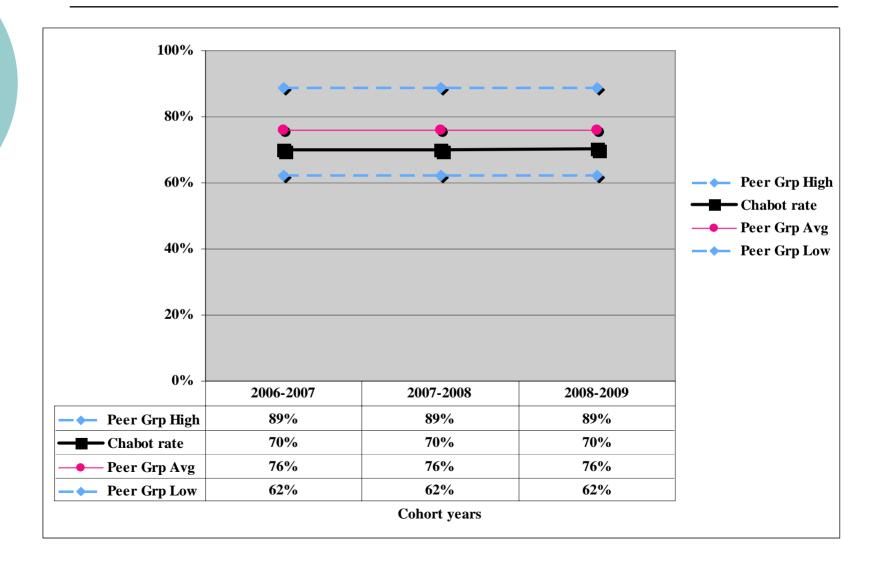


Chabot College Student Progress and Achievement: Vocational/Occupational/Workforce

Annual Successful Course Completion Rate for Vocational Courses: Percentage of students completing for-credit vocational courses with a grade of "C" or better.

	2006-07	2007-08	2008-09
Annual Success Rate for Vocational Courses	70%	70%	70%

Chabot Peer Groups Vocational Course Success Rate

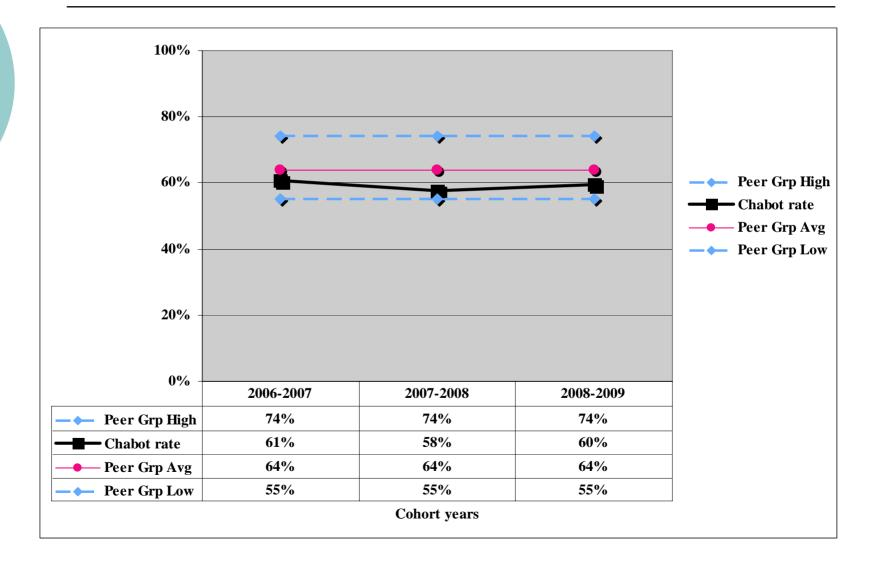


Chabot College Pre-Collegiate Improvement: Course Success Rate for Basic Skills

Annual Successful Course Completion Rate for Basic Skill Courses: Percentage of students completing for-credit basic skills courses with a grade of "C" or better.

	2006-07	2007-08	2008-09
Annual Success Rate for Basic Skills Courses	61%	58%	60%

Chabot Peer Groups Basic Skills Course Success Rate



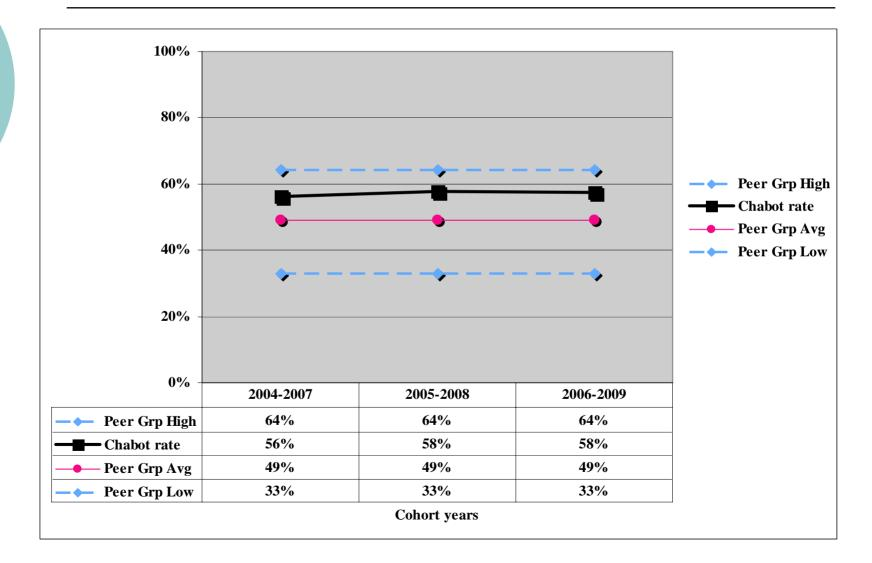
Chabot College Pre-Collegiate Improvement: Improvement Rates for Basic Skills

Improvement Rates for Basic Skills Courses: Percentage of students successfully completing a basic skills course 2 or more levels below college level, who successfully complete a higher-level course in the same discipline within 3 academic years.

	2004-05 to	2005-06 to	2006-07 to
	2006-07	2007-08	2008-09
Annual Improvement Rate for Basic Skills Courses	56%	58%	58%

Chabot Peer Groups

Basic Skills Course Improvement Rate

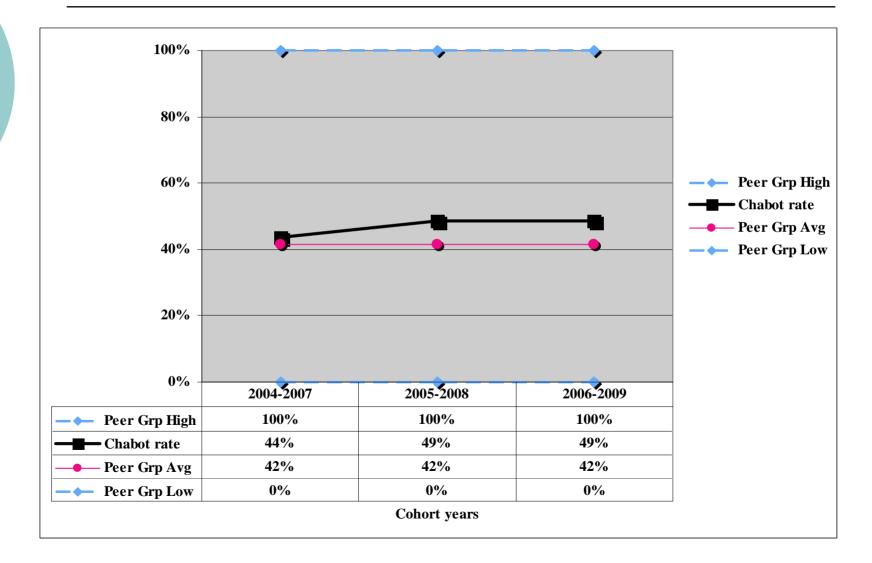


Chabot College Pre-Collegiate Improvement: Improvement Rates for ESL

Improvement Rates for ESL Courses: Percentage of students successfully completing an ESL course who successfully complete a higher-level ESL or English course within 3 academic years.

	2004-05 to	2005-06 to	2006-07 to
	2006-07	2007-08	2008-09
Annual Improvement Rate for ESL Courses	44%	49%	49%

Chabot Peer Groups ESL Course Improvement Rate



ARCC

College Performance Las Positas College

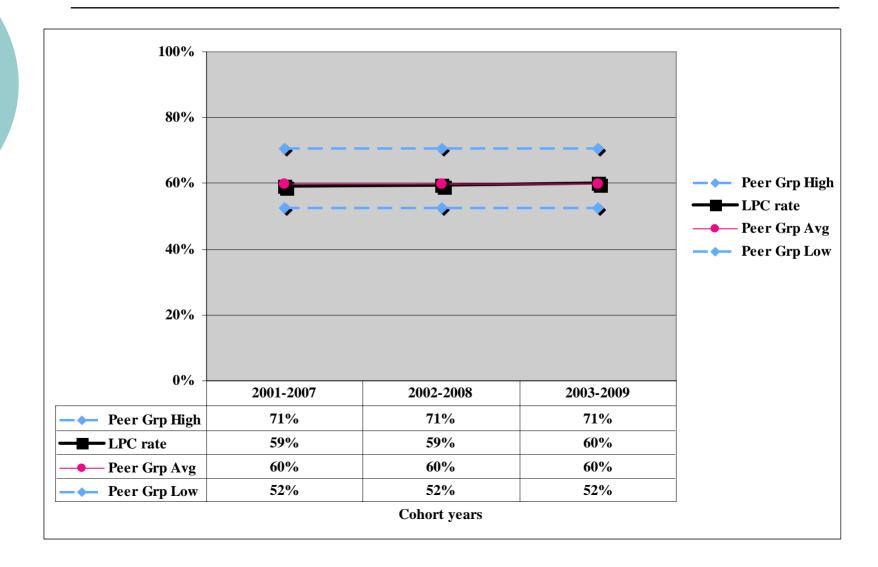
Las Positas College Student Progress and Achievement: Degree/Certificate/Transfer

Progress and Achievement Rate: Percentage of first-time students who showed intent to complete and who achieved any of the following outcomes within six years: Transferred to a 4-year college; earned an AA/AS; earned a Certificate (18 units or more); achieved "Transfer Directed"

status; achieved "Transfer Prepared" status.

	2001-02 to 2006-07	2002-03 to 2007-08	2003-04 to 2008-09	
Student Progress and Achievement Rate	59%	59%		60%

Las Positas College Peer Groups Student Progress and Achievement Rate



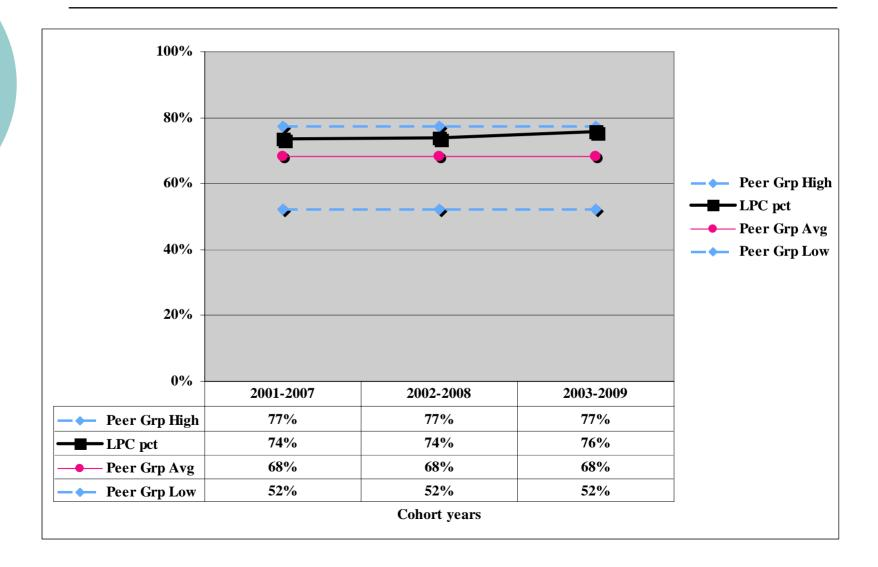
Las Positas College Student Progress and Achievement: Degree/Certificate/Transfer

Percent of Students Who Earned at Least 30 Units:

Percentage of first-time students who showed intent to complete and who earned at least 30 units while in the CCC System.

	2001-02 to	2002-03 to	2003-04 to
	2006-07	2007-08	2008-09
Percent of Students Who Earned at Least 30 Units	74%	74%	76%

Las Positas College Peer Groups Percent of Students who Earned at Least 30 Units



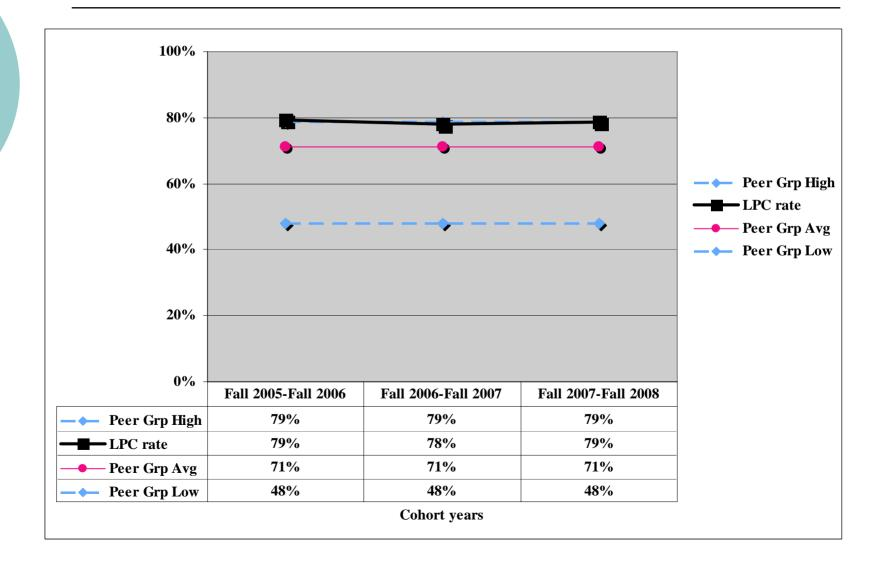
Las Positas College Student Progress and Achievement: Degree/Certificate/Transfer

Persistence Rate:

Percentage of first-time students with a minimum of six units earned in a Fall term and who returned and enrolled in the subsequent Fall term anywhere in the system.

	Fall 2005	Fall 2006	Fall 2007
	to Fall 2006	to Fall 2007	to Fall 2008
Fall-to-Fall Persistence Rate	79%	78%	79%

Las Positas College Peer Groups Fall to Fall Persistence Rate

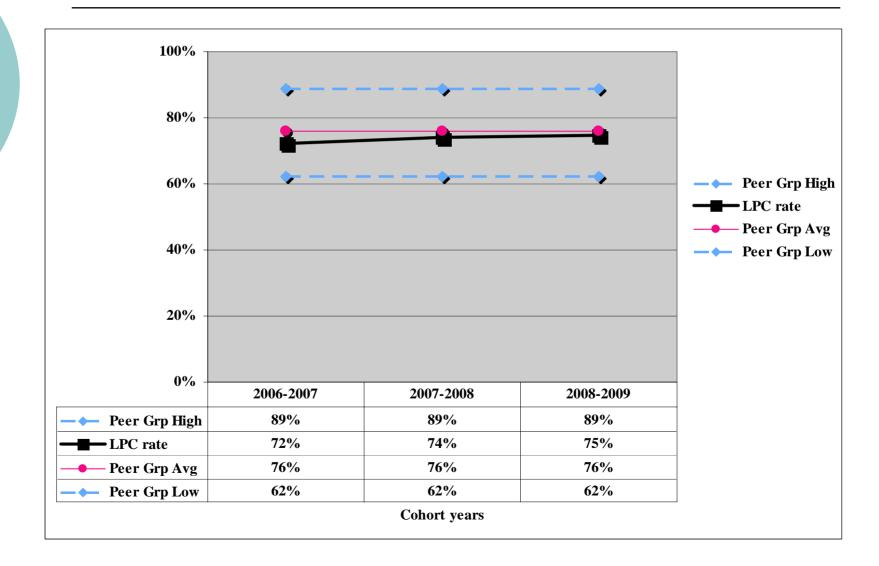


Las Positas College Student Progress and Achievement: Vocational/Occupational/Workforce

Annual Successful Course Completion Rate for Vocational Courses: Percentage of students completing for-credit vocational courses with a grade of "C" or better.

	2006-07	2007-08	2008-09
Annual Success Rate for Vocational Courses	72%	74%	75%

Las Positas College Peer Groups Vocational Course Success Rate

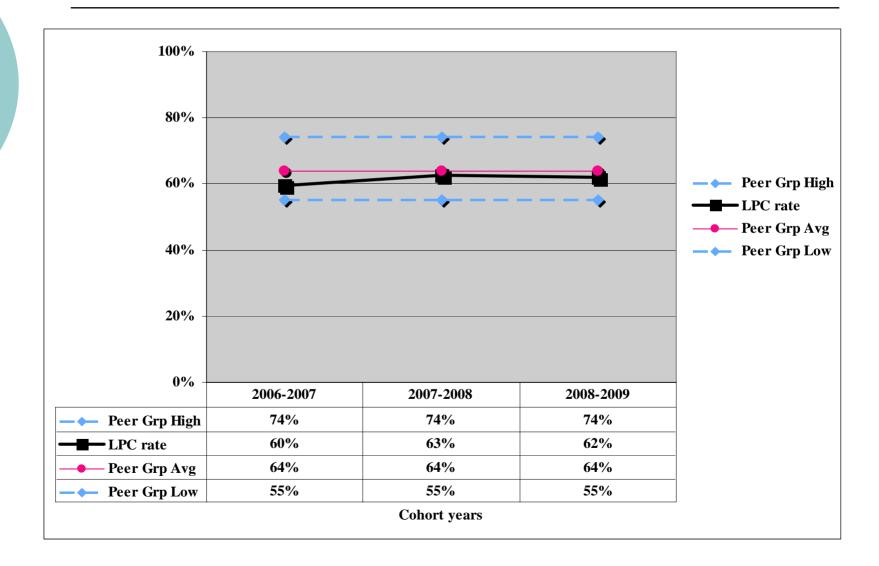


Las Positas College Pre-Collegiate Improvement: Course Success Rate for Basic Skills

Annual Successful Course Completion Rate for Basic Skill Courses: Percentage of students completing for-credit basic skills courses with a grade of "C" or better.

	2006-07	2007-08	2008-09
Annual Success Rate for Basic Skills Courses	60%	63%	62%

Las Positas College Peer Groups Basic Skills Course Success Rate

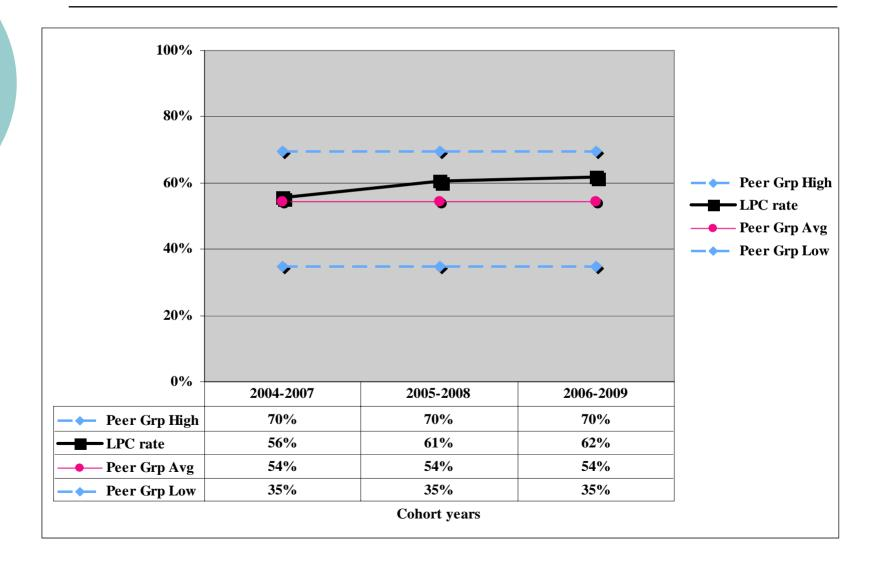


Las Positas College Pre-Collegiate Improvement: Improvement Rates for Basic Skills

Improvement Rates for Basic Skills Courses: Percentage of students successfully completing a basic skills course 2 or more levels below college level, who successfully complete a higher-level course in the same discipline within 3 academic years.

	2004-05 to	2005-06 to	2006-07 to
	2006-07	2007-08	2008-09
Annual Improvement Rate for Basic Skills Courses	56%	61%	62%

Las Positas College Peer Groups Basic Skills Course Improvement Rate

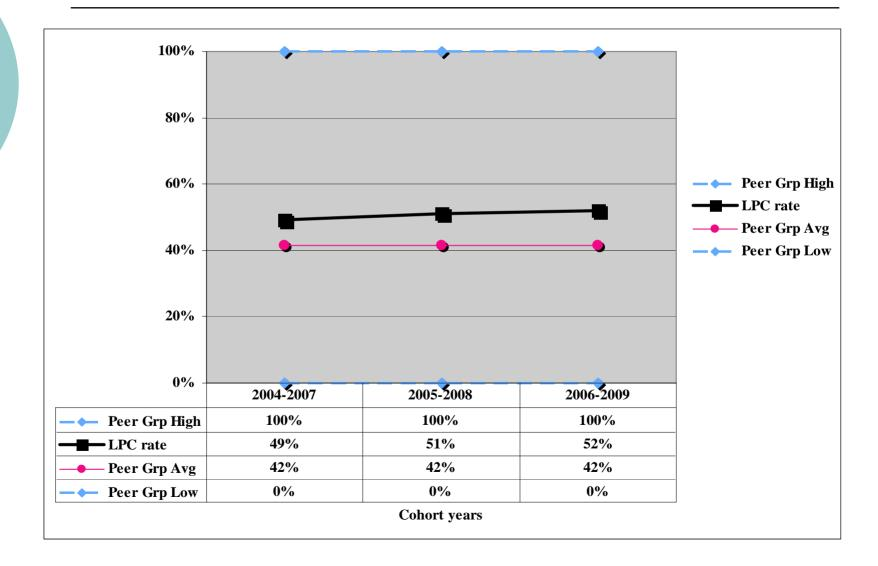


Las Positas College Pre-Collegiate Improvement: Improvement Rates for ESL

Improvement Rates for ESL Courses: Percentage of students successfully completing an ESL course who successfully complete a higher-level ESL or English course within 3 academic years.

	2004-05 to	2005-06 to	2006-07 to
	2006-07	2007-08	2008-09
Annual Improvement Rate for ESL Courses	49%	51%	52%

Las Positas College Peer Groups ESL Course Improvement Rate





Review and monitor data for accuracy and consistency

Use results in program and strategic planning

• Participate in state review of measures

ARCC

Questions & Discussion