Accountability Reporting for the Community Colleges (ARCC) 2012

Presentation by:

- Dr. Carolyn Arnold, Chabot College
- Mr. Rajinder Samra, M.S., Las Positas College

Presentation to the Chabot-Las Positas Community College District Board of Trustees

November 13, 2012

ARCC

Selected Performance Indicators

Chabot College

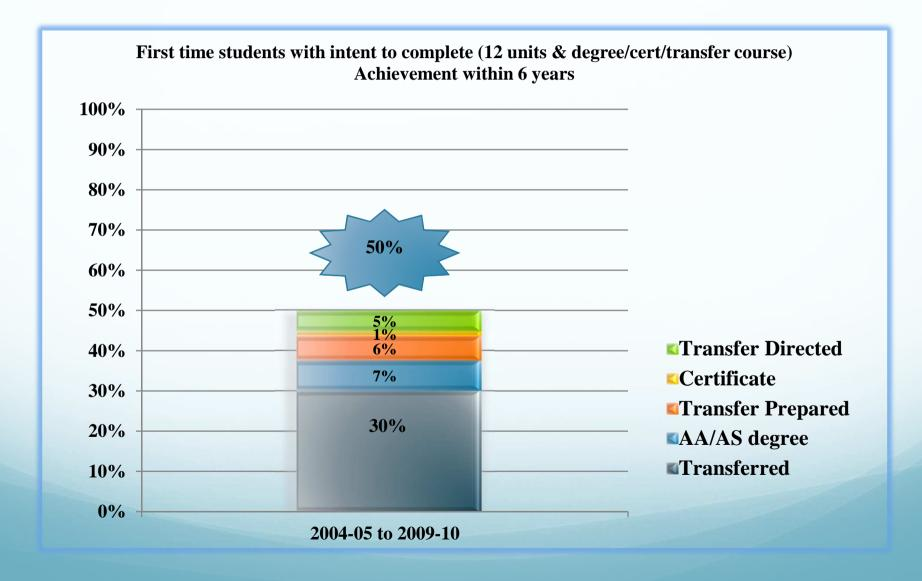
Chabot College Student Progress and Achievement: Degree/Certificate/Transfer

Progress and Achievement Rate: Percentage of first-time students who showed intent to complete and who achieved any of the following outcomes within six years:

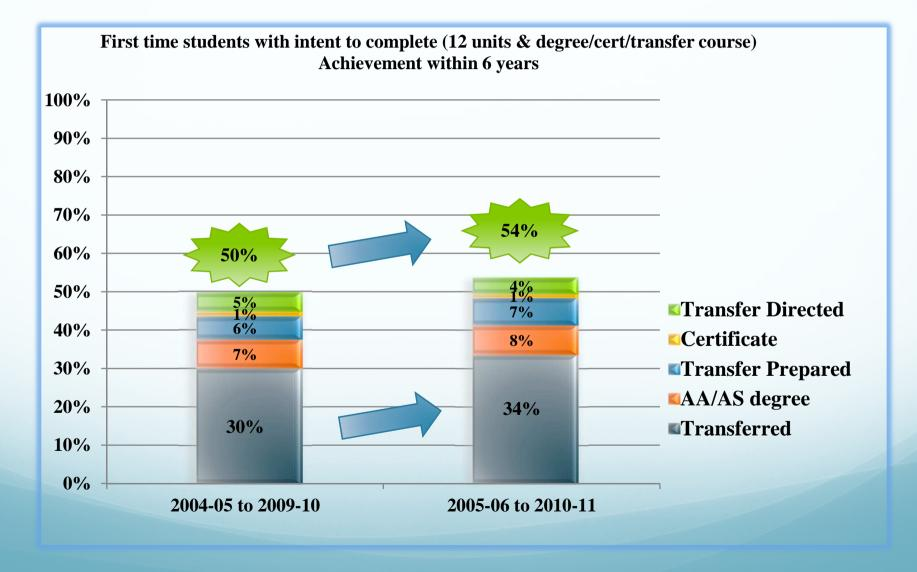
- 1. Achieved "Transfer Directed" status
- 2. Earned a Certificate (18 units or more)
- 3. Achieved "Transfer Prepared" status
- 4. Earned an AA/AS degree
- 5. Transferred to a 4 year college.

	2003-04 to	2004-05 to	2005-06 to
	2008-09	2009-10	2010-11
Student Progress and Achievement Rate	50%	50%	54%

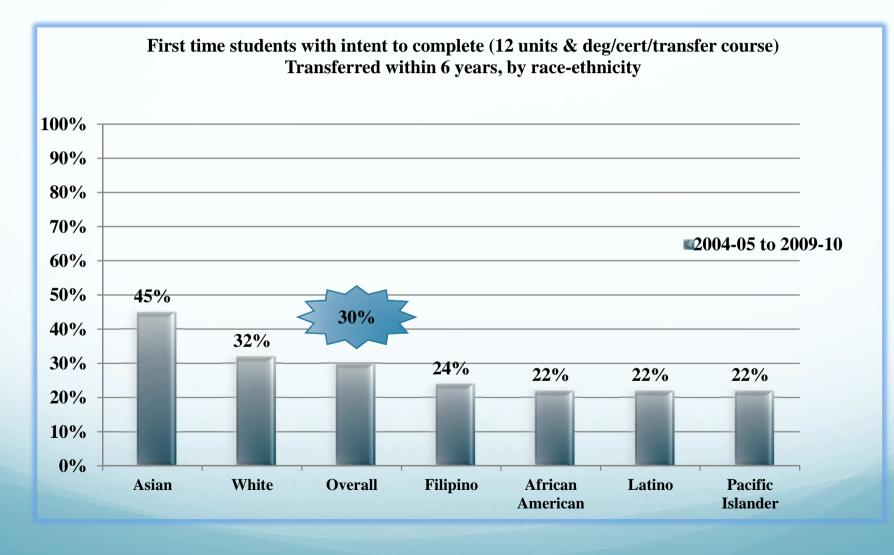
Chabot College Components of Student Progress and Achievement Rate



Chabot College Components of Student Progress and Achievement Rate

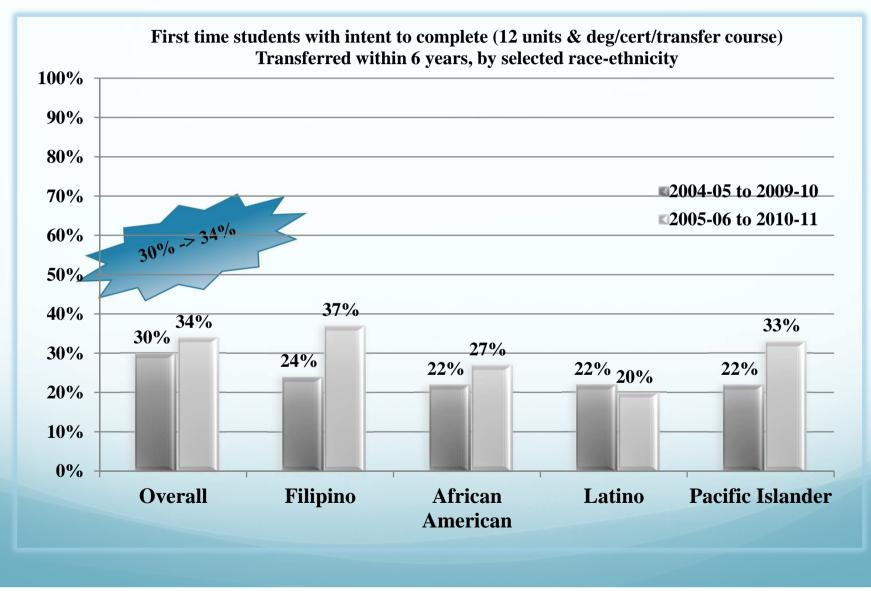


Chabot College Components of Student Progress and Achievement Rate: Transferred



Chabot College

Components of Student Progress and Achievement Rate: Transferred



ARCC

Selected Performance Indicators

Las Positas College

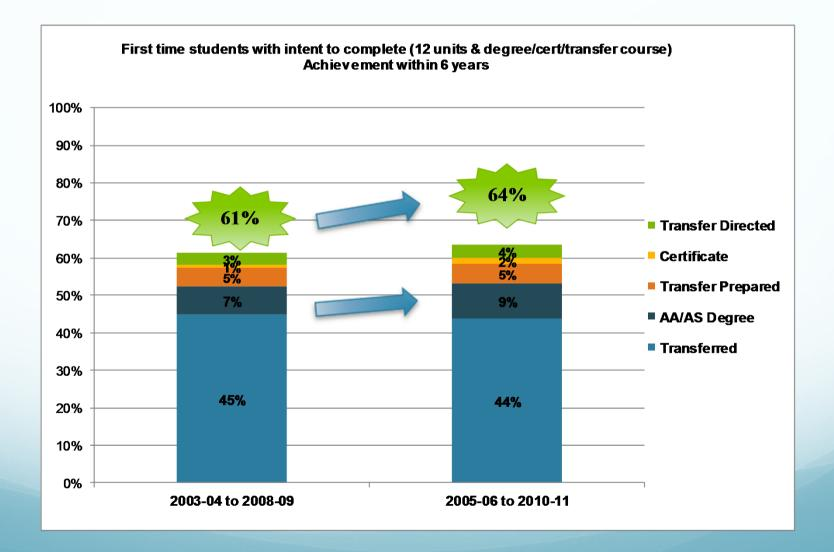
Las Positas College Student Progress and Achievement: Degree/Certificate/Transfer

Progress and Achievement Rate: Percentage of first-time students who showed intent to complete and who achieved any of the following outcomes within six years:

- 1. Achieved "Transfer Directed" status
- 2. Earned a Certificate (18 units or more)
- 3. Achieved "Transfer Prepared" status
- 4. Earned an AA/AS degree
- 5. Transferred to a 4 year college.

	2003-04 to	2004-05 to	2005-06 to
	2008-09	2009-10	2010-11
Student Progress and Achievement Rate	61%	65%	64%

Las Positas College Components of Student Progress and Achievement Rate

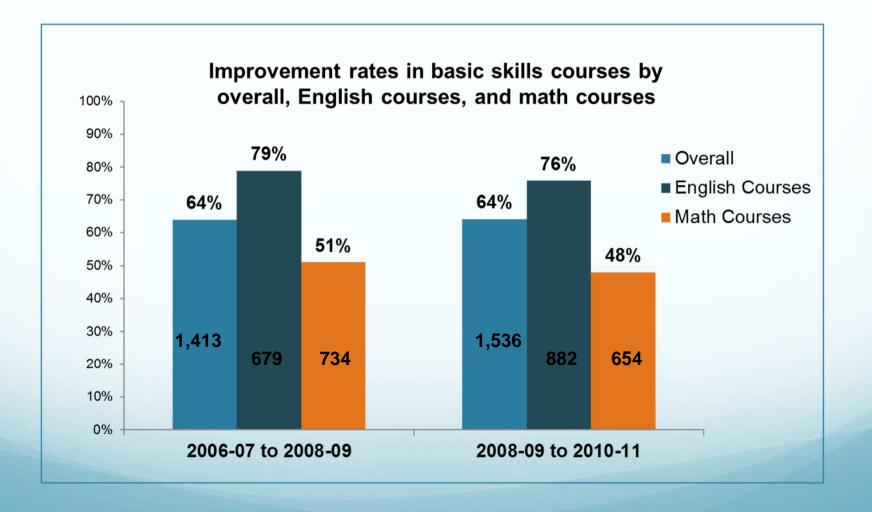


Las Positas College Pre-Collegiate Improvement: Improvement Rates for Basic Skills

Improvement Rates for Basic Skills Courses: Percentage of students successfully completing a basic skills course 2 or more levels below college level, who successfully complete a higher-level course in the same discipline (English or Math) within 3 academic years.

	2006-07 to	2007-08 to	2008-09 to
	2008-09	2009-10	2010-11
Annual Improvement Rate for Basic Skills Courses	64%	65%	64%

Las Positas College Improvement Rates in Basic Skills Courses



ARCC

Questions & Discussion