

FALL 2019 FACT SHEET FINAL

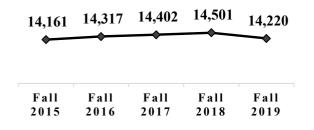
Chabot College

WWW.CHABOTCOLLEGE.EDU

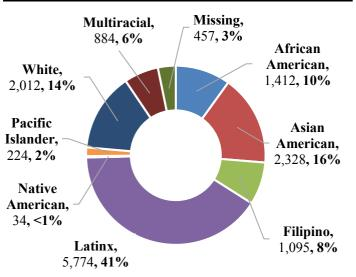
Student Enrollment

Unduplicated Headcount	14,220
Full-Time Equivalent (FTES)	4,318*
*From CCCCO Data Mart	

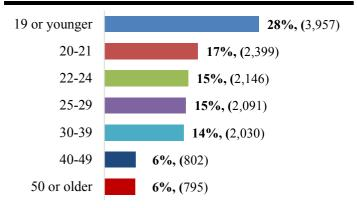
Five-Year Trend (Headcount)



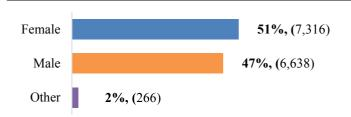
Race-Ethnicity



Age



Gender



Citizenship

U.S. Citizen	12,262	<u>86%</u>
Permanent Resident	1,285	9%
Student Visa	76	1%
Other/Unknown	597	4%

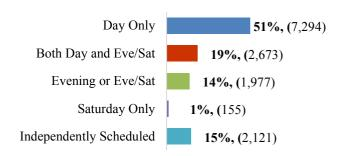
Attendance Status

Full Time 12 or more units	30%, (4,243)
Part Time 6 to 11.5 units	40%, (5,676)
Part Time 0.5 to 5.5 units	28%, (4,000)
Non-credit units only	2%, (301)

Educational Goal

Transfer or Degree	8,743	62%
Occupational certificate or job training	2,313	16%
Personal development	1,025	7%
Undecided	1,639	12%
Other/Unknown	500	<u>4%</u>

Enrollment Pattern



Annual Enrollment (2018-2019)

Unduplicated Headcount (Sum18, Fall 18 & Spr 19) 20,931

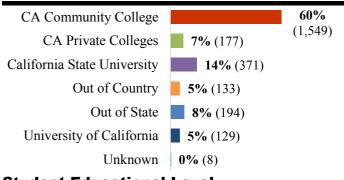


Chabot College | www.chabotcollege.edu

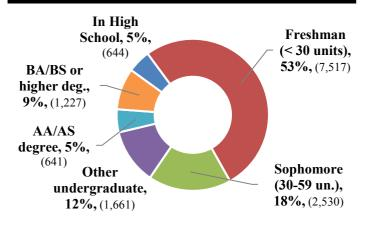
Enrollment Status

First time any college	2,506	18%
First time transfer	1,340	9%
Returning transfer	1,221	9%
Returning	13	<1%
Continuing	8,730	61%
In High School	410	3%

Transfer Students: Previous College







Residence (cities with 100+ students) Hayward* 4,731 33% 14% San Leandro* 2,054 Oakland 7% 1.009 991 7% Union City* 7% Castro Valley* 956 796 6% San Lorenzo* Fremont 626 4% 236 2% Newark 1% 213 Tracy 206 1% Livermore* Pleasanton* 166 1%

Dublin*	160	1%
Alameda	123	1%
San Diego	117	1%
San Jose	107	1%
Other cities	1.729	12%

Note: *Cities in the District include Castro Valley, Hayward, San Leandro, San Lorenzo, Union City, Dublin, Livermore, and Pleasanton.

Official Residence (tuition purposes)

California Resident	13,746	<u>97%</u>
Out-of-state	293	2%
Out-of-country	181	1%

Note: "California Resident" category includes students who are exempt by law from paying non-resident tuition fees.

High School Districts (of First Time College Students)

	■Castro Valley ■Hayward	■New Haven ■San Lorenzo	San Leandro Other
Chabot Region HS	7% (164) 21% (538)	9% (233) 13% (337)	10% (241) 0% 61%
LPC Region HS	2% (48)		(9) (1,522)
Other Alameda County HS	14% (345)		
Other Bay Area	5% (130)		
Other CA	6% (151)		
Other Countries	7% (168)		
Other States	2% (62)		