

SUMMER 2021 FACT SHEET FINAL

Chabot College

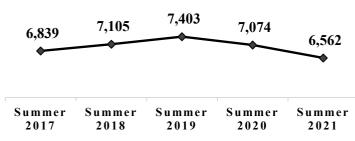
WWW.CHABOTCOLLEGE.EDU

Student Enrollment

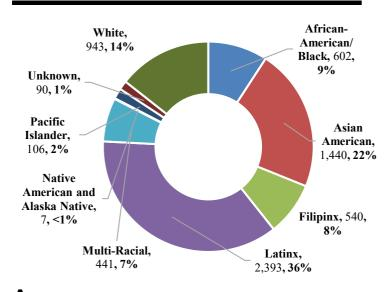
Unduplicated Headcount	6,562
Full-Time Equivalent (FTES)	1,489*

^{*}From the CLPCCD Argos Tool, as of 11/09/2021 (no exclusions)

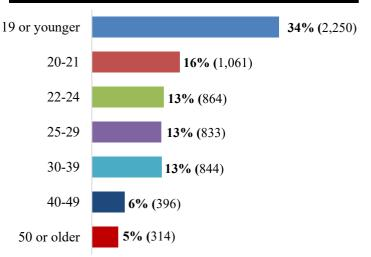
Five-Year Trend (Headcount)



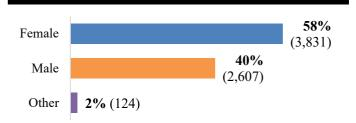
Race-Ethnicity



Age



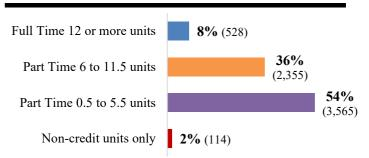
Gender



Citizenship

U.S. Citizen	5,802	88%
Permanent Resident	527	8%
Student Visa	16	<1%
Other	217	3%


Attendance Status



Educational Goal

Transfer (with/without AA/AS)	3,405	<u>52%</u>
AA/AS Degree only	474	<u>7%</u>
Occupational certificate or job training	789	<u>12%</u>
Personal development	547	8%
Undecided	712	11%
Other / Unknown	635	10%

Enrollment Pattern



Annual Enrollment (2020-2021)

Unduplicated Headcount (Sum20, Fall 20 & Spr 21) 19,590



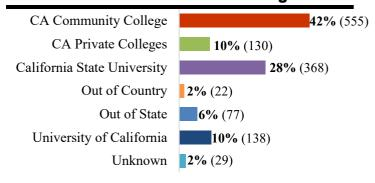
SUMMER 2021 FACT SHEET FINAL

Chabot College | www.chabotcollege.edu

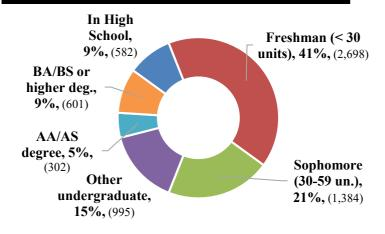
Enrollment Status

First time any college	644	10%
First time transfer	670	10%
Returning transfer	649	10%
Returning	2	<1%
Continuing	4,062	62%
In High School	535	8%

Transfer Students: Previous College



Student Educational Level



Residence (cities with 100+ students)

Hayward*	1,949	30%
San Leandro*	824	13%
Castro Valley*	522	8%
Union City*	455	7%
Oakland	384	6%
San Lorenzo*	322	5%
Fremont	306	5%
Dublin*	181	3%
Tracy	165	3%
Livermore*	154	2%
Pleasanton*	154	2%
Newark	101	2%
Other cities	1,045	16%

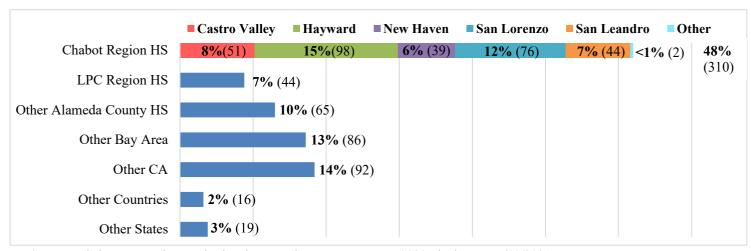
Note: *Cities in the District include Castro Valley, Hayward, San Leandro, San Lorenzo, Union City, Dublin, Livermore, and Pleasanton.

Official Residence (tuition purposes)

California Resident	6,435	98%
Out-of-state	95	1%
Out-of-country	32	<1%

Note: "California Resident" category includes students who are exempt by law from paying non-resident tuition fees.

High School Districts (of First Time College Students)



Source: Chabot-Las Positas Institutional Research Dataset, Summer 2021 Final Count 7/13/2021