

FALL 2021 FACT SHEET

Chabot College

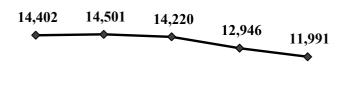
WWW.CHABOTCOLLEGE.EDU

Student Enrollment

Unduplicated Headcount	11,991
Full-Time Equivalent (FTES)	3,866*

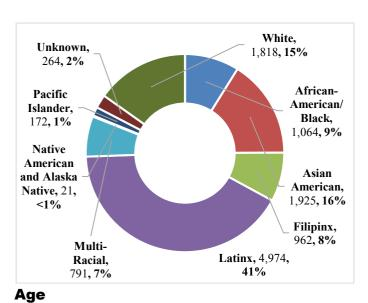
^{*}From the CLPCCD Argos Tool, as of 2/16/2022 (no exclusions)

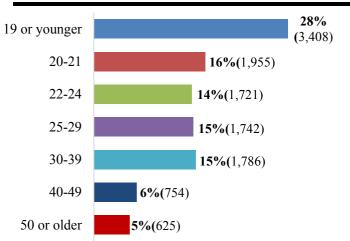
Five-Year Trend (Headcount)



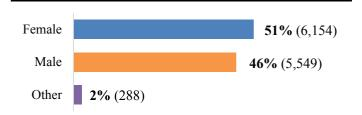
Fall 2017 Fall 2018 Fall 2019 Fall 2020 Fall 2021

Race-Ethnicity





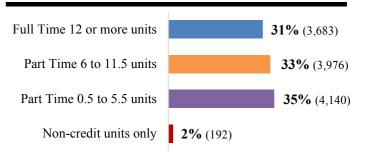
Gender



Citizenship

U.S. Citizen	10,520	88%
Permanent Resident	952	<u>8%</u>
Student Visa	56	<1%
Other	463	4%

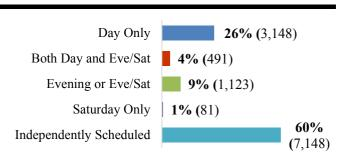
Attendance Status



Educational Goal

Transfer (with/without AA/AS)	6,308	53%
AA/AS Degree only	970	<u>8%</u>
Occupational certificate or job training	2,248	<u> 19%</u>
Personal development	741	<u>6%</u>
Undecided	1,366	11%
Other / Unknown	358	3%

Enrollment Pattern



Annual Enrollment (2020-2021)

Unduplicated Headcount (Sum 20, Fall 20, & Spr 21) 19,590



FALL 2021 FACT SHEET

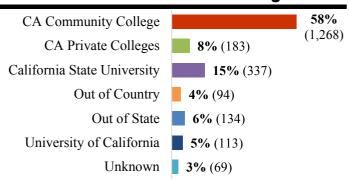
Chabot College

WWW.CHABOTCOLLEGE.EDU

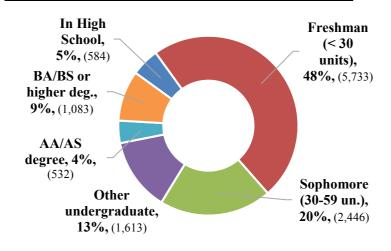
Enrollment Status

First time any college	2,239	19%	
First time transfer	1,001	8%	
Returning transfer	1,197	10%	
Returning	22	<1%	
Continuing	7,119	59%	
In High School	413	3%	

Transfer Students: Previous College



Student Educational Level



Residence (cities with 100+ students)

Hayward*	3,567	30%
San Leandro*	1,588	13%
Castro Valley*	815	7%
Oakland	790	7%
Union City*	744	6%
San Lorenzo*	600	5%
Fremont	489	4%
Livermore*	329	3%
Tracy	275	2%
Pleasanton*	223	2%
Dublin*	207	2%
Newark	168	1%
San Jose	106	1%
San Diego	105	1%
Alameda	102	1%
Other cities	1,883	17%

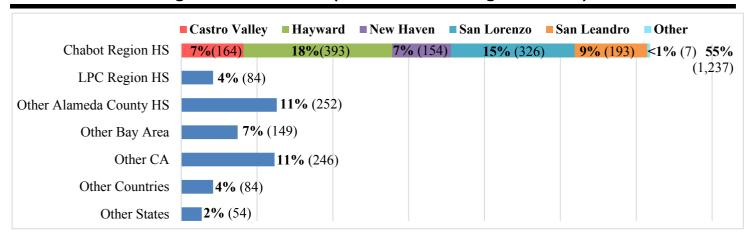
Note: *Cities in the District include Castro Valley, Hayward, San Leandro, San Lorenzo, Union City, Dublin, Livermore, and Pleasanton.

Official Residence (tuition purposes)

California Resident	11,623	97%
Out-of-state	239	2%
Out-of-country	129	1%

Note: "California Resident" category includes students who are exempt by law from paying non-resident tuition fees.

High School Districts (of First Time College Students)



Source: Chabot-Las Positas Institutional Research Dataset, Fall 2021 Final Count 02/16/2022