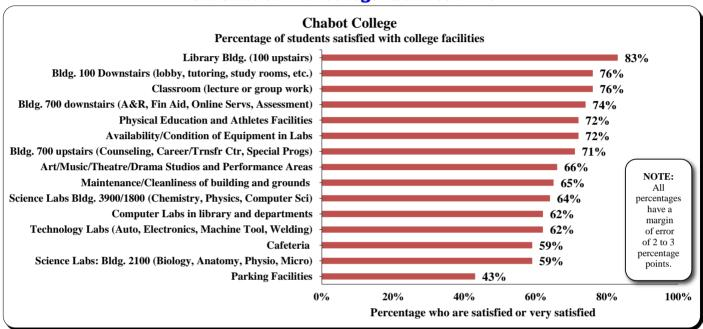
Chabot College Student Satisfaction Survey: Fall 2017 Highlights

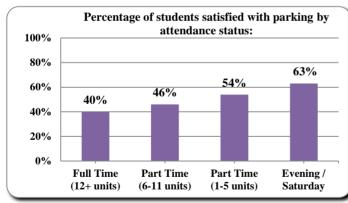
Overall Satisfaction with College Facilities

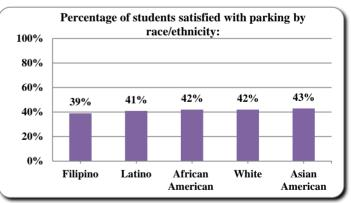
Many Chabot students are satisfied with the vast majority of college facilities. The Library Building received a satisfaction rate of 83%, the highest satisfaction rate among all of the facilities. However, there are a few facilities that have received a low satisfaction rate. Difficulty with finding parking seems to be the largest issue for students, with only 43% of the students being satisfied with it. This is even more troubling considering the fact that over three-fourths of the students drive to Chabot. Additionally, students are not very satisfied with the cafeteria and building 2100, with both facilities receiving a satisfaction rate of 59%. The Student Satisfaction Survey was conducted in October 2017 in a representative sample of 77 course sections. Surveys were completed by 1,702 students (59% full-time; 41% part-time). Responses were all anonymous.

Satisfaction with College Facilities in 2017



Which students are affected most by parking difficulties?





Methods of Transportation to Chabot

Percentage who used these methods of transportation by race/ethnicity and attendance status:										
How do you usually get to		Full-time	Part-time	Part-time		African	Asian			
Chabot?	All	(12+units)	(6-11 units)	(1-5 units)	Sat/ Eve	Americans	Americans	Filipinos	Latinos	White
• Walk	7%	5%	9%	5%	3%	9%	5%	8%	6%	5%
Bicycle	3%	3%	3%	3%	1%	3%	3%	4%	3%	2%
• Bus	19%	19%	17%	14%	6%	33%	13%	17%	18%	13%
• Bart	5%	5%	4%	8%	3%	11%	3%	3%	3%	5%
• Drive myself	76%	78%	74%	79%	93%	63%	81%	78%	74%	83%
Have a regular ride	13%	13%	15%	11%	5%	13%	12%	13%	16%	10%
Get different rides	11%	11%	11%	8%	4%	11%	7%	11%	13%	6%