

Chabot students in context Presentation outline

- College-going rates: CA, Alameda County, local
- Who comes to Chabot
 - Demographics and educational status
- Preparation for college work
- Courses they take
 - Majors
 - Course subjects
 - Occupational courses
- Involvement in extra-curricular activities at Chabot

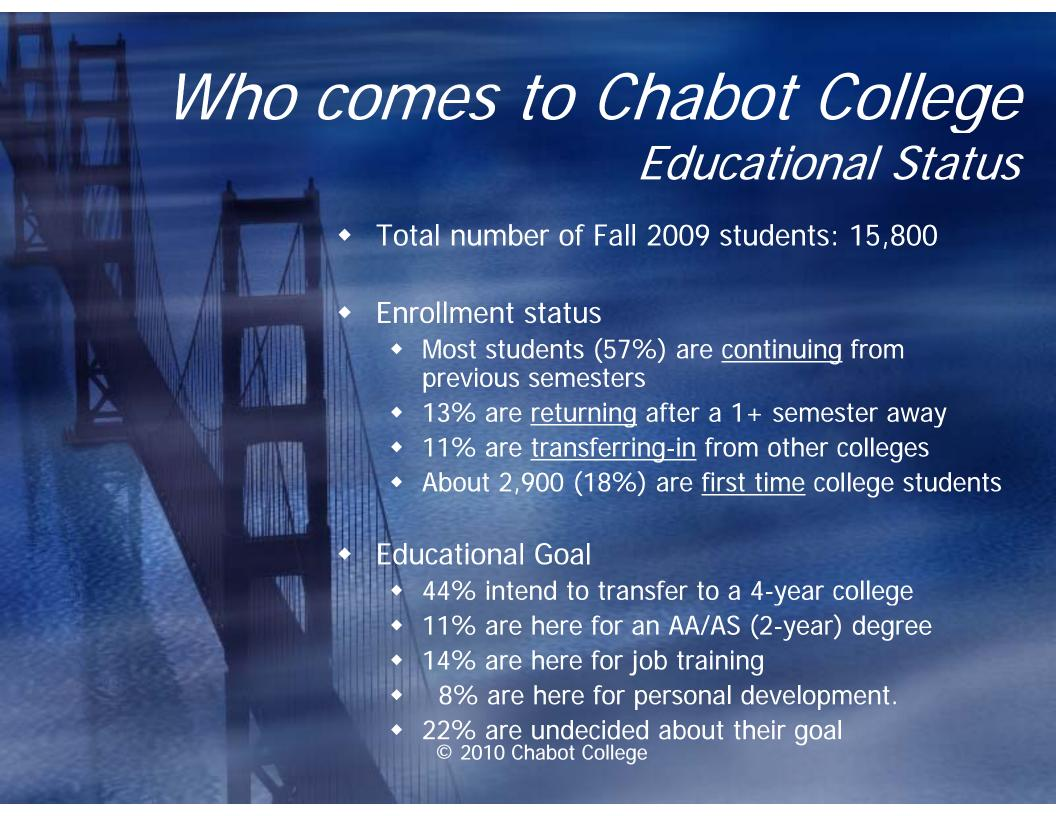
Chabot students in context Presentation format

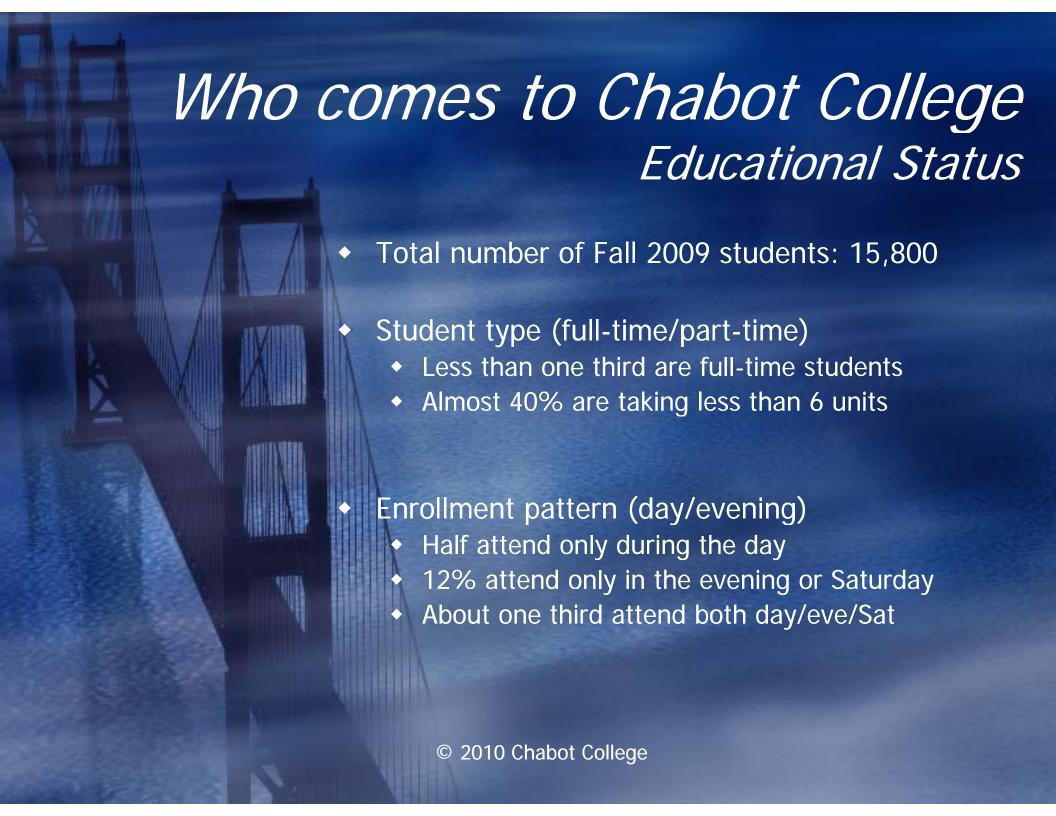
- How to use the following slides:
 - All slides are based on data pages, or handouts.
 - See data pages for more detailed statistics.
 - Data pages are in order of slides.
 - Slide title will be similar to corresponding data page(s).

College-going rates of HS grads Percent in college in Fall after HS graduation

2006-07 high school graduates

- California
 - Half do not attend college
 - 31% attend community colleges (CCC's)
 - ◆ 12% attend CSU, 8% attend UC
- Chabot-area high schools
 - One third not attending college
 - 28% attend Chabot; 12% in other CCC's
 - ◆ 19% attend CSU, 11% attend UC





Who comes to Chabot College Educational Status

Total number of Fall 2009 students: 15,800

Current educational level

- 10% have a Bachelor's Degree (BA)
- 5% have an Associate's Degree (AA)
- More than half are in their freshman year
- One quarter are other undergraduate

Previous college of transfer-in students (3,400)

- Over half are coming from other community colleges
- ◆ 23% attended UC, CSU, or other 4-year college



Total number of Fall 2009 students: 15,800

HS districts of first-time students (2,900)

- Half attended high school in Chabot area
- About 22% from other Bay Area high schools
- About 19% from other California high schools

Local residence of all students

- Only 65% live in cities close to Chabot
- Others come from other Bay Area cities (north, south, east)

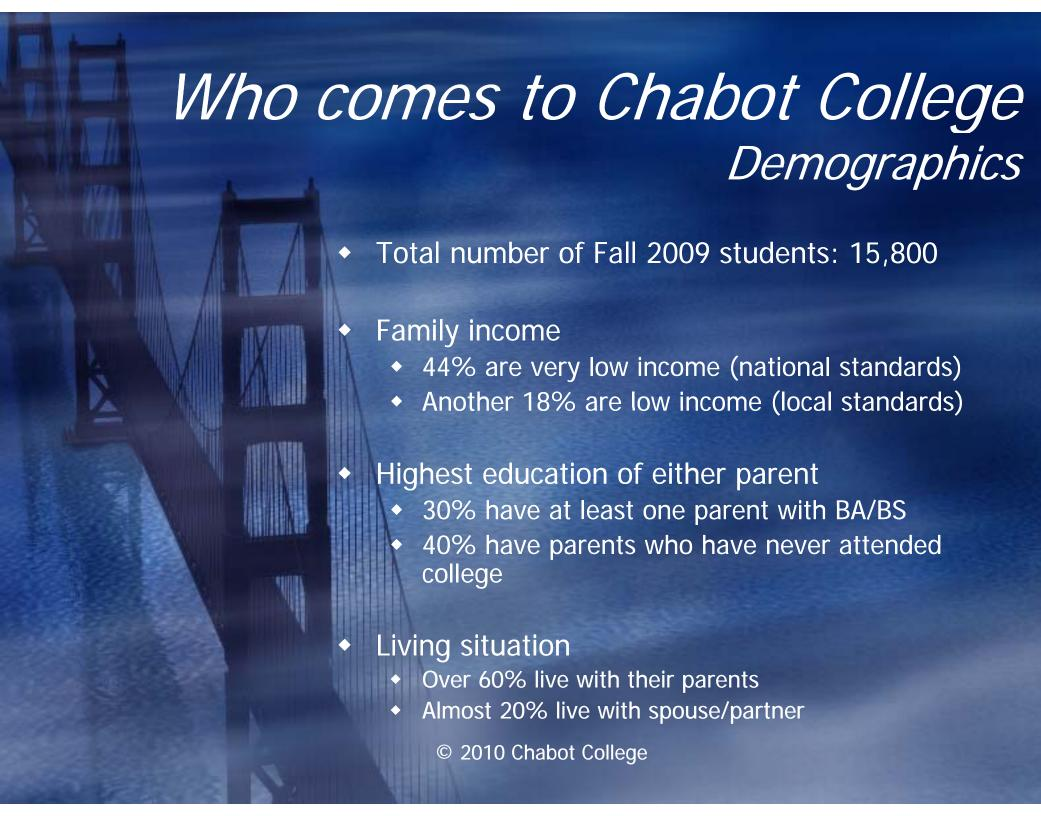
Paid work hours

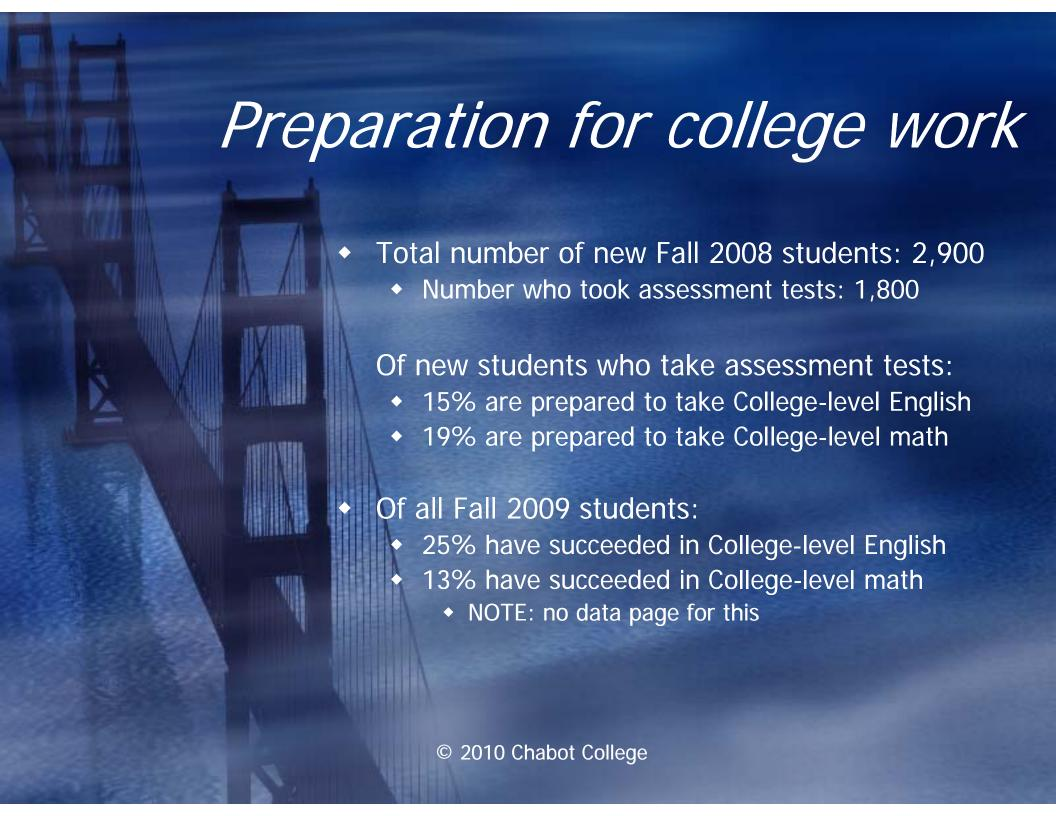
- Only 14% do not work
- About 25% work full-time
- All others work part-time

© 2010 Chabot College













illi lop stadetit etilolii	
◆Physical Education	(4,600+)
Mathematics	(3,700+)
◆English	(3,700+)
◆Business	(1,900+)
History	(1,700+)
Psychology-Counseling	(1,600+)
•Health	(1,500+)
Computer Application Systems	(1,100+)
Psychology	(1,000+)
Early Childhood Education	(900+)
Sociology	(900+)
Speech/Communication Studies	(+008)
Music, Literature & Theory	(700+)
English as a Second Language (ESL)	(600+)
	(600+)
•Anthropology	(500+)
◆Chemistry	(500+)
	 Physical Education Mathematics English Business History Psychology-Counseling Health Computer Application Systems Psychology Early Childhood Education Sociology Speech/Communication Studies Music, Literature & Theory English as a Second Language (ESL) Art Anthropology Chemistry



ational sources stausine tand				
	•	Business	(+008)	
	•	Accounting	(500+)	
	•	Early Childhood Development	(500+)	
	•	Office Technology	(400+)	
	•	Administration of Justice	(400+)	
K	•	Real Estate	(300+)	
ı	•	Sign Language	(300+)	
		Computer Application Systems	(200+)	
ĺ	1	Music, Applied and Performance	(200+)	
		Fire Technology	(200+)	
	IA	Computer Science	(200+)	
THE SECTION	+	Photography	(200+)	
To the second	•	Fitness Instructor; Physical Education	(200+)	
	•	Emergency Medical Technician	(200+)	
	•	Automotive Technology	(100+)	
	•	Medical Assisting 2010 Chabot College	(100+)	
	•	Welding; Welding Technology	(100+)	

Involvement in extra-curricular activities at Chabot

◆ Total number of <u>Fall 2009</u> students: 15,800

From Fall 2009 student survey:

- Volunteered in a community organization as part of a regular course
 - Often: 13% Sometimes: 22%
- Tutored or taught other students
 - Often: 9% Sometimes: 16%
- Participated in student clubs, ASCC, or Athletics
 - Often: 12% Sometimes: 10%

© 2010 Chabot College