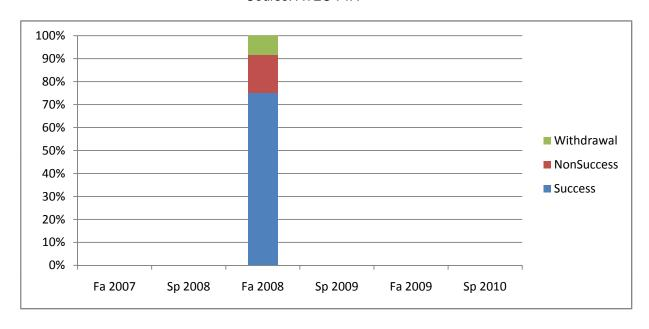
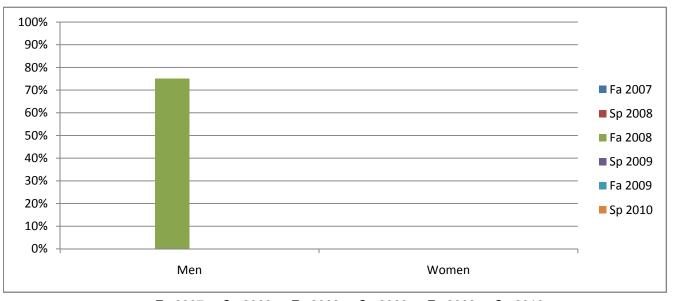
Chabot Success, Non-Success, and Withdrawal Rates By Semester Course: ATEC 71A



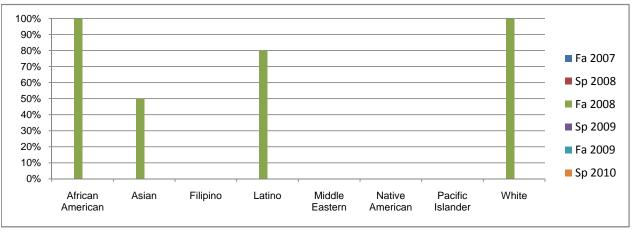
	Fa 2007	Sp 2008	Fa 2008	Sp 2009	Fa 2009	Sp 2010
Success	0%	0%	75%	0%	0%	0%
Non-Success	0%	0%	17%	0%	0%	0%
Withdrawal	0%	0%	8%	0%	0%	0%
Total Percent	0%	0%	100%	0%	0%	0%
Total Enrolled	0	0	12	0	0	0

Chabot Success Rates By Gender and Semester Course: ATEC 71A



	Fa 2007	Sp 2008	Fa 2008	Sp 2009	Fa 2009	Sp 2010
Men						
Success	0%	0%	75%	0%	0%	0%
Non-Success	0%	0%	17%	0%	0%	0%
Withdrawal	0%	0%	8%	0%	0%	0%
Total Percent	0%	0%	100%	0%	0%	0%
Total Enrolled	0	0	12	0	0	0
Women						
Success	0%	0%	0%	0%	0%	0%
Non-Success	0%	0%	0%	0%	0%	0%
Withdrawal	0%	0%	0%	0%	0%	0%
Total Percent	0%	0%	0%	0%	0%	0%
Total Enrolled	0	0	0	0	0	0

Chabot Success Rates By Ethnicity and Semester Course: ATEC 71A



		Fa 2007	Sp 2008	Fa 2008	Sp 2009	Fa 2009	Sp 2010
African A	merican	1 4 2007	Op 2000	1 4 2000	Op 2000	1 4 2000	Op 2010
	Success	0%	0%	100%	0%	0%	0%
	Non-Success	0%	0%	0%	0%	0%	0%
	Withdrawal	0%	0%	0%	0%	0%	0%
	Total Percent	0%	0%	100%	0%	0%	0%
	Total Enrolled	0	0	1	0	0	0
Asian							
	Success	0%	0%	50%	0%	0%	0%
	Non-Success	0%	0%	50%	0%	0%	0%
	Withdrawal	0%	0%	0%	0%	0%	0%
	Total Percent	0%	0%	100%	0%	0%	0%
	Total Enrolled	0	0	2	0	0	0
Filipino	. 514. 21.115.1154	·	•	_	•	•	•
•	Success	0%	0%	0%	0%	0%	0%
	Non-Success	0%	0%	0%	0%	0%	0%
	Withdrawal	0%	0%	0%	0%	0%	0%
	Total Percent	0%	0%	0%	0%	0%	0%
	Total Enrolled	0	0	0	0	0	0
Latino		•	-				-
	Success	0%	0%	80%	0%	0%	0%
	Non-Success	0%	0%	0%	0%	0%	0%
	Withdrawal	0%	0%	20%	0%	0%	0%
	Total Percent	0%	0%	100%	0%	0%	0%
	Total Enrolled	0	0	5	0	0	0
Middle Ea		•	•	•	•	•	•
	Success	0%	0%	0%	0%	0%	0%
	Non-Success	0%	0%	0%	0%	0%	0%
	Withdrawal	0%	0%	0%	0%	0%	0%
	Total Percent	0%	0%	0%	0%	0%	0%
	Total Enrolled	0	0	0	0	0	0
Native An		ŭ	ŭ	ŭ	· ·	· ·	ŭ
1141110711	Success	0%	0%	0%	0%	0%	0%
	Non-Success	0%	0%	0%	0%	0%	0%
	Withdrawal	0%	0%	0%	0%	0%	0%
	Total Percent	0%	0%	0%	0%	0%	0%
	Total Enrolled	0	0	0	0	0	0
Pacific Is		U	Ū	Ū	Ū	Ū	Ū
i aciiic is	Success	0%	0%	0%	0%	0%	0%
	Non-Success	0%	0%	0%	0%	0%	0%
	Withdrawal	0%	0%	0%	0%	0%	0%
	Total Percent	0%	0%	0%	0%	0%	0%
	Total Enrolled	0	0 %	0 %	0 %	0 %	0%
White	Total Efficied	U	U	Ū	U	U	U
AAIIIG	Success	0%	0%	100%	0%	0%	0%
		0%	0% 0%			0% 0%	0% 0%
	Non-Success Withdrawal	0% 0%	0% 0%	0% 0%	0% 0%	0% 0%	0% 0%
	Total Percent	0% 0%	0% 0%	100%	0% 0%	0% 0%	0% 0%
	Total Enrolled	0	0	2	0	0	0