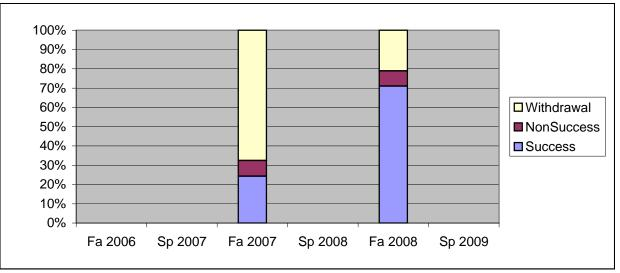
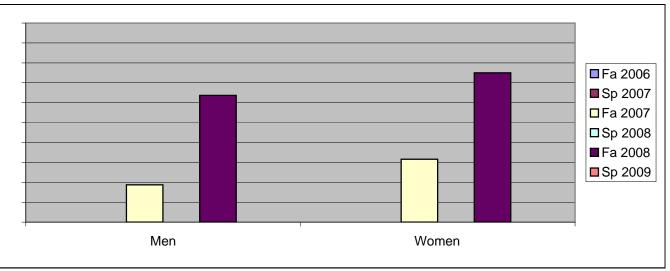
Chabot Success, Non-Success, and Withdrawal Rates By Semester Course: BUS 50G



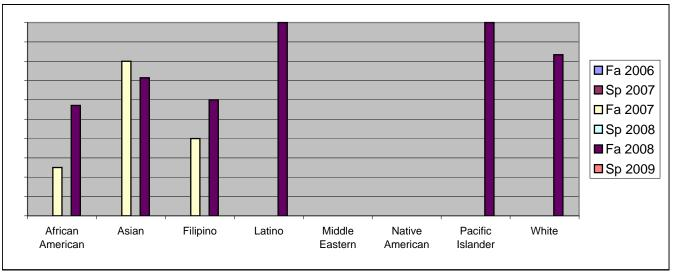
	Fa 2006	Sp 2007	Fa 2007	Sp 2008	Fa 2008	Sp 2009
Success	0%	0%	24%	0%	71%	0%
Non-Success	0%	0%	8%	0%	8%	0%
Withdrawal	0%	0%	68%	0%	21%	0%
Total Percent	0%	0%	100%	0%	100%	0%
Total Enrolled	0	0	37	0	38	0

Chabot Success Rates By Gender and Semester Course: BUS 50G



	Fa 2006	Sp 2007	Fa 2007	Sp 2008	Fa 2008	Sp 2009
Men		-		-		
Success	0%	0%	19%	0%	64%	0%
Non-Success	0%	0%	13%	0%	9%	0%
Withdrawal	0%	0%	69%	0%	27%	0%
Total Percent	0%	0%	100%	0%	100%	0%
Total Enrolled	0	0	16	0	11	0
Women						
Success	0%	0%	32%	0%	75%	0%
Non-Success	0%	0%	0%	0%	8%	0%
Withdrawal	0%	0%	68%	0%	17%	0%
Total Percent	0%	0%	100%	0%	100%	0%
Total Enrolled	0	0	19	0	24	0

Chabot Success Rates By Ethnicity and Semester Course: BUS 50G



		Fa 2006	Sp 2007	Fa 2007	Sp 2008	Fa 2008	Sp 2009
African American							
	Success	0%	0%	25%	0%	57%	0%
	Non-Success	0%	0%	0%	0%	29%	0%
	Withdrawal	0%	0%	75%	0%	14%	0%
	Total Percent	0%	0%	100%	0%	100%	0%
	Total Enrolled	0	0	8	0	7	0
Asian							
	Success	0%	0%	80%	0%	71%	0%
	Non-Success	0%	0%	0%	0%	0%	0%
	Withdrawal	0%	0%	20%	0%	29%	0%
	Total Percent	0%	0%	100%	0%	100%	0%
	Total Enrolled	0	0	5	0	7	0
Filipino							
	Success	0%	0%	40%	0%	60%	0%
	Non-Success	0%	0%	0%	0%	0%	0%
	Withdrawal	0%	0%	60%	0%	40%	0%
	Total Percent	0%	0%	100%	0%	100%	0%
	Total Enrolled	0	0	5	0	5	0
Latino							
	Success	0%	0%	0%	0%		
	Non-Success	0%	0%	25%	0%	0%	0%
	Withdrawal	0%	0%	75%	0%	0%	0%
	Total Percent	0%					
	Total Enrolled	0	0	4	0	4	0
Middle E	astern						
	Success	0%					
	Non-Success	0%					
	Withdrawal	0%					
	Total Percent	0%					
	Total Enrolled	0	0	0	0	0	0
Native A							
	Success	0%					
	Non-Success	0%					
	Withdrawal	0%	0%	0%	0%	100%	0%

	Total Percent	0%	0%	0%	0%	100%	0%
	Total Enrolled	0	0	0	0	1	0
Pacific Is	slander						
	Success	0%	0%	0%	0%	100%	0%
	Non-Success	0%	0%	0%	0%	0%	0%
	Withdrawal	0%	0%	0%	0%	0%	0%
	Total Percent	0%	0%	0%	0%	100%	0%
	Total Enrolled	0	0	0	0	3	0
White							
	Success	0%	0%	0%	0%	83%	0%
	Non-Success	0%	0%	11%	0%	17%	0%
	Withdrawal	0%	0%	89%	0%	0%	0%
	Total Percent	0%	0%	100%	0%	100%	0%
	Total Enrolled	0	0	9	0	6	0