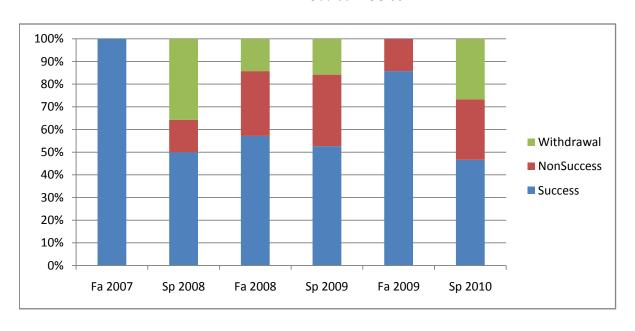
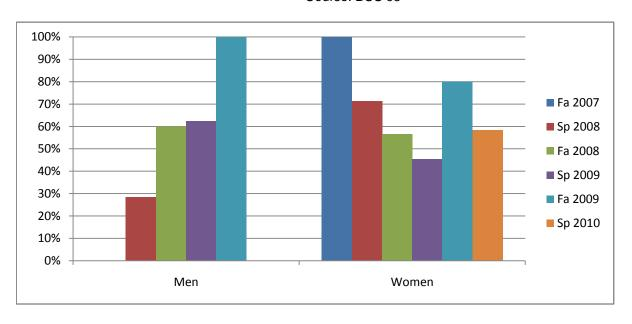
Chabot Success, Non-Success, and Withdrawal Rates By Semester Course: BUS 95



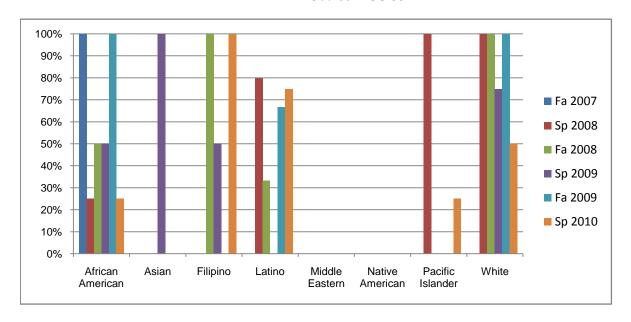
	Fa 2007	Sp 2008	Fa 2008	Sp 2009	Fa 2009	Sp 2010
Success	100%	50%	57%	53%	86%	47%
Non-Success	0%	14%	29%	32%	14%	27%
Withdrawal	0%	36%	14%	16%	0%	27%
Total Percent	100%	100%	100%	100%	100%	100%
Total Enrolled	1	14	28	19	7	15

Chabot Success Rates By Gender and Semester Course: BUS 95



	Fa 2007	Sp 2008	Fa 2008	Sp 2009	Fa 2009	Sp 2010
Men		•		•		·
Success	0%	29%	60%	63%	100%	0%
Non-Success	0%	29%	40%	25%	0%	100%
Withdrawal	0%	43%	0%	13%	0%	0%
Total Percent	0%	100%	100%	100%	100%	100%
Total Enrolled	0	7	5	8	2	3
Women						
Success	100%	71%	57%	45%	80%	58%
Non-Success	0%	0%	26%	36%	20%	8%
Withdrawal	0%	29%	17%	18%	0%	33%
Total Percent	100%	100%	100%	100%	100%	100%
Total Enrolled	1	7	23	11	5	12

Chabot Success Rates By Ethnicity and Semester Course: BUS 95



		Fa 2007	Sp 2008	Fa 2008	Sp 2009	Fa 2009	Sp 2010
African A	American		•				
	Success	100%	25%	50%	50%	100%	25%
	Non-Success	0%	50%	39%	40%	0%	50%
	Withdrawal	0%	25%	11%	10%	0%	25%
	Total Percent	100%	100%	100%	100%	100%	100%
	Total Enrolled	1	4	18	10	2	4
Asian							
	Success	0%	0%	0%	100%	0%	0%
	Non-Success	0%	0%	0%	0%	0%	0%
	Withdrawal	0%	0%	0%	0%	0%	0%
	Total Percent	0%	0%	0%	100%	0%	0%
	Total Enrolled	0	0	0	1	0	0
Filipino							
	Success	0%	0%	100%	50%	0%	100%
	Non-Success	0%	0%	0%	0%	0%	0%
	Withdrawal	0%	100%	0%	50%	0%	0%
	Total Percent	0%	100%	100%	100%	0%	100%
	Total Enrolled	0	1	1	2	0	1
Latino							
	Success	0%	80%	33%	0%	67%	75%
	Non-Success	0%	0%	33%	0%	33%	0%
	Withdrawal	0%	20%	33%	0%	0%	25%
	Total Percent	0%	100%	100%	0%	100%	100%
	Total Enrolled	0	5	3	0	3	4
Middle E	astern						
	Success	0%	0%	0%	0%	0%	0%
	Non-Success	0%	0%	0%	0%	0%	0%
	Withdrawal	0%	0%	0%	0%	0%	0%

	Total Percent	0%	0%	0%	0%	0%	0%
	Total Enrolled	0	0	0	0	0	0
Native A	merican						
	Success	0%	0%	0%	0%	0%	0%
	Non-Success	0%	0%	0%	0%	0%	0%
	Withdrawal	0%	0%	0%	0%	0%	0%
	Total Percent	0%	0%	0%	0%	0%	0%
	Total Enrolled	0	0	0	0	0	0
Pacific Is	slander						
	Success	0%	100%	0%	0%	0%	25%
	Non-Success	0%	0%	0%	0%	0%	25%
	Withdrawal	0%	0%	0%	0%	0%	50%
	Total Percent	0%	100%	0%	0%	0%	100%
	Total Enrolled	0	1	0	0	0	4
White							
	Success	0%	100%	100%	75%	100%	50%
	Non-Success	0%	0%	0%	0%	0%	50%
	Withdrawal	0%	0%	0%	25%	0%	0%
	Total Percent	0%	100%	100%	100%	100%	100%
	Total Enrolled	0	1	4	4	2	2