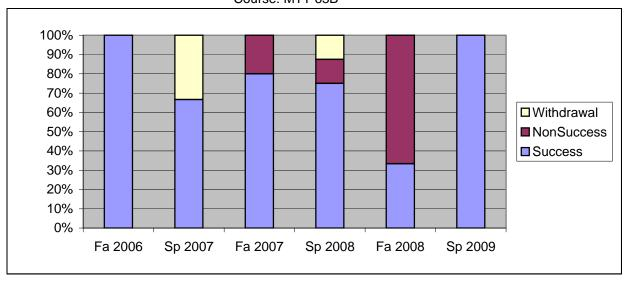
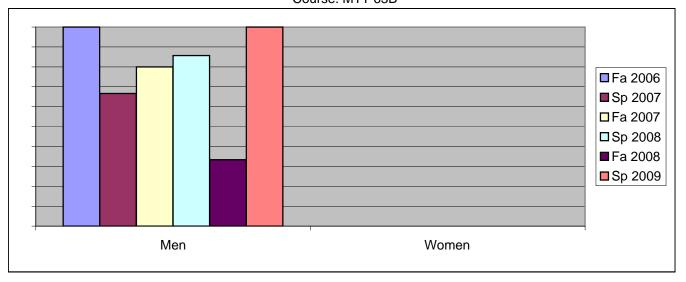
Chabot Success, Non-Success, and Withdrawal Rates By Semester Course: MTT 63B



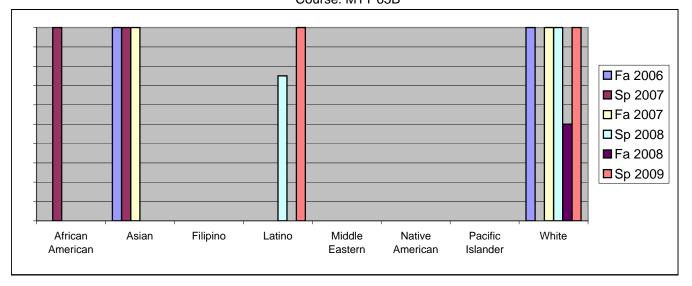
	Fa 2006	Sp 2007	Fa 2007	Sp 2008	Fa 2008	Sp 2009
Success	100%	67%	80%	75%	33%	100%
Non-Success	0%	0%	20%	13%	67%	0%
Withdrawal	0%	33%	0%	13%	0%	0%
Total Percent	100%	100%	100%	100%	100%	100%
Total Enrolled	3	3	5	8	3	5

Chabot Success Rates By Gender and Semester Course: MTT 63B



	Fa 2006	Sp 2007	Fa 2007	Sp 2008	Fa 2008	Sp 2009
Men				-		
Success	100%	67%	80%	86%	33%	100%
Non-Success	0%	0%	20%	14%	67%	0%
Withdrawal	0%	33%	0%	0%	0%	0%
Total Percent	100%	100%	100%	100%	100%	100%
Total Enrolled	2	3	5	7	3	5
Women						
Success	0%	0%	0%	0%	0%	0%
Non-Success	0%	0%	0%	0%	0%	0%
Withdrawal	0%	0%	0%	0%	0%	0%
Total Percent	0%	0%	0%	0%	0%	0%
Total Enrolled	0	0	0	0	0	0

Chabot Success Rates By Ethnicity and Semester Course: MTT 63B



		Fa 2006	Sp 2007	Fa 2007	Sp 2008	Fa 2008	Sp 2009
African A	merican						
	Success	0%	100%		0%		
	Non-Success	0%	0%		0%		
	Withdrawal	0%	0%	0%	0%		
	Total Percent	0%	100%		0%		0%
	Total Enrolled	0	1	0	0	0	0
Asian							
	Success	100%	100%		0%		
	Non-Success	0%	0%		0%		
	Withdrawal	0%	0%	0%	0%		
	Total Percent	100%	100%		0%	0%	0%
	Total Enrolled	1	1	3	0	0	0
Filipino							
	Success	0%	0%		0%		
	Non-Success	0%	0%		0%		0%
	Withdrawal	0%	0%	0%	0%	0%	0%
	Total Percent	0%	0%	0%	0%	0%	0%
	Total Enrolled	0	0	0	0	0	0
Latino							
	Success	0%	0%	0%	75%	0%	100%
	Non-Success	0%	0%	0%	25%	100%	0%
	Withdrawal	0%	0%	0%	0%	0%	0%
	Total Percent	0%	0%	0%	100%	100%	100%
	Total Enrolled	0	0	0	4	1	2
Middle E	astern						
	Success	0%	0%	0%	0%	0%	0%
	Non-Success	0%	0%	0%	0%	0%	0%
	Withdrawal	0%	0%	0%	0%	0%	0%
	Total Percent	0%	0%	0%	0%	0%	0%
	Total Enrolled	0	0	0	0	0	0
Native Ar	merican						
	Success	0%	0%	0%	0%	0%	0%
	Non-Success	0%	0%	0%	0%	0%	0%
	Withdrawal	0%	0%	0%	0%	0%	0%

	Total Percent	0%	0%	0%	0%	0%	0%
	Total Enrolled	0	0	0	0	0	0
Pacific Is	lander						
	Success	0%	0%	0%	0%	0%	0%
	Non-Success	0%	0%	0%	0%	0%	0%
	Withdrawal	0%	0%	0%	0%	0%	0%
	Total Percent	0%	0%	0%	0%	0%	0%
	Total Enrolled	0	0	0	0	0	0
White							
	Success	100%	0%	100%	100%	50%	100%
	Non-Success	0%	0%	0%	0%	50%	0%
	Withdrawal	0%	100%	0%	0%	0%	0%
	Total Percent	100%	100%	100%	100%	100%	100%
	Total Enrolled	1	1	1	2	2	2