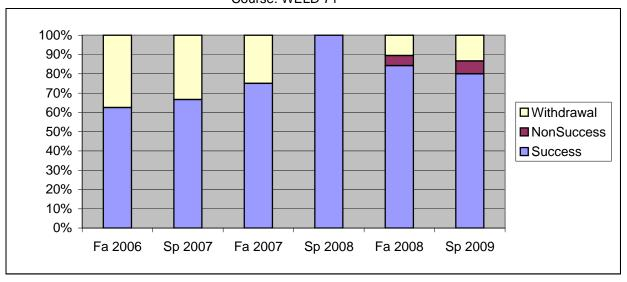
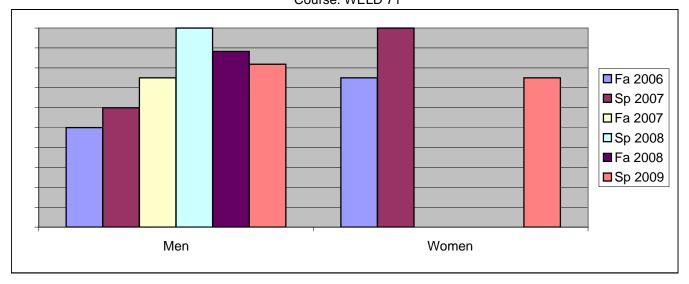
Chabot Success, Non-Success, and Withdrawal Rates By Semester Course: WELD 71



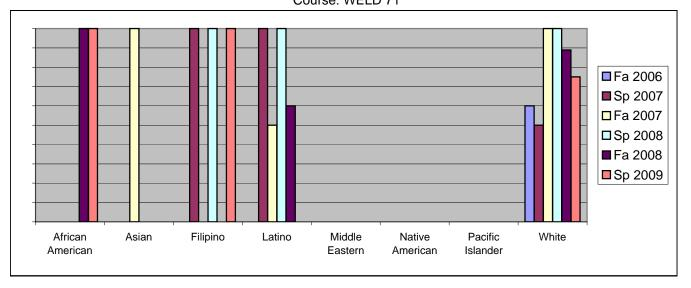
	Fa 2006	Sp 2007	Fa 2007	Sp 2008	Fa 2008	Sp 2009
Success	63%	67%	75%	100%	84%	80%
Non-Success	0%	0%	0%	0%	5%	7%
Withdrawal	38%	33%	25%	0%	11%	13%
Total Percent	100%	100%	100%	100%	100%	100%
Total Enrolled	8	6	8	10	19	15

Chabot Success Rates By Gender and Semester Course: WELD 71



	Fa 2006	Sp 2007	Fa 2007	Sp 2008	Fa 2008	Sp 2009
Men		•		·		•
Success	50%	60%	75%	100%	88%	82%
Non-Success	0%	0%	0%	0%	6%	9%
Withdrawal	50%	40%	25%	0%	6%	9%
Total Percent	100%	100%	100%	100%	100%	100%
Total Enrolled	4	5	8	9	17	11
Women						
Success	75%	100%	0%	0%	0%	75%
Non-Success	0%	0%	0%	0%	0%	0%
Withdrawal	25%	0%	0%	0%	100%	25%
Total Percent	100%	100%	0%	0%	100%	100%
Total Enrolled	4	1	0	0	1	4

Chabot Success Rates By Ethnicity and Semester Course: WELD 71



		Fa 2006	Sp 2007	Fa 2007	Sp 2008	Fa 2008	Sp 2009
African A	merican						
	Success	0%	0%	0%	0%	100%	100%
	Non-Success	0%	0%	0%	0%	0%	0%
	Withdrawal	0%	0%	0%	0%	0%	0%
	Total Percent	0%	0%	0%	0%	100%	100%
	Total Enrolled	0	0	0	0	1	1
Asian							
	Success	0%	0%	100%	0%	0%	0%
	Non-Success	0%	0%	0%	0%	0%	0%
	Withdrawal	0%	0%	0%	0%	0%	0%
	Total Percent	0%	0%	100%	0%	0%	0%
	Total Enrolled	0	0	1	0	0	0
Filipino							
	Success	0%	100%	0%	100%	0%	100%
	Non-Success	0%	0%	0%	0%	0%	0%
	Withdrawal	0%	0%	0%	0%	0%	0%
	Total Percent	0%	100%	0%	100%	0%	100%
	Total Enrolled	0	1	0	1	0	1
Latino							
	Success	0%	100%	50%	100%	60%	0%
	Non-Success	0%	0%	0%	0%	20%	0%
	Withdrawal	100%	0%	50%	0%	20%	0%
	Total Percent	100%	100%	100%	100%	100%	0%
	Total Enrolled	1	1	4	3	5	0
Middle E	astern						
	Success	0%	0%		0%		
	Non-Success	0%	0%		0%		
	Withdrawal	0%	0%	0%	0%	0%	0%
	Total Percent	0%	0%	0%	0%	0%	0%
	Total Enrolled	0	0	0	0	0	0
Native Ar							
	Success	0%	0%		0%		
	Non-Success	0%	0%		0%		
	Withdrawal	0%	0%	0%	0%	0%	0%

	Total Percent	0%	0%	0%	0%	0%	0%	
	Total Enrolled	0	0	0	0	0	0	
Pacific Is	slander							
	Success	0%	0%	0%	0%	0%	0%	
	Non-Success	0%	0%	0%	0%	0%	0%	
	Withdrawal	0%	0%	0%	0%	0%	0%	
	Total Percent	0%	0%	0%	0%	0%	0%	
	Total Enrolled	0	0	0	0	0	0	
White								
	Success	60%	50%	100%	100%	89%	75%	
	Non-Success	0%	0%	0%	0%	0%	0%	
	Withdrawal	40%	50%	0%	0%	11%	25%	
	Total Percent	100%	100%	100%	100%	100%	100%	
	Total Enrolled	5	4	1	5	9	8	