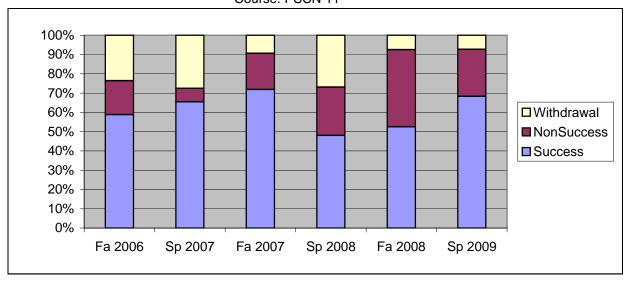
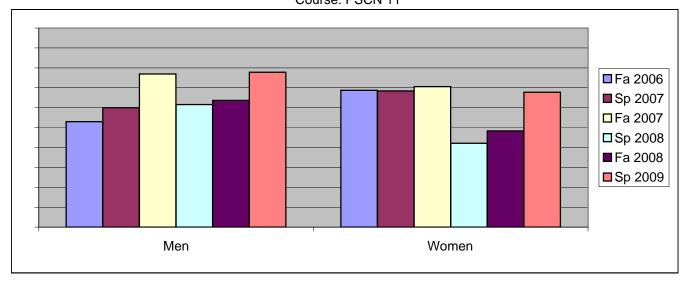
Chabot Success, Non-Success, and Withdrawal Rates By Semester Course: PSCN 11



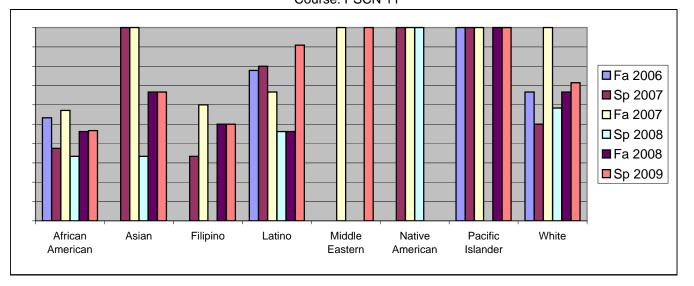
|                | Fa 2006 | Sp 2007 | Fa 2007 | Sp 2008 | Fa 2008 | Sp 2009 |
|----------------|---------|---------|---------|---------|---------|---------|
| Success        | 59%     | 66%     | 72%     | 48%     | 53%     | 68%     |
| Non-Success    | 18%     | 7%      | 19%     | 25%     | 40%     | 24%     |
| Withdrawal     | 24%     | 28%     | 9%      | 27%     | 8%      | 7%      |
| Total Percent  | 100%    | 100%    | 100%    | 100%    | 100%    | 100%    |
| Total Enrolled | 34      | 29      | 64      | 52      | 40      | 41      |

Chabot Success Rates By Gender and Semester Course: PSCN 11



|                | Fa 2006 | Sp 2007 | Fa 2007 | Sp 2008 | Fa 2008 | Sp 2009 |
|----------------|---------|---------|---------|---------|---------|---------|
| Men            |         | -       |         | -       |         | -       |
| Success        | 53%     | 60%     | 77%     | 62%     | 64%     | 78%     |
| Non-Success    | 29%     | 0%      | 8%      | 15%     | 27%     | 11%     |
| Withdrawal     | 18%     | 40%     | 15%     | 23%     | 9%      | 11%     |
| Total Percent  | 100%    | 100%    | 100%    | 100%    | 100%    | 100%    |
| Total Enrolled | 17      | 10      | 13      | 13      | 11      | 9       |
| Women          |         |         |         |         |         |         |
| Success        | 69%     | 68%     | 71%     | 42%     | 48%     | 68%     |
| Non-Success    | 6%      | 11%     | 22%     | 29%     | 45%     | 26%     |
| Withdrawal     | 25%     | 21%     | 8%      | 29%     | 7%      | 6%      |
| Total Percent  | 100%    | 100%    | 100%    | 100%    | 100%    | 100%    |
| Total Enrolled | 16      | 19      | 51      | 38      | 29      | 31      |

Chabot Success Rates By Ethnicity and Semester Course: PSCN 11



|           |                | Fa 2006 | Sp 2007 | Fa 2007 | Sp 2008 | Fa 2008 | Sp 2009 |
|-----------|----------------|---------|---------|---------|---------|---------|---------|
| African A |                |         |         |         |         |         |         |
|           | Success        | 53%     | 38%     |         |         |         |         |
|           | Non-Success    | 27%     | 0%      |         | 28%     |         |         |
|           | Withdrawal     | 20%     | 63%     |         |         |         |         |
|           | Total Percent  | 100%    | 100%    |         |         |         |         |
|           | Total Enrolled | 15      | 8       | 21      | 18      | 13      | 15      |
| Asian     |                |         |         |         |         |         |         |
|           | Success        | 0%      | 100%    |         |         |         |         |
|           | Non-Success    | 0%      | 0%      |         |         |         |         |
|           | Withdrawal     | 0%      | 0%      |         |         |         |         |
|           | Total Percent  | 0%      |         |         | 100%    | 100%    | 100%    |
|           | Total Enrolled | 0       | 2       | 4       | 3       | 3       | 3       |
| Filipino  |                |         |         |         |         |         |         |
|           | Success        | 0%      | 33%     | 60%     | 0%      | 50%     | 50%     |
|           | Non-Success    | 100%    | 0%      | 0%      | 0%      | 50%     | 50%     |
|           | Withdrawal     | 0%      | 67%     | 40%     | 100%    | 0%      | 0%      |
|           | Total Percent  | 100%    | 100%    | 100%    | 100%    | 100%    | 100%    |
|           | Total Enrolled | 2       | 3       | 5       | 1       | 4       | 2       |
| Latino    |                |         |         |         |         |         |         |
|           | Success        | 78%     | 80%     | 67%     | 46%     | 46%     | 91%     |
|           | Non-Success    | 0%      | 20%     | 20%     | 38%     | 54%     | 9%      |
|           | Withdrawal     | 22%     | 0%      | 13%     | 15%     | 0%      | 0%      |
|           | Total Percent  | 100%    | 100%    | 100%    | 100%    | 100%    | 100%    |
|           | Total Enrolled | 9       | 10      | 15      | 13      | 13      | 11      |
| Middle Ea | astern         |         |         |         |         |         |         |
|           | Success        | 0%      | 0%      | 100%    | 0%      | 0%      | 100%    |
|           | Non-Success    | 0%      | 0%      | 0%      | 0%      | 0%      | 0%      |
|           | Withdrawal     | 0%      | 0%      | 0%      | 0%      | 0%      | 0%      |
|           | Total Percent  | 0%      | 0%      | 100%    | 0%      | 0%      | 100%    |
|           | Total Enrolled | 0       | 0       | 1       | 0       | 0       | 1       |
| Native Ar | merican        |         |         |         |         |         |         |
|           | Success        | 0%      | 100%    | 100%    | 100%    | 0%      | 0%      |
|           | Non-Success    | 0%      | 0%      | 0%      | 0%      | 0%      | 0%      |
|           | Withdrawal     | 0%      | 0%      | 0%      | 0%      | 0%      | 0%      |
|           |                |         |         |         |         |         |         |

|            | Total Percent  | 0%   | 100% | 100% | 100% | 0%   | 0%   |  |
|------------|----------------|------|------|------|------|------|------|--|
|            | Total Enrolled | 0    | 1    | 4    | 1    | 0    | 0    |  |
| Pacific Is | slander        |      |      |      |      |      |      |  |
|            | Success        | 100% | 100% | 100% | 0%   | 100% | 100% |  |
|            | Non-Success    | 0%   | 0%   | 0%   | 0%   | 0%   | 0%   |  |
|            | Withdrawal     | 0%   | 0%   | 0%   | 0%   | 0%   | 0%   |  |
|            | Total Percent  | 100% | 100% | 100% | 0%   | 100% | 100% |  |
|            | Total Enrolled | 1    | 1    | 2    | 0    | 1    | 1    |  |
| White      |                |      |      |      |      |      |      |  |
|            | Success        | 67%  | 50%  | 100% | 58%  | 67%  | 71%  |  |
|            | Non-Success    | 0%   | 0%   | 0%   | 17%  | 33%  | 14%  |  |
|            | Withdrawal     | 33%  | 50%  | 0%   | 25%  | 0%   | 14%  |  |
|            |                |      |      |      |      |      |      |  |
|            | Total Percent  | 100% | 100% | 100% | 100% | 100% | 100% |  |