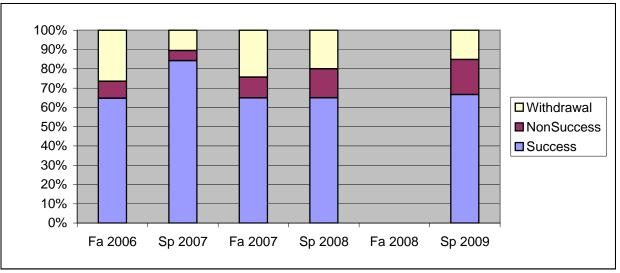
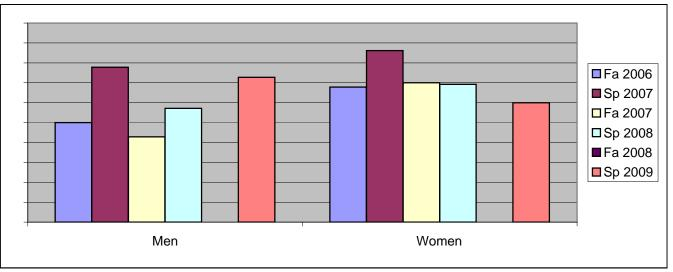
Chabot Success, Non-Success, and Withdrawal Rates By Semester Course: PSCN 12



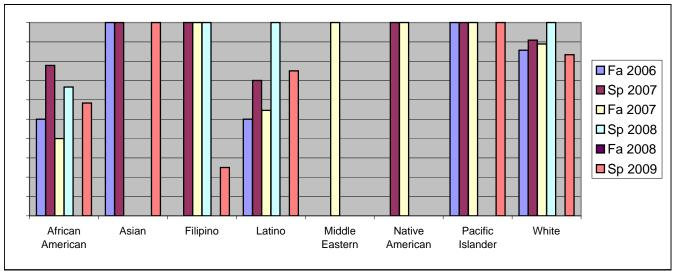
	Fa 2006	Sp 2007	Fa 2007	Sp 2008	Fa 2008	Sp 2009
Success	65%	84%	65%	65%	0%	67%
Non-Success	9%	5%	11%	15%	0%	18%
Withdrawal	26%	11%	24%	20%	0%	15%
Total Percent	100%	100%	100%	100%	0%	100%
Total Enrolled	34	38	37	20	0	33

Chabot Success Rates By Gender and Semester Course: PSCN 12



	Fa 2006	Sp 2007	Fa 2007	Sp 2008	Fa 2008	Sp 2009
Men						
Success	50%	78%	43%	57%	0%	73%
Non-Success	0%	22%	14%	14%	0%	9%
Withdrawal	50%	0%	43%	29%	0%	18%
Total Percent	100%	100%	100%	100%	0%	100%
Total Enrolled	6	9	7	7	0	11
Women						
Success	68%	86%	70%	69%	0%	60%
Non-Success	11%	0%	10%	15%	0%	25%
Withdrawal	21%	14%	20%	15%	0%	15%
Total Percent	100%	100%	100%	100%	0%	100%
Total Enrolled	28	29	30	13	0	20

Chabot Success Rates By Ethnicity and Semester Course: PSCN 12



		Fa 2006	Sp 2007	Fa 2007	Sp 2008	Fa 2008	Sp 2009	
African American								
	Success	50%				0%		
	Non-Success	14%	11%		33%	0%		
	Withdrawal	36%	11%			0%		
	Total Percent	100%						
	Total Enrolled	14	9	10	9	0	12	
Asian								
	Success	100%	100%			0%		
	Non-Success	0%	0%		0%	0%	0%	
	Withdrawal	0%	0%					
	Total Percent	100%			0%	0%	100%	
	Total Enrolled	1	3	0	0	0	1	
Filipino								
	Success	0%	100%	100%	100%	0%	25%	
	Non-Success	0%	0%	0%	0%	0%	50%	
	Withdrawal	0%	0%	0%	0%	0%	25%	
	Total Percent	0%	100%	100%	100%	0%	100%	
	Total Enrolled	0	1	1	1	0	4	
Latino								
	Success	50%	70%	55%	100%	0%	75%	
	Non-Success	13%	10%	9%	0%	0%	25%	
	Withdrawal	38%	20%	36%	0%	0%	0%	
	Total Percent	100%	100%	100%	100%	0%	100%	
	Total Enrolled	8	10	11	2	0	8	
Middle Eastern								
	Success	0%	0%	100%	0%	0%	0%	
	Non-Success	0%	0%	0%	0%	0%	0%	
	Withdrawal	0%	0%	0%	0%	0%	0%	
	Total Percent	0%	0%	100%	0%	0%	0%	
	Total Enrolled	0	0	1	0	0	0	
Native American								
	Success	0%	100%	100%	0%	0%	0%	
	Non-Success	0%	0%	0%	0%	0%	0%	
	Withdrawal	0%	0%	0%	100%	0%	0%	

	Total Percent	0%	100%	100%	100%	0%	0%
	Total Enrolled	0	2	1	1	0	0
Pacific Is	lander						
	Success	100%	100%	100%	0%	0%	100%
	Non-Success	0%	0%	0%	0%	0%	0%
	Withdrawal	0%	0%	0%	0%	0%	0%
	Total Percent	100%	100%	100%	0%	0%	100%
	Total Enrolled	1	1	1	0	0	1
White							
	Success	86%	91%	89%	100%	0%	83%
	Non-Success	0%	0%	0%	0%	0%	0%
	Withdrawal	14%	9%	11%	0%	0%	17%
	Total Percent	100%	100%	100%	100%	0%	100%
	Total Enrolled	7	11	9	3	0	6