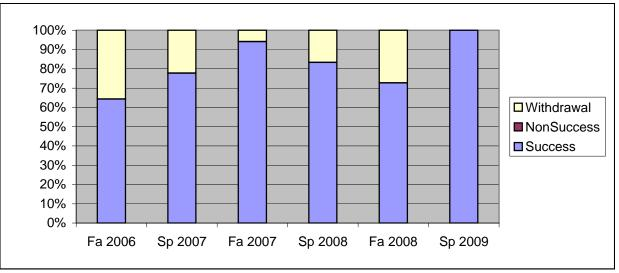
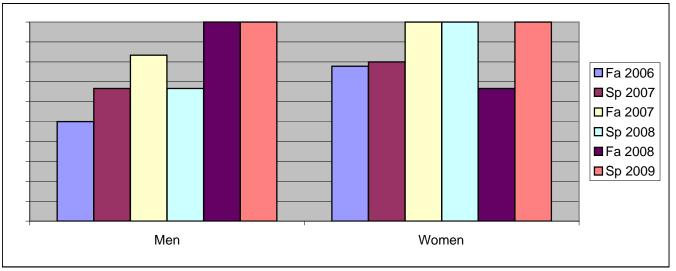
Chabot Success, Non-Success, and Withdrawal Rates By Semester Course: PSCN 901



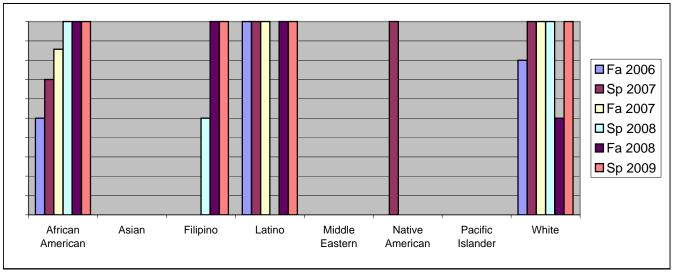
	Fa 2006	Sp 2007	Fa 2007	Sp 2008	Fa 2008	Sp 2009
Success	64%	78%	94%	83%	73%	100%
Non-Success	0%	0%	0%	0%	0%	0%
Withdrawal	36%	22%	6%	17%	27%	0%
Total Percent	100%	100%	100%	100%	100%	100%
Total Enrolled	14	18	17	12	11	9

Chabot Success Rates By Gender and Semester Course: PSCN 901



	Fa 2006	Sp 2007	Fa 2007	Sp 2008	Fa 2008	Sp 2009
Men						
Success	50%	67%	83%	67%	100%	100%
Non-Success	0%	0%	0%	0%	0%	0%
Withdrawal	50%	33%	17%	33%	0%	0%
Total Percent	100%	100%	100%	100%	100%	100%
Total Enrolled	4	3	6	3	2	4
Women						
Success	78%	80%	100%	100%	67%	100%
Non-Success	0%	0%	0%	0%	0%	0%
Withdrawal	22%	20%	0%	0%	33%	0%
Total Percent	100%	100%	100%	100%	100%	100%
Total Enrolled	9	15	11	8	9	5

Chabot Success Rates By Ethnicity and Semester Course: PSCN 901



		Fa 2006	Sp 2007	Fa 2007	Sp 2008	Fa 2008	Sp 2009
African A							
	Success	50%					
	Non-Success	0%	0%	0%		0%	
	Withdrawal	50%	30%	14%		0%	0%
	Total Percent	100%					
	Total Enrolled	6	10	7	5	4	2
Asian							
	Success	0%					
	Non-Success	0%		0%			
	Withdrawal	0%					
	Total Percent	0%				0%	0%
	Total Enrolled	0	0	0	0	0	0
Filipino							
	Success	0%				100%	
	Non-Success	0%	0%	0%	0%	0%	
	Withdrawal	0%	0%	0%	50%	0%	0%
	Total Percent	0%	0%	0%	100%	100%	100%
	Total Enrolled	0	0	0	2	1	1
Latino							
	Success	100%	100%	100%	0%	100%	100%
	Non-Success	0%	0%	0%	0%	0%	0%
	Withdrawal	0%	0%	0%	100%	0%	0%
	Total Percent	100%	100%	100%	100%	100%	100%
	Total Enrolled	1	1	4	1	2	2
Middle E	astern						
	Success	0%	0%	0%	0%	0%	0%
	Non-Success	0%	0%	0%	0%	0%	0%
	Withdrawal	0%	0%	0%	0%	0%	0%
	Total Percent	0%	0%	0%	0%	0%	0%
	Total Enrolled	0	0	0	0	0	0
Native A	nerican						
	Success	0%	100%	0%	0%	0%	0%
	Non-Success	0%	0%	0%	0%	0%	0%
	Withdrawal	0%	0%	0%	0%	0%	0%

	Total Percent	0%	100%	0%	0%	0%	0%
	Total Enrolled	0	1	0	0	0	0
Pacific Is	slander						
	Success	0%	0%	0%	0%	0%	0%
	Non-Success	0%	0%	0%	0%	0%	0%
	Withdrawal	0%	0%	0%	0%	100%	0%
	Total Percent	0%	0%	0%	0%	100%	0%
	Total Enrolled	0	0	•	0	4	•
	TOLAI ETITOILEU	U	U	0	U		0
White	Total Enfolied	U	U	U	U		U
White	Success	80%	100%	0 100%	100%	50%	0 100%
White				-	-	50% 0%	·
White	Success	80%	100%	100%	100%		100%
White	Success Non-Success	80% 0%	100% 0%	100% 0%	100% 0%	0%	100% 0%