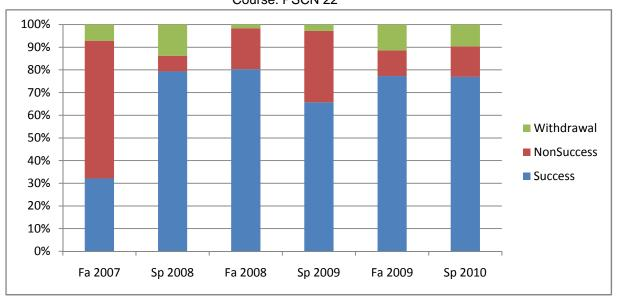
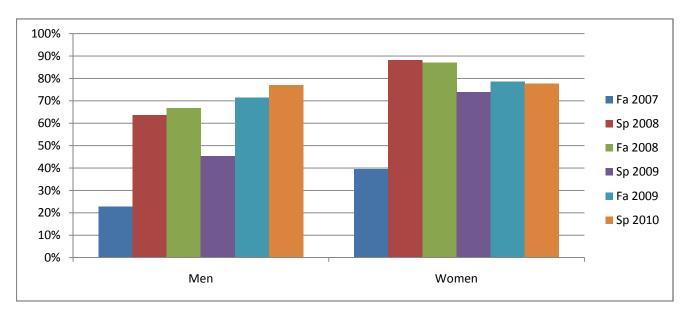
Chabot Success, Non-Success, and Withdrawal Rates By Semester Course: PSCN 22



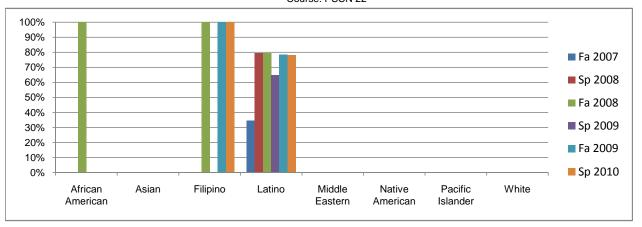
	Fa 2007	Sp 2008	Fa 2008	Sp 2009	Fa 2009	Sp 2010
Success	32%	79%	80%	66%	77%	77%
Non-Success	61%	7%	18%	31%	11%	13%
Withdrawal	7%	14%	2%	3%	11%	10%
Total Percent	100%	100%	100%	100%	100%	100%
Total Enrolled	56	29	61	35	44	52

Chabot Success Rates By Gender and Semester Course: PSCN 22



	Fa 2007	Sp 2008	Fa 2008	Sp 2009	Fa 2009	Sp 2010
Men						
Success	23%	64%	67%	45%	71%	77%
Non-Success	73%	18%	33%	45%	14%	8%
Withdrawal	5%	18%	0%	9%	14%	15%
Total Percent	100%	100%	100%	100%	100%	100%
Total Enrolled	22	11	21	11	14	13
Women						
Success	39%	88%	87%	74%	79%	78%
Non-Success	52%	0%	10%	26%	11%	14%
Withdrawal	9%	12%	3%	0%	11%	8%
Total Percent	100%	100%	100%	100%	100%	100%
Total Enrolled	33	17	39	23	28	36

Chabot Success Rates By Ethnicity and Semester Course: PSCN 22



African American Success 0% 0% 100% 0% 0% Non-Success 0% 0% 0% 0% 0% 0%	0%
	0%
Non-Success 0% 0% 0% 0% 0% 0%	070
	0%
Withdrawal 0% 0% 0% 0% 0%	100%
Total Percent 0% 0% 100% 0% 0%	100%
Total Enrolled 0 0 3 0 0	1
Asian	
Success 0% 0% 0% 0% 0%	0%
Non-Success 100% 0% 100% 0% 0%	0%
Withdrawal 0% 0% 0% 0% 0%	0%
Total Percent 100% 0% 100% 0% 0%	0%
Total Enrolled 1 0 1 0 0	0
Filipino	
Success 0% 0% 100% 0% 100%	100%
Non-Success 0% 0% 0% 0% 0%	0%
Withdrawal 100% 0% 0% 0% 0%	0%
Total Percent 100% 0% 100% 0% 100%	100%
Total Enrolled 1 0 1 0 1	1
Latino	
Success 35% 79% 79% 65% 79%	78%
Non-Success 60% 7% 19% 32% 12%	14%
Withdrawal 6% 14% 2% 3% 10%	8%
Total Percent 100% 100% 100% 100% 100%	100%
Total Enrolled 52 29 53 34 42	50
Middle Eastern	
Success 0% 0% 0% 0% 0% 0%	0%
Non-Success 0% 0% 0% 0% 0% 0%	0%
Withdrawal 0% 0% 0% 0% 0% 0%	0%
Total Percent 0% 0% 0% 0% 0%	0%
Total Enrolled 0 0 0 0 0	0
Native American	·
Success 0% 0% 0% 0% 0%	0%
Non-Success 100% 0% 0% 0% 0%	0%
Withdrawal 0% 0% 0% 0% 0% 0%	0%
Total Percent 100% 0% 0% 0% 0%	0%
Total Fercent 100% 0% 0% 0% 0%	0
Pacific Islander	U
Success 0% 0% 0% 0% 0%	0%
Non-Success 100% 0% 0% 0% 0% 0%	0%
Withdrawal 0% 0% 0% 0% 0% 0%	0%
	0%
Total Enrolled 1 0 0 0 0	0
White	00/
Success 0% 0% 0% 0% 0%	0%
Non-Success 0% 0% 0% 0% 0% 0%	0%
Withdrawal 0% 0% 0% 0% 100%	0%
Total Percent 0% 0% 0% 0% 100%	0%
Total Enrolled 0 0 0 0 1	0