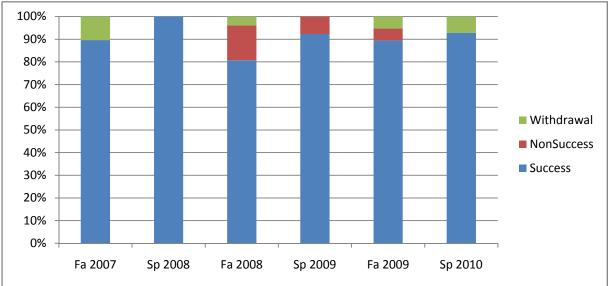
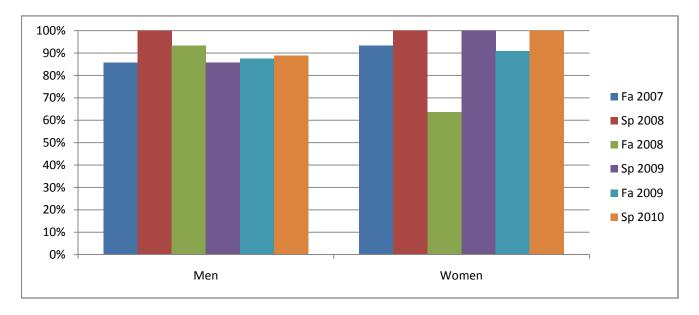
Chabot Success, Non-Success, and Withdrawal Rates By Semester Course: PSCN 28



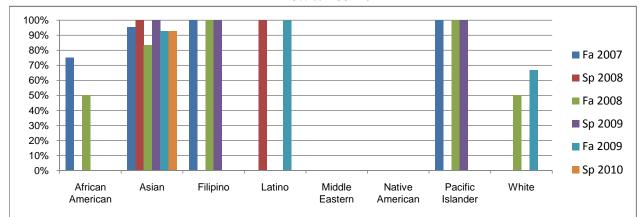
	Fa 2007	Sp 2008	Fa 2008	Sp 2009	Fa 2009	Sp 2010
Success	90%	100%	81%	92%	89%	93%
Non-Success	0%	0%	15%	8%	5%	0%
Withdrawal	10%	0%	4%	0%	5%	7%
Total Percent	100%	100%	100%	100%	100%	100%
Total Enrolled	29	16	26	13	19	14

Chabot Success Rates By Gender and Semester Course: PSCN 28



	Fa 2007	Sp 2008	Fa 2008	Sp 2009	Fa 2009	Sp 2010
Men						
Success	86%	100%	93%	86%	88%	89%
Non-Success	0%	0%	7%	14%	13%	0%
Withdrawal	14%	0%	0%	0%	0%	11%
Total Percent	100%	100%	100%	100%	100%	100%
Total Enrolled	14	9	15	7	8	9
Women						
Success	93%	100%	64%	100%	91%	100%
Non-Success	0%	0%	27%	0%	0%	0%
Withdrawal	7%	0%	9%	0%	9%	0%
Total Percent	100%	100%	100%	100%	100%	100%
Total Enrolled	15	7	11	6	11	5

Chabot Success Rates By Ethnicity and Semester Course: PSCN 28



		Fa 2007	Sp 2008	Fa 2008	Sp 2009	Fa 2009	Sp 2010
African An	nerican						
	Success	75%	0%	50%	0%	0%	0%
	Non-Success	0%	0%	50%	100%	0%	0%
	Withdrawal	25%	0%	0%	0%	0%	0%
	Total Percent	100%	0%	100%	100%	0%	0%
	Total Enrolled	4	0	2	1	0	0
Asian							
	Success	95%	100%	83%	100%	93%	93%
	Non-Success	0%	0%	11%	0%	7%	0%
	Withdrawal	5%	0%	6%	0%	0%	7%
	Total Percent	100%	100%	100%	100%	100%	100%
	Total Enrolled	22	14	18	10	14	14
Filipino							
	Success	100%	0%	100%	100%	0%	0%
	Non-Success	0%	0%	0%	0%	0%	0%
	Withdrawal	0%	0%	0%	0%	0%	0%
	Total Percent	100%	0%	100%	100%	0%	0%
	Total Enrolled	1	0	1	1	0	0
Latino							
	Success	0%	100%	0%	0%	100%	0%
	Non-Success	0%	0%	0%	0%	0%	0%
	Withdrawal	0%	0%	0%	0%	0%	0%
	Total Percent	0%	100%	0%	0%	100%	0%
	Total Enrolled	0	1	0	0	2	0
Middle Eas	stern						
	Success	0%	0%	0%	0%	0%	0%
	Non-Success	0%	0%	0%	0%	0%	0%
	Withdrawal	100%	0%	0%	0%	0%	0%
	Total Percent	100%	0%	0%	0%	0%	0%
	Total Enrolled	1	0	0	0	0	0
Native Am		-	-	-	-	-	-
	Success	0%	0%	0%	0%	0%	0%
	Non-Success	0%	0%	0%	0%	0%	0%
	Withdrawal	0%	0%	0%	0%	0%	0%
	Total Percent	0%	0%	0%	0%	0%	0%
	Total Enrolled	0	0	0	0	0	0
Pacific Isla		· ·	U U	Ū	U U	•	U U
	Success	100%	0%	100%	100%	0%	0%
	Non-Success	0%	0%	0%	0%	0%	0%
	Withdrawal	0%	0%	0%	0%	0%	0%
	Total Percent	100%	0%	100%	100%	0%	0%
	Total Enrolled	100 /8	0 /8	100 /8	100 /8	0 /8	0 /8
White	Total Enrolled	· ·	Ū	•	•	Ū	Ū
winte	Success	0%	0%	50%	0%	67%	0%
	Non-Success	0%	0%	50% 50%	0%	07%	0%
	Withdrawal	0%	0%	50% 0%	0%	33%	0%
	Total Percent					33% 100%	
	Total Enrolled	0% 0	0% 0	100% 2	0% 0	100% 3	0% 0
	i otal Enrolled	U	0	2	0	3	U