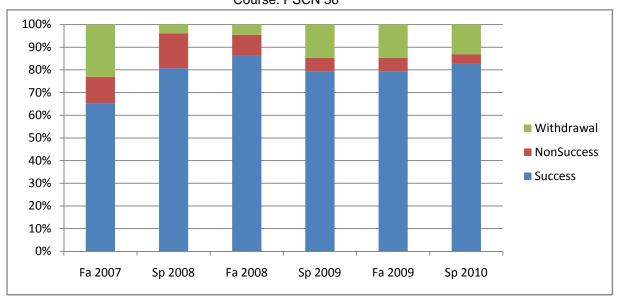
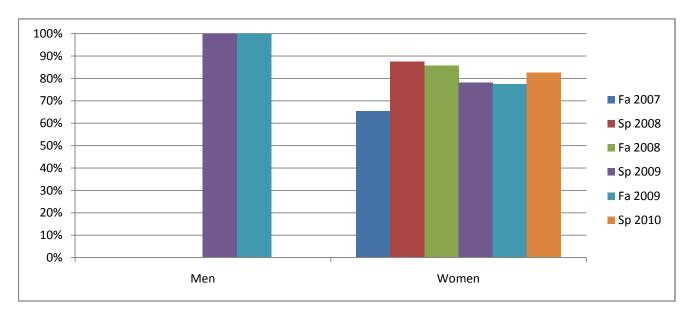
Chabot Success, Non-Success, and Withdrawal Rates By Semester Course: PSCN 36



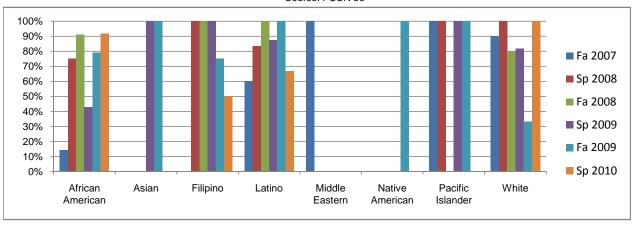
	Fa 2007	Sp 2008	Fa 2008	Sp 2009	Fa 2009	Sp 2010
Success	65%	81%	86%	79%	79%	83%
Non-Success	12%	15%	9%	6%	6%	4%
Withdrawal	23%	4%	5%	15%	15%	13%
Total Percent	100%	100%	100%	100%	100%	100%
Total Enrolled	26	26	22	34	34	23

Chabot Success Rates By Gender and Semester Course: PSCN 36



	Fa 2007	Sp 2008	Fa 2008	Sp 2009	Fa 2009	Sp 2010
Men						
Success	0%	0%	0%	100%	100%	0%
Non-Success	0%	100%	0%	0%	0%	0%
Withdrawal	0%	0%	0%	0%	0%	0%
Total Percent	0%	100%	0%	100%	100%	0%
Total Enrolled	0	1	0	1	1	0
Women						
Success	65%	88%	86%	78%	77%	83%
Non-Success	12%	8%	10%	6%	6%	4%
Withdrawal	23%	4%	5%	16%	16%	13%
Total Percent	100%	100%	100%	100%	100%	100%
Total Enrolled	26	24	21	32	31	23

Chabot Success Rates By Ethnicity and Semester Course: PSCN 36



		Fa 2007	Sp 2008	Fa 2008	Sp 2009	Fa 2009	Sp 2010
African An	nerican						
	Success	14%	75%	91%	43%	79%	92%
	Non-Success	29%	25%	0%	29%	5%	0%
	Withdrawal	57%	0%	9%	29%	16%	8%
	Total Percent	100%	100%	100%	100%	100%	100%
	Total Enrolled	7	12	11	7	19	12
Asian							
	Success	0%	0%	0%	100%	100%	0%
	Non-Success	0%	0%	0%	0%	0%	0%
	Withdrawal	0%	0%	0%	0%	0%	0%
	Total Percent	0%	0%	0%	100%	100%	0%
	Total Enrolled	0	0	0	1	1	0
Filipino							
	Success	0%	100%	100%	100%	75%	50%
	Non-Success	0%	0%	0%	0%	0%	0%
	Withdrawal	0%	0%	0%	0%	25%	50%
	Total Percent	0%	100%	100%	100%	100%	100%
	Total Enrolled	0	1	1	2	4	2
Latino							
	Success	60%	83%	100%	88%	100%	67%
	Non-Success	0%	0%	0%	0%	0%	17%
	Withdrawal	40%	17%	0%	13%	0%	17%
	Total Percent	100%	100%	100%	100%	100%	100%
	Total Enrolled	5	6	3	8	4	6
Middle Eas	stern						
	Success	100%	0%	0%	0%	0%	0%
	Non-Success	0%	0%	0%	0%	0%	0%
	Withdrawal	0%	0%	0%	0%	0%	0%
	Total Percent	100%	0%	0%	0%	0%	0%
	Total Enrolled	1	0	0	0	0	0
Native Am			-			-	
	Success	0%	0%	0%	0%	100%	0%
	Non-Success	0%	0%	0%	0%	0%	0%
	Withdrawal	0%	0%	0%	0%	0%	0%
	Total Percent	0%	0%	0%	0%	100%	0%
	Total Enrolled	0	0	0	0	1	0
Pacific Isla		ŭ	ŭ	Ū	ŭ	•	· ·
1 401110 1010	Success	100%	100%	0%	100%	100%	0%
	Non-Success	0%	0%	0%	0%	0%	0%
	Withdrawal	0%	0%	0%	0%	0%	0%
	Total Percent	100%	100%	0%	100%	100%	0%
	Total Fercent Total Enrolled	100%	100 %	0	100 %	100 /0	0
White	Total Efficied	•	•	Ū	•	•	Ū
AMILIE	Success	90%	100%	80%	82%	33%	100%
	Non-Success	10%	0%	20%	0%	33%	0%
	Withdrawal	0%	0%	20% 0%	18%	33%	0%
	Total Percent	100%	100%	100%	100%	100%	100%
	Total Enrolled	10	4	5	11	3	3