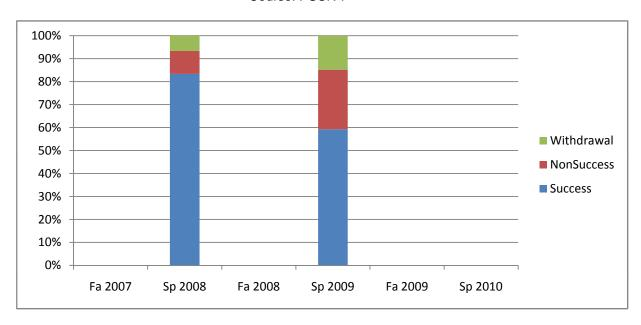
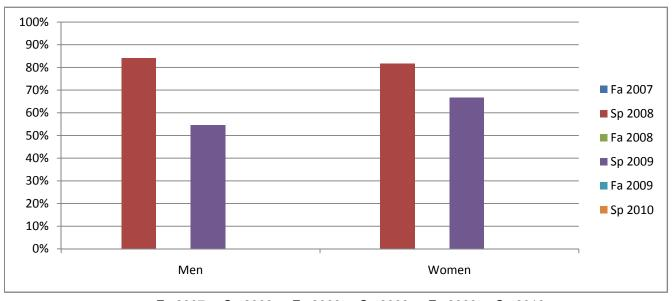
Chabot Success, Non-Success, and Withdrawal Rates By Semester Course: PSCN 7




	Fa 2007	Sp 2008	Fa 2008	Sp 2009	Fa 2009	Sp 2010
Success	0%	83%	0%	59%	0%	0%
Non-Success	0%	10%	0%	26%	0%	0%
Withdrawal	0%	7%	0%	15%	0%	0%
Total Percent	0%	100%	0%	100%	0%	0%
Total Enrolled	0	30	0	27	0	0

Chabot Success Rates By Gender and Semester Course: PSCN 7



	Fa 2007	Sp 2008	Fa 2008	Sp 2009	Fa 2009	Sp 2010
Men						
Success	0%	84%	0%	55%	0%	0%
Non-Success	0%	16%	0%	18%	0%	0%
Withdrawal	0%	0%	0%	27%	0%	0%
Total Percent	0%	100%	0%	100%	0%	0%
Total Enrolled	0	19	0	11	0	0
Women						
Success	0%	82%	0%	67%	0%	0%
Non-Success	0%	0%	0%	27%	0%	0%
Withdrawal	0%	18%	0%	7%	0%	0%
Total Percent	0%	100%	0%	100%	0%	0%
Total Enrolled	0	11	0	15	0	0

Chabot Success Rates By Ethnicity and Semester Course: PSCN 7



African A	morican	Fa 2007	Sp 2008	Fa 2008	Sp 2009	Fa 2009	Sp 2010
Allicali A	Success	0%	85%	0%	60%	0%	0%
	Non-Success	0%	7%	0%	24%	0%	0%
	Withdrawal	0%	7% 7%	0%	16%	0%	0%
	Total Percent	0%	100%	0%	100%	0%	0%
	Total Enrolled	0	27	0 %	25	0 %	0 %
Asian	Total Efficiled	U	21	U	23	U	U
ASIAII	Success	0%	0%	0%	0%	0%	0%
	Non-Success	0%	0%	0%	0%	0%	0%
	Withdrawal	0%	0%	0%	0%	0%	0%
	Total Percent						
		0%	0%	0%	0%	0%	0%
Cition in a	Total Enrolled	0	0	0	0	0	0
Filipino	0	00/	4000/	00/	00/	00/	00/
	Success	0%	100%	0%	0%	0%	0%
	Non-Success	0%	0%	0%	0%	0%	0%
	Withdrawal	0%	0%	0%	0%	0%	0%
	Total Percent	0%	100%	0%	0%	0%	0%
	Total Enrolled	0	1	0	0	0	0
Latino	_						
	Success	0%	0%	0%	0%	0%	0%
	Non-Success	0%	0%	0%	0%	0%	0%
	Withdrawal	0%	0%	0%	0%	0%	0%
	Total Percent	0%	0%	0%	0%	0%	0%
	Total Enrolled	0	0	0	0	0	0
Middle Ea							
	Success	0%	0%	0%	0%	0%	0%
	Non-Success	0%	0%	0%	0%	0%	0%
	Withdrawal	0%	0%	0%	0%	0%	0%
	Total Percent	0%	0%	0%	0%	0%	0%
	Total Enrolled	0	0	0	0	0	0
Native An	nerican						
	Success	0%	0%	0%	0%	0%	0%
	Non-Success	0%	0%	0%	0%	0%	0%
	Withdrawal	0%	0%	0%	0%	0%	0%
	Total Percent	0%	0%	0%	0%	0%	0%
	Total Enrolled	0	0	0	0	0	0
Pacific Isl	lander						
	Success	0%	0%	0%	0%	0%	0%
	Non-Success	0%	0%	0%	0%	0%	0%
	Withdrawal	0%	0%	0%	0%	0%	0%
	Total Percent	0%	0%	0%	0%	0%	0%
	Total Enrolled	0	0	0	0	0	0
White							
	Success	0%	0%	0%	0%	0%	0%
	Non-Success	0%	0%	0%	0%	0%	0%
	Withdrawal	0%	0%	0%	0%	0%	0%
	Total Percent	0%	0%	0%	0%	0%	0%
	Total Enrolled	0	0	0	0	0	0
	Total Ellionoa	v	U	U	U	U	v