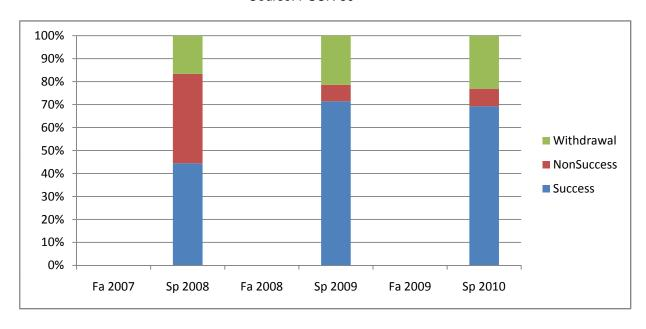
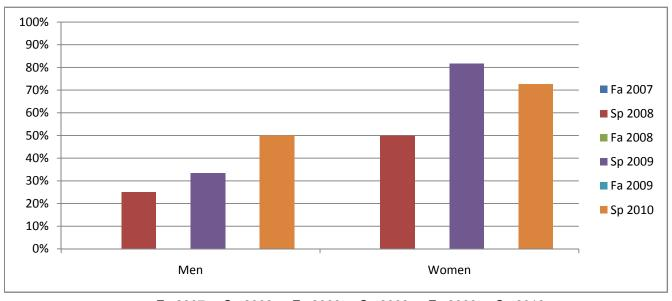
Chabot Success, Non-Success, and Withdrawal Rates By Semester Course: PSCN 80



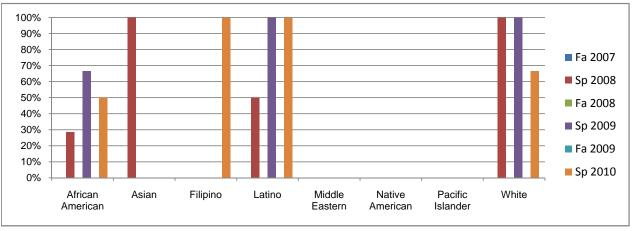
	Fa 2007	Sp 2008	Fa 2008	Sp 2009	Fa 2009	Sp 2010
Success	0%	44%	0%	71%	0%	69%
Non-Success	0%	39%	0%	7%	0%	8%
Withdrawal	0%	17%	0%	21%	0%	23%
Total Percent	0%	100%	0%	100%	0%	100%
Total Enrolled	0	18	0	14	0	13

Chabot Success Rates By Gender and Semester Course: PSCN 80



	Fa 2007	Sp 2008	Fa 2008	Sp 2009	Fa 2009	Sp 2010
Men						
Success	0%	25%	0%	33%	0%	50%
Non-Success	0%	75%	0%	33%	0%	0%
Withdrawal	0%	0%	0%	33%	0%	50%
Total Percent	0%	100%	0%	100%	0%	100%
Total Enrolled	0	4	0	3	0	2
Women						
Success	0%	50%	0%	82%	0%	73%
Non-Success	0%	29%	0%	0%	0%	9%
Withdrawal	0%	21%	0%	18%	0%	18%
Total Percent	0%	100%	0%	100%	0%	100%
Total Enrolled	0	14	0	11	0	11

Chabot Success Rates By Ethnicity and Semester Course: PSCN 80



		Fa 2007	Sp 2008	Fa 2008	Sp 2009	Fa 2009	Sp 2010
African Am	nerican						
	Success	0%	29%	0%	67%	0%	50%
	Non-Success	0%	57%	0%	0%	0%	17%
	Withdrawal	0%	14%	0%	33%	0%	33%
	Total Percent	0%	100%	0%	100%	0%	100%
	Total Enrolled	0	7	0	6	0	6
Asian							
	Success	0%	100%	0%	0%	0%	0%
	Non-Success	0%	0%	0%	0%	0%	0%
	Withdrawal	0%	0%	0%	0%	0%	0%
	Total Percent	0%	100%	0%	0%	0%	0%
	Total Enrolled	0	1	0	0	0	0
Filipino							
•	Success	0%	0%	0%	0%	0%	100%
	Non-Success	0%	0%	0%	0%	0%	0%
	Withdrawal	0%	0%	0%	100%	0%	0%
	Total Percent	0%	0%	0%	100%	0%	100%
	Total Enrolled	0	0	0	1	0	1
Latino		Ţ	•	•	•	•	•
	Success	0%	50%	0%	100%	0%	100%
	Non-Success	0%	17%	0%	0%	0%	0%
	Withdrawal	0%	33%	0%	0%	0%	0%
	Total Percent	0%	100%	0%	100%	0%	100%
	Total Enrolled	0	6	0	4	0	100 %
Middle Eas		U	U	U	-	U	•
Wildule Las	Success	0%	0%	0%	0%	0%	0%
	Non-Success	0%	0%	0%	0%	0%	0%
	Withdrawal	0%	0%	0%	0%	0%	0%
	Total Percent	0%	0%				
	Total Enrolled	0% 0	0%	0% 0	0% 0	0% 0	0% 0
Native Ame		U	U	U	U	U	U
native Ame		00/	00/	00/	00/	00/	00/
	Success	0%	0%	0%	0%	0%	0%
	Non-Success	0%	0%	0%	0%	0%	0%
	Withdrawal	0%	0%	0%	0%	0%	0%
	Total Percent	0%	0%	0%	0%	0%	0%
	Total Enrolled	0	0	0	0	0	0
Pacific Isla		201	00/	00/	00/	00/	00/
	Success	0%	0%	0%	0%	0%	0%
	Non-Success	0%	100%	0%	0%	0%	0%
	Withdrawal	0%	0%	0%	0%	0%	0%
	Total Percent	0%	100%	0%	0%	0%	0%
	Total Enrolled	0	2	0	0	0	0
White							
	Success	0%	100%	0%	100%	0%	67%
	Non-Success	0%	0%	0%	0%	0%	0%
	Withdrawal	0%	0%	0%	0%	0%	33%
	Total Percent	0%	100%	0%	100%	0%	100%
	Total Enrolled	0	2	0	2	0	3