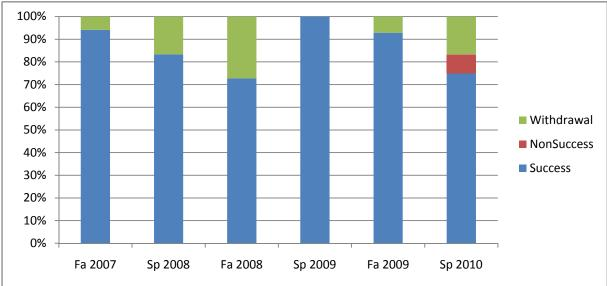
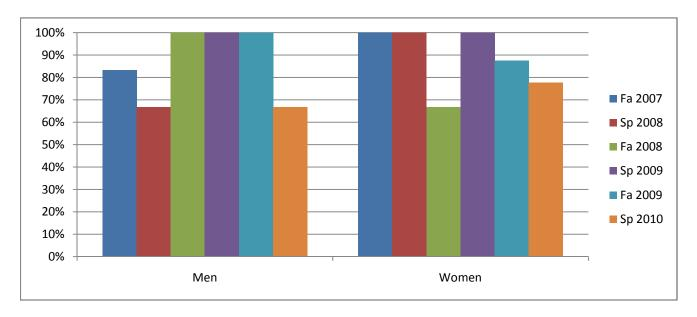
Chabot Success, Non-Success, and Withdrawal Rates By Semester Course: PSCN 901



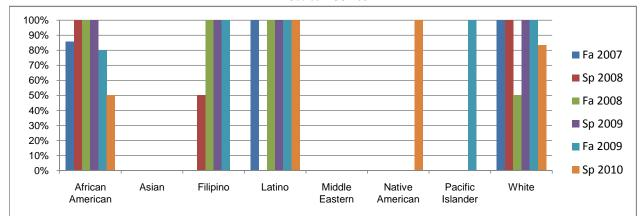
	Fa 2007	Sp 2008	Fa 2008	Sp 2009	Fa 2009	Sp 2010
Success	94%	83%	73%	100%	93%	75%
Non-Success	0%	0%	0%	0%	0%	8%
Withdrawal	6%	17%	27%	0%	7%	17%
Total Percent	100%	100%	100%	100%	100%	100%
Total Enrolled	17	12	11	9	14	12

Chabot Success Rates By Gender and Semester Course: PSCN 901



	Fa 2007	Sp 2008	Fa 2008	Sp 2009	Fa 2009	Sp 2010
Men		-		-		-
Success	83%	67%	100%	100%	100%	67%
Non-Success	0%	0%	0%	0%	0%	0%
Withdrawal	17%	33%	0%	0%	0%	33%
Total Percent	100%	100%	100%	100%	100%	100%
Total Enrolled	6	3	2	4	6	3
Women						
Success	100%	100%	67%	100%	88%	78%
Non-Success	0%	0%	0%	0%	0%	11%
Withdrawal	0%	0%	33%	0%	13%	11%
Total Percent	100%	100%	100%	100%	100%	100%
Total Enrolled	11	8	9	5	8	9

Chabot Success Rates By Ethnicity and Semester Course: PSCN 901



African American Success 96% 100% 100% 80% 25% Non-Success 0% 0% 0% 0% 25% Total Percent 100% 100% 100% 100% 100% Total Percent 100% 100% 100% 100% 100% Success 0% 0% 0% 0% 0% 0% Non-Success 0% 0% 0% 0% 0% 0% Total Percent 0% 0% 0% 0% 0% 0% Total Percent 0% 0% 0% 0% 0% 0% Withdrawal 0% 50% 100% 100% 100% 0% Total Percent 0% 0% 0% 0% 0% 0% Total Percent 0% 0% 0% 0% 0% 0% Total Percent 0% 0% 0% 0% 0% 0%			Fa 2007	Sp 2008	Fa 2008	Sp 2009	Fa 2009	Sp 2010
Non-Success 0% 0% 0% 0% 0% 25% Withdrawal 14% 0% 0% 0% 20% 25% Total Percent 100% 100% 100% 100% 100% Asian Success 0%	African A							
Withdrawal 14% 0% 0% 0% 20% 25% Total Percent 100% 100% 100% 100% 100% Asian								
Total Enrolled 100% 100% 100% 100% 100% 100% Asian Success 0% 0% 0% 0% 0% 0% Non-Success 0% 0% 0% 0% 0% 0% 0% Vithdrawal 0% 0% 0% 0% 0% 0% 0% Total Enrolled 0 0 0 0 0 0 Success 0% 50% 100% 100% 0% 0% Vithdrawal 0% 50% 0% 0% 0% 0% Total Enrolled 0 2 1 1 0 Success 0% 0% 0% 0% 0% Total Enrolled 0 100% 100% 100% 00% Success 0% 0% 0% 0% 0% 0% Withdrawal 0% 0% 0% 0% 0% 0% 0%								
Total Enrolled754254AsianNon-Success0%0%0%0%0%0%0%Non-Success0% <td></td> <td></td> <td></td> <td></td> <td></td> <td></td> <td></td> <td></td>								
Asian Success 0%		Total Percent	100%	100%	100%	100%		100%
Success 0% 0% 0% 0% 0% 0% Non-Success 0%		Total Enrolled	7	5	4	2	5	4
Non-Success 0%	Asian							
Withdrawal Total Percent 0% 0		Success	0%	0%	0%	0%	0%	0%
Total Percent Total Enrolled 0% 0% 0% 0% 0% 0% Filipino Success 0% 50% 100% 100% 0% 0% Non-Success 0%		Non-Success	0%	0%	0%	0%	0%	0%
Total Enrolled 0 0 0 0 0 Filipino Success 0% 50% 100% 00% 0%		Withdrawal	0%	0%	0%	0%	0%	0%
Filipino Success 0% 50% 100% 100% 100% 0% 0% Non-Success 0% 50% 0%		Total Percent	0%	0%	0%	0%	0%	0%
Success 0% 50% 100% 100% 0% 0% Non-Success 0% <td></td> <td>Total Enrolled</td> <td>0</td> <td>0</td> <td>0</td> <td>0</td> <td>0</td> <td>0</td>		Total Enrolled	0	0	0	0	0	0
Success 0% 50% 100% 100% 0% 0% Non-Success 0% <td>Filipino</td> <td></td> <td></td> <td></td> <td></td> <td></td> <td></td> <td></td>	Filipino							
Withdrawal 0% 50% 00% 0%	•	Success	0%	50%	100%	100%	100%	0%
Total Percent Total Enrolled 0% 100% 100% 100% 0% Latino Success 100% 0% 00% <		Non-Success	0%	0%	0%	0%	0%	0%
Total Enrolled 0 2 1 1 1 0 Latino Success 100% 0% 100% 100% 100% 0% Non-Success 0%		Withdrawal	0%	50%	0%	0%	0%	0%
Total Enrolled 0 2 1 1 1 0 Latino Success 100% 0% 100% 100% 100% 0% Non-Success 0%		Total Percent	0%	100%	100%	100%	100%	0%
Latino Success 100% 0% 100% 100% 100% 100% 100% 100% 0%		Total Enrolled	0					0
Success 100% 0% 100% 100% 100% 0% Non-Success 0% 0% 0% 0% 0% 0% 0% Total Percent 100% 100% 00% 0% 0% 0% 0% Total Percent 100% 0%	Latino		-	_	-	-	-	-
Non-Success 0% 0% 0% 0% 0% 0% 0% Mithdrawal 0% 100% 00% 0% 0% 0% 0% Total Percent 100% 100% 100% 100% 100% 100% 100% Total Percent 0 4 1 2 2 3 1 Middle Eastern		Success	100%	0%	100%	100%	100%	100%
Withdrawal 0% 100% 0% 0% 0% 0% Total Percent 100% 00% 0% <t< td=""><td></td><td></td><td></td><td></td><td></td><td></td><td></td><td></td></t<>								
Total Percent Total Enrolled 100% 00% 0%								
Total Enrolled 4 1 2 2 3 1 Middle Eastern								
Middle Eastern Success 0% <td></td> <td></td> <td></td> <td></td> <td></td> <td></td> <td></td> <td></td>								
Success 0% <t< td=""><td>Middle Fa</td><td></td><td>•</td><td>•</td><td>-</td><td>-</td><td>•</td><td>•</td></t<>	Middle Fa		•	•	-	-	•	•
Non-Success 0%	Middle Ed		0%	0%	0%	0%	0%	0%
Withdrawal 0%								
Total Percent 0% 0								
Total Enrolled 0 0 0 0 0 Native American Success 0% <td< td=""><td></td><td></td><td></td><td></td><td></td><td></td><td></td><td></td></td<>								
Native American Success 0% <td></td> <td></td> <td></td> <td></td> <td></td> <td></td> <td></td> <td></td>								
Success 0% <t< td=""><td>Notivo An</td><td></td><td>U</td><td>U</td><td>U</td><td>U</td><td>U</td><td>U</td></t<>	Notivo An		U	U	U	U	U	U
Non-Success 0%	Nalive An		0%	0%	0%	0%	0%	100%
Withdrawal 0% 0% 0% 0% 0% 0% 0% 0% 0% 0% 0% 0% 100% 100% 100% 100% 100% 100% 100% 0 1 100% 100% 100% 100% 0 1								
Total Percent 0% 0% 0% 0% 0% 0% 100% 100% 100% 1 Pacific Islander Success 0%								
Total Enrolled 0 0 0 0 1 Pacific Islander Success 0% <t< td=""><td></td><td></td><td></td><td></td><td></td><td></td><td></td><td></td></t<>								
Success 0% 0% 0% 0% 100% 0%								
Success 0% <t< td=""><td></td><td></td><td>0</td><td>0</td><td>0</td><td>0</td><td>0</td><td>1</td></t<>			0	0	0	0	0	1
Non-Success 0%	Pacific Isi		00/	00/	00/	00/	4000/	00/
Withdrawal 0% 0% 100% 0% 0% 0% Total Percent 0% 0% 100% 0% 100% 0% Total Enrolled 0 0 1 0 1 0 White Success 100% 100% 50% 100% 0% 83% Non-Success 0% 0% 0% 0% 0% 0% 0% Withdrawal 0% 0% 50% 0% 0% 10% 100% Total Percent 100% 100% 100% 100% 100% 100%								
Total Percent Total Enrolled 0% 0% 100% 0% 100% 0% White Success 100% 100% 50% 100% 100% 83% Non-Success 0% 100%								
Total Enrolled 0 0 1 0 White Success 100% 100% 50% 100% 100% 83% Non-Success 0% 0% 0% 0% 0% 0% 0% 0% 0% 100% 100% 10% 10% 100%								
White Success 100% 100% 50% 100% 100% 83% Non-Success 0% 0% 0% 0% 0% 0% 0% 0% 0% 0% 100%								
Success 100% 100% 50% 100% 100% 83% Non-Success 0% 0% 0% 0% 0% 0% 0% 0% 0% 100% 100% 100% 10% 10% 100%		Total Enrolled	0	0	1	0	1	0
Non-Success 0% 0% 0% 0% 0% 0% Withdrawal 0% 0% 50% 0% 0% 17% Total Percent 100% 100% 100% 100% 100% 100%	White	_						
Withdrawal0%0%50%0%0%17%Total Percent100%100%100%100%100%100%								
Total Percent 100% 100% 100% 100% 100% 100%								
Total Enrolled 5 3 2 3 4 6								
		Total Enrolled	5	3	2	3	4	6