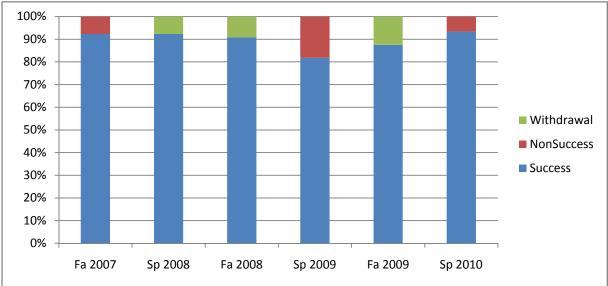
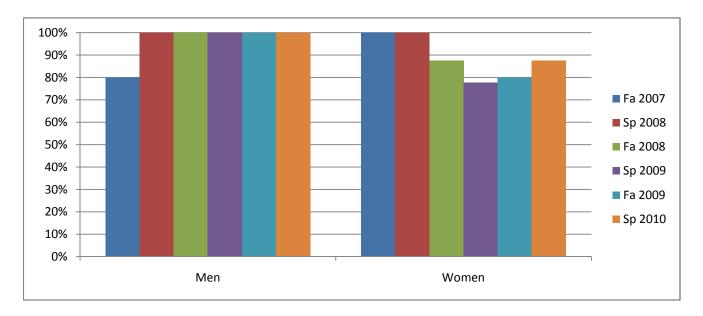
Chabot Success, Non-Success, and Withdrawal Rates By Semester Course: PSCN 902



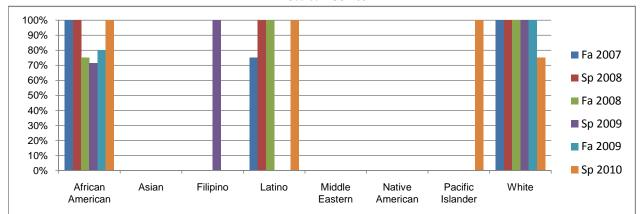
	Fa 2007	Sp 2008	Fa 2008	Sp 2009	Fa 2009	Sp 2010
Success	92%	92%	91%	82%	88%	93%
Non-Success	8%	0%	0%	18%	0%	7%
Withdrawal	0%	8%	9%	0%	13%	0%
Total Percent	100%	100%	100%	100%	100%	100%
Total Enrolled	13	13	11	11	8	15

Chabot Success Rates By Gender and Semester Course: PSCN 902



	Fa 2007	Sp 2008	Fa 2008	Sp 2009	Fa 2009	Sp 2010
Men						
Success	80%	100%	100%	100%	100%	100%
Non-Success	20%	0%	0%	0%	0%	0%
Withdrawal	0%	0%	0%	0%	0%	0%
Total Percent	100%	100%	100%	100%	100%	100%
Total Enrolled	5	3	3	1	3	7
Women						
Success	100%	100%	88%	78%	80%	88%
Non-Success	0%	0%	0%	22%	0%	13%
Withdrawal	0%	0%	13%	0%	20%	0%
Total Percent	100%	100%	100%	100%	100%	100%
Total Enrolled	8	9	8	9	5	8

Chabot Success Rates By Ethnicity and Semester Course: PSCN 902



		Fa 2007	Sp 2008	Fa 2008	Sp 2009	Fa 2009	Sp 2010
African Ar	nerican						
	Success	100%	100%	75%	71%	80%	100%
	Non-Success	0%	0%	0%	29%	0%	0%
	Withdrawal	0%	0%	25%	0%	20%	0%
	Total Percent	100%	100%	100%	100%	100%	100%
	Total Enrolled	4	3	4	7	5	6
Asian							
	Success	0%	0%	0%	0%	0%	0%
	Non-Success	0%	0%	0%	0%	0%	0%
	Withdrawal	0%	0%	0%	0%	0%	0%
	Total Percent	0%	0%	0%	0%	0%	0%
	Total Enrolled	0	0	0	0	0	0
Filipino							
	Success	0%	0%	0%	100%	0%	0%
	Non-Success	0%	0%	0%	0%	0%	0%
	Withdrawal	0%	100%	0%	0%	0%	0%
	Total Percent	0%	100%	0%	100%	0%	0%
	Total Enrolled	0	1	0	1	0	0
Latino							
	Success	75%	100%	100%	0%	0%	100%
	Non-Success	25%	0%	0%	0%	0%	0%
	Withdrawal	0%	0%	0%	0%	0%	0%
	Total Percent	100%	100%	100%	0%	0%	100%
	Total Enrolled	4	1	1	0	0	4
Middle Ea	stern						
	Success	0%	0%	0%	0%	0%	0%
	Non-Success	0%	0%	0%	0%	0%	0%
	Withdrawal	0%	0%	0%	0%	0%	0%
	Total Percent	0%	0%	0%	0%	0%	0%
	Total Enrolled	0	0	0	0	0	0
Native Am	nerican						
	Success	0%	0%	0%	0%	0%	0%
	Non-Success	0%	0%	0%	0%	0%	0%
	Withdrawal	0%	0%	0%	0%	0%	0%
	Total Percent	0%	0%	0%	0%	0%	0%
	Total Enrolled	0	0	0	0	0	0
Pacific Isl	ander						
	Success	0%	0%	0%	0%	0%	100%
	Non-Success	0%	0%	0%	0%	0%	0%
	Withdrawal	0%	0%	0%	0%	0%	0%
	Total Percent	0%	0%	0%	0%	0%	100%
	Total Enrolled	0	0	0	0	0	1
White							
	Success	100%	100%	100%	100%	100%	75%
	Non-Success	0%	0%	0%	0%	0%	25%
	Withdrawal	0%	0%	0%	0%	0%	0%
	Total Percent	100%	100%	100%	100%	100%	100%
	Total Enrolled	5	8	6	3	2	4
		5	0			-	Ŧ