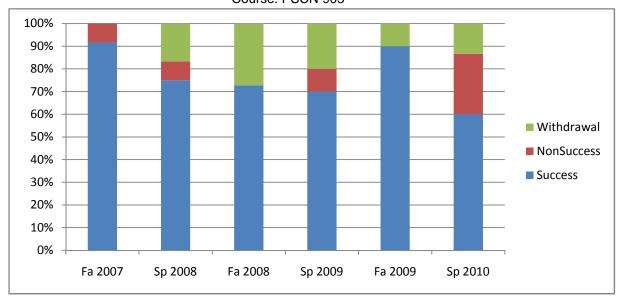
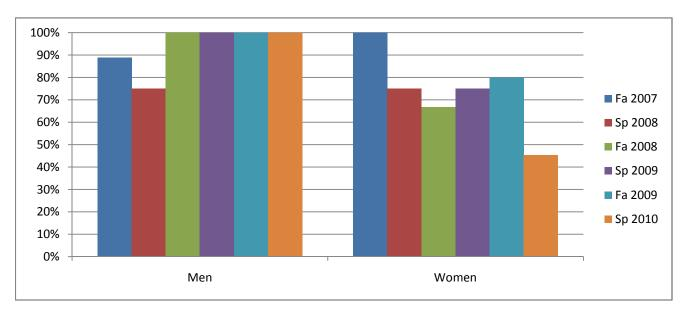
Chabot Success, Non-Success, and Withdrawal Rates By Semester Course: PSCN 903



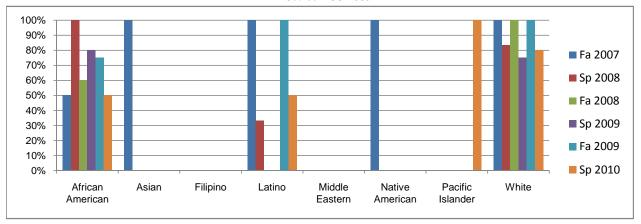
	Fa 2007	Sp 2008	ra 2008	Sp 2009	Fa 2009	Sp 2010
Success	92%	75%	73%	70%	90%	60%
Non-Success	8%	8%	0%	10%	0%	27%
Withdrawal	0%	17%	27%	20%	10%	13%
Total Percent	100%	100%	100%	100%	100%	100%
Total Enrolled	12	12	11	10	10	15

Chabot Success Rates By Gender and Semester Course: PSCN 903



	Fa 2007	Sp 2008	Fa 2008	Sp 2009	Fa 2009	Sp 2010
Men		-		-		
Success	89%	75%	100%	100%	100%	100%
Non-Success	11%	0%	0%	0%	0%	0%
Withdrawal	0%	25%	0%	0%	0%	0%
Total Percent	100%	100%	100%	100%	100%	100%
Total Enrolled	9	4	4	1	5	4
Women						
Success	100%	75%	67%	75%	80%	45%
Non-Success	0%	13%	0%	0%	0%	36%
Withdrawal	0%	13%	33%	25%	20%	18%
Total Percent	100%	100%	100%	100%	100%	100%
Total Enrolled	3	8	6	8	5	11

Chabot Success Rates By Ethnicity and Semester Course: PSCN 903



Martican American Success 50% 100% 60% 80% 75% 50% 50% 70%			Fa 2007	Sp 2008	Fa 2008	Sp 2009	Fa 2009	Sp 2010
Non-Success 50% 0% 0% 0% 0% 0% 0% 0	African A							
Withdrawal 0% 0% 40% 20% 25% 33% 100% 10								
Total Parcent 100%								
Total Enrolled								
Success 100% 0% 0% 0% 0% 0% 0%		Total Percent	100%	100%	100%		100%	100%
Success 100% 0% 0% 0% 0% 0% 0%		Total Enrolled	2	3	5	5	4	6
Non-Success 0% 0% 0% 0% 0% 0% 0%	Asian							
Withdrawal 10% 0% 0% 0% 0% 0% 0% 0		Success	100%	0%	0%	0%	0%	0%
Total Percent 100% 0% 0% 0% 0% 0% 0%		Non-Success	0%	0%	0%	0%	0%	0%
Total Enrolled		Withdrawal	0%	0%	0%	0%	0%	0%
Success		Total Percent	100%	0%	0%	0%	0%	0%
Success 0% <		Total Enrolled	1	0	0	0	0	0
Non-Success 0% 0% 0% 100% 0% 0% 0%	Filipino							
Withdrawal 0% 0% 100% 50% 0% 0% 0% 0% 50% 0%	-	Success	0%	0%	0%	0%	0%	0%
Total Percent 70		Non-Success	0%	0%	0%	100%	0%	0%
Total Percent Total Enrolled Total		Withdrawal	0%	0%	100%	0%	0%	0%
Total Enrolled 0		Total Percent	0%	0%		100%	0%	0%
Success 100% 33% 0% 0% 100% 50% Non-Success 0% 0% 0% 0% 0% 0% 50% 0%								
Success 100% 33% 0% 0% 100% 50% Non-Success 0% 0% 0% 0% 0% 0% 50% 0%	Latino			_			_	
Non-Success 0% 0% 0% 0% 0% 50% Withdrawal 0% 67% 0% 0% 0% 0% Total Percent 100% 100% 0% 0% 100% 100% Total Enrolled 3 3 0 0 0 1 2 Middle Eastern Success 0% 0% 0% 0% 0% 0% 0% Non-Success 0%		Success	100%	33%	0%	0%	100%	50%
Withdrawal 0% 67% 0% 0% 0% 0% Total Percent 100% 100% 0% 0% 100% 100% Total Enrolled 3 3 0 0 1 2 Middle Eastern Success 0%								
Total Percent Total Enrolled 100% 100% 0% 100% 100% Total Enrolled 3 3 0 0 1 2 Middle Eastern Success 0% <td></td> <td></td> <td></td> <td></td> <td></td> <td></td> <td></td> <td></td>								
Total Enrolled 3 3 0 0 0 1 2								
Niddle Eastern Success 0% 0% 0% 0% 0% 0% 0%								
Success 0% 0% 0% 0% 0% 0% 0%	Middle Fa		ū	ŭ	ŭ	ŭ	•	-
Non-Success 0% 0% 0% 0% 0% 0% 0%	illiadio 20		0%	0%	0%	0%	0%	0%
Withdrawal Total Percent Total Enrolled 0% 0 0% 0% 0 0% 0% 0 0% 0% 0 0% 0% 0 0% 0 0% 0 0% 0 0% 0 0% 0 0% 0 0% 0 0% 0% 0% 0% 0% 0% 0% 0% 0% 0% 0% 0% 0% 0% 0% 0% 0								
Total Percent 0%								
Total Enrolled 0 0 0 0 0 Native American Success 100% 0% 0% 0% 0% Success 100% 0% 0% 0% 0% 0% Non-Success 0% 0% 0% 0% 0% 0% Total Percent 100% 0% 0% 0% 0% 0% Total Enrolled 1 0 0 0 0 0 0 Pacific Islander 8 0%								
Native American Success 100% 0%								
Success 100% 0% 0% 0% 0% Non-Success 0% 0% 0% 0% 0% 0% Withdrawal 0% 0% 0% 0% 0% 0% Total Percent 100% 0% 0% 0% 0% 0% Total Enrolled 1 0 0 0 0 0 0 Pacific Islander Success 0% 0% 0% 0% 0% 0	Nativo An		U	U	U	U	U	U
Non-Success 0% 0% 0% 0% 0% 0% 0%	Native All		100%	0%	0%	0%	0%	0%
Withdrawal 0%								
Total Percent Total Percent Total Enrolled 100% 0								
Total Enrolled 1								
Pacific Islander Success 0% 0% 0% 0% 0% 100% Non-Success 0% 100% <td< td=""><td></td><td></td><td></td><td></td><td></td><td></td><td></td><td></td></td<>								
Success 0% <t< td=""><td>D:6:- I-I</td><td></td><td>1</td><td>U</td><td>U</td><td>U</td><td>U</td><td>U</td></t<>	D:6:- I-I		1	U	U	U	U	U
Non-Success 0% 0% 0% 0% 0% 0% 0%	Pacific Is		00/	00/	00/	201	00/	1000/
Withdrawal 0% 0% 0% 0% 0% 0% 0% 0% 0% 0% 0% 0% 0% 0% 0% 100% 1								
Total Percent 10% 0% 0% 0% 0% 100%								
Total Enrolled 0 0 0 0 0 0 1 White Success 100% 83% 100% 75% 100% 80% Non-Success 0% 17% 0% 0% 0% 20% Withdrawal 0% 0% 0% 25% 0% 0% Total Percent 100% 100% 100% 100% 100% 100%								
White Success 100% 83% 100% 75% 100% 80% Non-Success 0% 17% 0% 0% 0% 20% Withdrawal 0% 0% 0% 25% 0% 0% Total Percent 100% 100% 100% 100% 100% 100%								
Success 100% 83% 100% 75% 100% 80% Non-Success 0% 17% 0% 0% 0% 20% Withdrawal 0% 0% 0% 25% 0% 0% Total Percent 100% 100% 100% 100% 100% 100%		Total Enrolled	0	0	0	0	0	1
Non-Success 0% 17% 0% 0% 0% 20% Withdrawal 0% 0% 0% 25% 0% 0% Total Percent 100% 100% 100% 100% 100% 100%	White							
Withdrawal 0% 0% 0% 25% 0% 0% Total Percent 100% 100% 100% 100% 100% 100%								
Total Percent 100% 100% 100% 100% 100% 100%								
Total Enrolled 5 6 5 4 4 5		Total Percent	100%	100%	100%	100%	100%	100%
		Total Enrolled	5	6	5	4	4	5