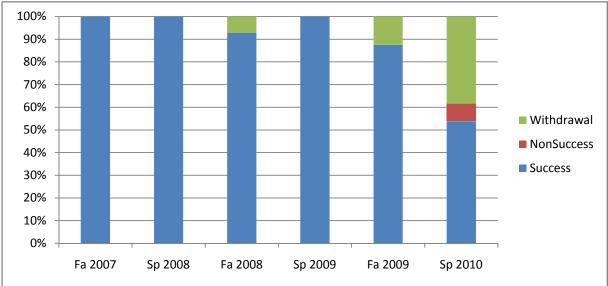
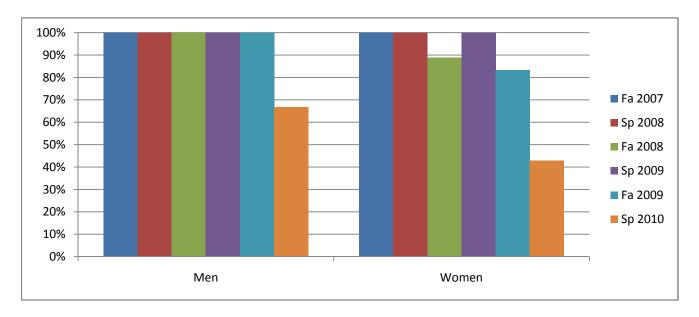
Chabot Success, Non-Success, and Withdrawal Rates By Semester Course: PSCN 904



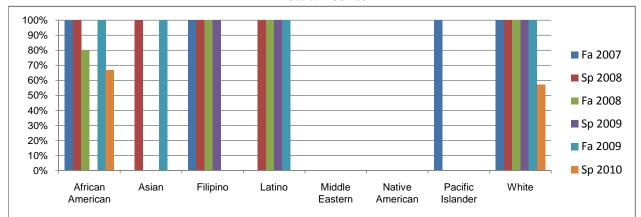
	Fa 2007	Sp 2008	Fa 2008	Sp 2009	Fa 2009	Sp 2010
Success	100%	100%	93%	100%	88%	54%
Non-Success	0%	0%	0%	0%	0%	8%
Withdrawal	0%	0%	7%	0%	13%	38%
Total Percent	100%	100%	100%	100%	100%	100%
Total Enrolled	14	12	14	9	8	13

## Chabot Success Rates By Gender and Semester Course: PSCN 904



	Fa 2007	Sp 2008	Fa 2008	Sp 2009	Fa 2009	Sp 2010
Men		-		-		-
Success	100%	100%	100%	100%	100%	67%
Non-Success	0%	0%	0%	0%	0%	0%
Withdrawal	0%	0%	0%	0%	0%	33%
Total Percent	100%	100%	100%	100%	100%	100%
Total Enrolled	5	4	5	4	2	6
Women						
Success	100%	100%	89%	100%	83%	43%
Non-Success	0%	0%	0%	0%	0%	14%
Withdrawal	0%	0%	11%	0%	17%	43%
Total Percent	100%	100%	100%	100%	100%	100%
Total Enrolled	9	7	9	5	6	7

Chabot Success Rates By Ethnicity and Semester Course: PSCN 904



African American    Success  100%  00%  80%  0			Fa 2007	Sp 2008	Fa 2008	Sp 2009	Fa 2009	Sp 2010
Non-Success  0%	African Ar							
Withdraval  0%  0%  20%  0%  0%  33%    Total Percent  100%  100%  00%  100%  100%    Asian								
Total Percent100%100%100%0%100%100%AsianSuccess0%0%0%0%0%Success0%0%0%0%0%0%Withdraval0%0%0%0%0%0%Total Percent0%100%0%0%0%0%Total Percent0%100%0%0%0%0%Withdraval0%0%0%0%0%0%Success0%0%0%0%0%0%Vithdraval0%0%0%0%0%0%Total Percent100%100%100%100%100%100%Total Enrolled1111100%100%Success0%0%0%0%0%0%Middle Easter0%0%0%0%0%Success0%0%0%0%0%0%Non-Success0%0%0%0%0%0%Middle Easter0000000Success0%0%0%0%0%0%0%0%Non-Success0%0%0%0%0%0%0%0%0%Middle Easter00000000000000000000000%0%		Non-Success						
Total Enrolled  4  3  5  0  2  3    Asian  Success  0%  100%  0%<			0%	0%		0%	0%	
Asian  Success  0%  00%  0%		Total Percent	100%	100%	100%	0%	100%	100%
Success  0%  100%  0%		Total Enrolled	4	3	5	0	2	3
Non-Success  0%  0%  0%  0%  0%  0%  0%  0%    Total Percent  0%  100%  0%  100%  0%  100%  0%    Total Percent  0%  100%  100%  0% </td <td>Asian</td> <td></td> <td></td> <td></td> <td></td> <td></td> <td></td> <td></td>	Asian							
Withdrawal Total Percent  0%  0%  0%  0%  0%  0%    Filipino  0  100%  0%  0%  0%  0%    Success  0%  0%  0%  0%  0%  0%  0%    Non-Success  0%  0%  0%  0%  0%  0%  0%    Total Percent  0%  0%  0%  0%  0%  0%  0%    Total Percent  100%  100%  100%  100%  100%  0%    Total Percent  0%  0%  0%  0%  0%  0%    Non-Success  0%  0%  0%  0%  0%  0%  0%    Total Percent  0% <td></td> <td>Success</td> <td>0%</td> <td>100%</td> <td>0%</td> <td>0%</td> <td>100%</td> <td>0%</td>		Success	0%	100%	0%	0%	100%	0%
Total Percent Total Enrolled  0%  100%  0%  0%  100%  0%    Filipino  Success  100%  100%  100%  <		Non-Success	0%	0%	0%	0%	0%	0%
Total Enrolled01001FilipinoSuccess0%00%00%0%0%0%Non-Success0%0%0%0%0%0%Non-Success0%0%0%100%100%100%Total Percent100%100%100%100%100%100%Total Enrolled111111LatinoSuccess0%0%0%0%0%0%Non-Success0%0%0%0%0%0%0%Total Percent0%100%100%100%100%0%0%Total Enrolled0%100%100%100%0%0%0%0%Total Enrolled0%0%0%0%0%0%0%0%0%0%Middle Easter0%		Withdrawal	0%	0%	0%	0%	0%	0%
Filipino  Success  100%  100%  100%  100%  0%  0%    Non-Success  0%		Total Percent	0%	100%	0%	0%	100%	0%
Success  100%  100%  100%  0%		Total Enrolled	0	1	0	0	1	0
Non-Success  0%  00%  00%  00%  00%  00%  00%  00%  00%  00%  00%  00%  00%  00%  00%  00%  00%  00%  00%  0%	Filipino							
Withdrawal  0%  0%  0%  0%  100%  00%  0%	-	Success	100%	100%	100%	100%	0%	0%
Total Percent Total Enrolled  100%  100%  100%  100%  100%  100%    Latino  Success  0%  100%  00%		Non-Success	0%	0%	0%	0%	0%	100%
Total Percent Total Enrolled  100%  100%  100%  100%  100%  100%    Latino  Success  0%  100%  00%  0%		Withdrawal	0%	0%	0%	0%	100%	0%
Total Enrolled11111LatinoSuccess0%100%100%100%0%Non-Success0%0%0%0%0%Withdrawal0%0%0%0%0%Total Percent0%0%0%0%0%Total Enrolled023310Middle Eastern0%0%0%0%0%0%Non-Success0%0%0%0%0%0%Total Percent0%0%0%0%0%0%Total Percent0%0%0%0%0%0%Non-Success0%0%0%0%0%0%Total Percent0%0%0%0%0%0%Total Percent0%0%0%0%0%0%Non-Success0%0%0%0%0%0%Non-Success0%0%0%0%0%0%Non-Success0%0%0%0%0%0%Non-Success0%0%0%0%0%0%Non-Success0%0%0%0%0%0%Non-Success0%0%0%0%0%0%Non-Success0%0%0%0%0%0%Non-Success0%0%0%0%0%0%Non-Success0%0%0%0% </td <td></td> <td>Total Percent</td> <td>100%</td> <td>100%</td> <td>100%</td> <td>100%</td> <td></td> <td>100%</td>		Total Percent	100%	100%	100%	100%		100%
Success  0%  100%  100%  100%  0%  0%    Non-Success  0% </td <td></td> <td></td> <td></td> <td></td> <td></td> <td></td> <td></td> <td></td>								
Non-Success0%0%0%0%0%0%Withdrawal0%0%0%0%0%0%Total Percent0%100%100%100%0%Total Enrolled023310Middle Eastern0%0%0%0%0%0%Non-Success0%0%0%0%0%0%Non-Success0%0%0%0%0%0%Total Percent0%0%0%0%0%0%Total Percent0%0%0%0%0%0%Native American0%0%0%0%0%0%Success0%0%0%0%0%0%0%Total Percent0%0%0%0%0%0%0%Total Percent0%0%0%0%0%0%0%Total Percent0%0%0%0%0%0%0%Total Percent0%0%0%0%0%0%0%Success0%0%0%0%0%0%0%0%Total Percent100%0%0%0%0%0%0%0%0%0%Success0% <td>Latino</td> <td></td> <td></td> <td></td> <td></td> <td></td> <td></td> <td></td>	Latino							
Non-Success0%0%0%0%0%0%Withdrawal0%0%0%0%0%0%Total Percent0%100%100%100%0%Total Enrolled023310Middle Eastern0%0%0%0%0%0%Non-Success0%0%0%0%0%0%Non-Success0%0%0%0%0%0%Total Percent0%0%0%0%0%0%Total Percent0%0%0%0%0%0%Native American0%0%0%0%0%0%Success0%0%0%0%0%0%0%Total Percent0%0%0%0%0%0%0%Total Percent0%0%0%0%0%0%0%Total Percent0%0%0%0%0%0%0%Total Percent0%0%0%0%0%0%0%Success0%0%0%0%0%0%0%0%Total Percent100%0%0%0%0%0%0%0%0%0%Success0% <td></td> <td>Success</td> <td>0%</td> <td>100%</td> <td>100%</td> <td>100%</td> <td>100%</td> <td>0%</td>		Success	0%	100%	100%	100%	100%	0%
Withdrawal  0%  0%  0%  0%  0%  0%  0%    Total Percent  0%  100%  100%  100%  100%  00    Middle Eastern  Success  0%  0								
Total Percent Total Enrolled  0%  100%  100%  100%  00%    Middle Eastern								
Total Enrolled023310Middle EasternSuccess0%0%0%0%0%0%Non-Success0%0%0%0%0%0%Total Percent0%0%0%0%0%0%Total Enrolled000000Native American0%0%0%0%0%0%0%Success0%0%0%0%0%0%0%0%Total Percent0%0%0%0%0%0%0%0%0%0%Total Percent0%<								
Middle Eastern  Success  0% <td></td> <td></td> <td></td> <td></td> <td></td> <td></td> <td></td> <td></td>								
Success  0% <t< td=""><td>Middle Ea</td><td></td><td>•</td><td>-</td><td>•</td><td>•</td><td></td><td>•</td></t<>	Middle Ea		•	-	•	•		•
Non-Success  0%			0%	0%	0%	0%	0%	0%
Withdrawal  0%								
Total Percent  0%								
Total Enrolled  0  0  0  0  0    Native American  Success  0% <td< td=""><td></td><td></td><td></td><td></td><td></td><td></td><td></td><td></td></td<>								
Native American  Success  0% <td></td> <td></td> <td></td> <td></td> <td></td> <td></td> <td></td> <td></td>								
Success  0% <t< td=""><td>Nativo Am</td><td></td><td>U</td><td>Ū</td><td>Ū</td><td>Ū</td><td>Ū</td><td>Ū</td></t<>	Nativo Am		U	Ū	Ū	Ū	Ū	Ū
Non-Success  0%	Native All		0%	0%	0%	0%	0%	0%
Withdrawal  0%  0  0  0  0  0  0  0  0  0  0  0% <td></td> <td></td> <td></td> <td></td> <td></td> <td></td> <td></td> <td></td>								
Total Percent Total Enrolled  0%  <								
Total Enrolled  0  0  0  0  0    Pacific Islander  Success  100%  0%				• • •				
Success  100%  0%								
Success  100%  0%	Desifie Job		U	U	U	U	U	U
Non-Success  0%	Facilie ISI		1000/	00/	00/	00/	00/	00/
Withdrawal  0%  0								
Total Percent Total Enrolled  100%  0%								
Total Enrolled  1  0  0  0  0  0    White  Success  100%  100%  100%  100%  57%    Non-Success  0%  0%  0%  0%  0%  0%  0%  0%  0%  0%  100%  100%  43%    Total Percent  100%  100%  100%  100%  100%  100%  100%								
White  Success  100%  100%  100%  100%  57%    Non-Success  0%  0%  0%  0%  0%  0%  0%  0%  0%  0%  0%  0%  100%					• / •			
Success  100%  100%  100%  100%  57%    Non-Success  0%  0%  0%  0%  0%  0%  0%  0%  0%  0%  0%  0%  100%		I otal Enrolled	1	0	0	0	0	0
Non-Success  0%  0%  0%  0%  0%  0%  0%  0%  0%  0%  0%  0%  0%  0%  0%  0%  0%  43%  0%  100% <td>White</td> <td></td> <td>1000/</td> <td>1000/</td> <td>1000/</td> <td>1000/</td> <td>1000/</td> <td></td>	White		1000/	1000/	1000/	1000/	1000/	
Withdrawal  0%  0%  0%  0%  43%    Total Percent  100%								
Total Percent  100%  100%  100%  100%  100%  100%								
Total Enrolled 8 4 5 5 3 7		Total Enrolled	8	4	5	5	3	7