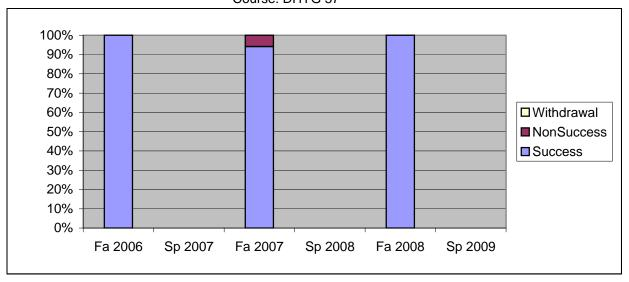
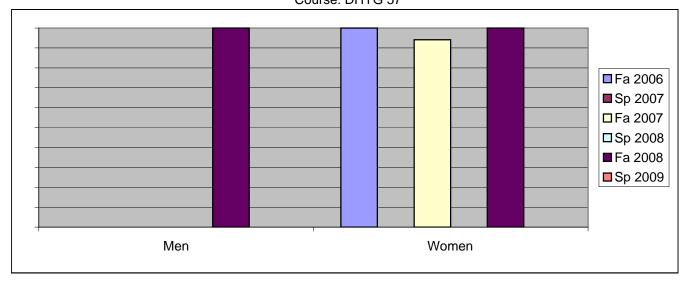
Chabot Success, Non-Success, and Withdrawal Rates By Semester Course: DHYG 57



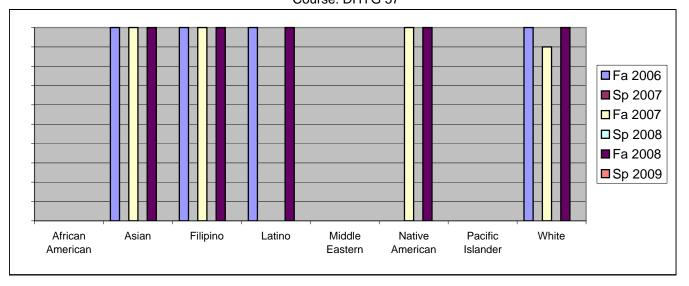
	Fa 2006	Sp 2007	Fa 2007	Sp 2008	Fa 2008	Sp 2009
Success	100%	0%	94%	0%	100%	0%
Non-Success	0%	0%	6%	0%	0%	0%
Withdrawal	0%	0%	0%	0%	0%	0%
Total Percent	100%	0%	100%	0%	100%	0%
Total Enrolled	17	0	17	0	19	0

Chabot Success Rates By Gender and Semester Course: DHYG 57



	Fa 2006	Sp 2007	Fa 2007	Sp 2008	Fa 2008	Sp 2009
Men		•		·		•
Success	0%	0%	0%	0%	100%	0%
Non-Success	0%	0%	0%	0%	0%	0%
Withdrawal	0%	0%	0%	0%	0%	0%
Total Percent	0%	0%	0%	0%	100%	0%
Total Enrolled	0	0	0	0	2	0
Women						
Success	100%	0%	94%	0%	100%	0%
Non-Success	0%	0%	6%	0%	0%	0%
Withdrawal	0%	0%	0%	0%	0%	0%
Total Percent	100%	0%	100%	0%	100%	0%
Total Enrolled	17	0	17	0	17	0

Chabot Success Rates By Ethnicity and Semester Course: DHYG 57



		Fa 2006	Sp 2007	Fa 2007	Sp 2008	Fa 2008	Sp 2009
African A	American						
	Success	0%	0%	0%	0%	0%	0%
	Non-Success	0%	0%	0%	0%	0%	0%
	Withdrawal	0%	0%	0%	0%	0%	0%
	Total Percent	0%	0%	0%	0%	0%	0%
	Total Enrolled	0	0	0	0	0	0
Asian							
	Success	100%	0%	100%	0%	100%	0%
	Non-Success	0%	0%	0%	0%	0%	0%
	Withdrawal	0%	0%	0%	0%	0%	0%
	Total Percent	100%	0%	100%	0%	100%	0%
	Total Enrolled	7	0	4	0	3	0
Filipino							
	Success	100%	0%		0%		
	Non-Success	0%	0%		0%		
	Withdrawal	0%	0%	0%	0%	0%	0%
	Total Percent	100%	0%	100%	0%	100%	0%
	Total Enrolled	1	0	1	0	2	0
Latino							
	Success	100%	0%		0%		
	Non-Success	0%	0%		0%		
	Withdrawal	0%	0%		0%		
	Total Percent	100%	0%				
	Total Enrolled	1	0	0	0	3	0
Middle E	astern						
	Success	0%	0%		0%		
	Non-Success	0%	0%		0%		
	Withdrawal	0%	0%				
	Total Percent	0%	0%	0%	0%	0%	0%
	Total Enrolled	0	0	0	0	0	0
Native A							
	Success	0%	0%		0%		
	Non-Success	0%	0%		0%		
	Withdrawal	0%	0%	0%	0%	0%	0%

	Total Percent	0%	0%	100%	0%	100%	0%
	Total Enrolled	0	0	1	0	2	0
Pacific Is	lander						
	Success	0%	0%	0%	0%	0%	0%
	Non-Success	0%	0%	0%	0%	0%	0%
	Withdrawal	0%	0%	0%	0%	0%	0%
	Total Percent	0%	0%	0%	0%	0%	0%
	Total Enrolled	0	0	0	0	0	0
White							
	Success	100%	0%	90%	0%	100%	0%
	Non-Success	0%	0%	10%	0%	0%	0%
	Withdrawal	0%	0%	0%	0%	0%	0%
	Total Percent	100%	0%	100%	0%	100%	0%
	Total Enrolled	7	0	10	0	6	0