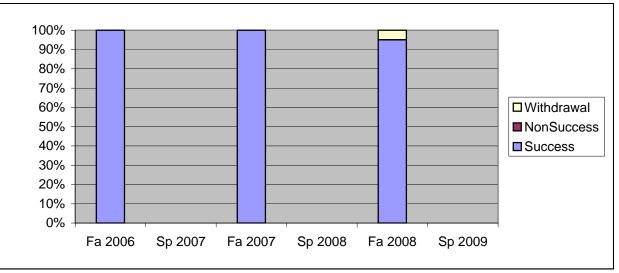
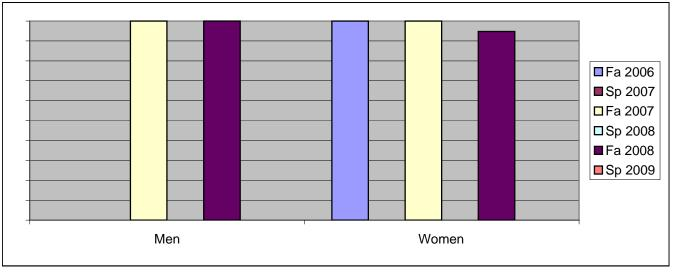
Chabot Success, Non-Success, and Withdrawal Rates By Semester Course: DHYG 71A



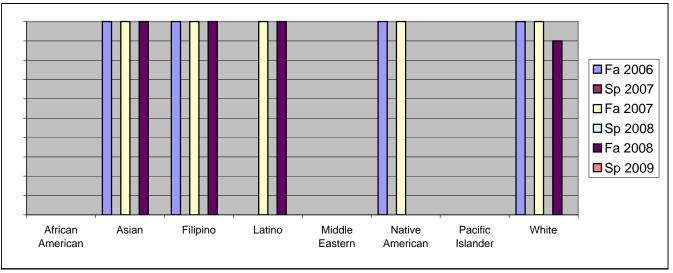
	Fa 2006	Sp 2007	Fa 2007	Sp 2008	Fa 2008	Sp 2009
Success	100%	0%	100%	0%	95%	0%
Non-Success	0%	0%	0%	0%	0%	0%
Withdrawal	0%	0%	0%	0%	5%	0%
Total Percent	100%	0%	100%	0%	100%	0%
Total Enrolled	20	0	20	0	20	0

Chabot Success Rates By Gender and Semester Course: DHYG 71A



	Fa 2006	Sp 2007	Fa 2007	Sp 2008	Fa 2008	Sp 2009
Men		-		-		-
Success	0%	0%	100%	0%	100%	0%
Non-Success	0%	0%	0%	0%	0%	0%
Withdrawal	0%	0%	0%	0%	0%	0%
Total Percent	0%	0%	100%	0%	100%	0%
Total Enrolled	0	0	2	0	1	0
Women						
Success	100%	0%	100%	0%	95%	0%
Non-Success	0%	0%	0%	0%	0%	0%
Withdrawal	0%	0%	0%	0%	5%	0%
Total Percent	100%	0%	100%	0%	100%	0%
Total Enrolled	20	0	18	0	19	0

Chabot Success Rates By Ethnicity and Semester Course: DHYG 71A



		Fa 2006	Sp 2007	Fa 2007	Sp 2008	Fa 2008	Sp 2009		
African American									
	Success	0%	0%	0%	0%	0%	0%		
	Non-Success	0%	0%	0%	0%	0%	0%		
	Withdrawal	0%	0%	0%	0%	0%	0%		
	Total Percent	0%	0%	0%	0%	0%	0%		
	Total Enrolled	0	0	0	0	0	0		
Asian									
	Success	100%	0%						
	Non-Success	0%	0%						
	Withdrawal	0%	0%	0%	0%	0%	0%		
	Total Percent	100%		100%			0%		
	Total Enrolled	7	0	4	0	5	0		
Filipino									
	Success	100%	0%						
	Non-Success	0%	0%						
	Withdrawal	0%	0%						
	Total Percent	100%	0%	100%	0%	100%	0%		
	Total Enrolled	1	0	2	0	1	0		
Latino									
	Success	0%	0%						
	Non-Success	0%	0%						
	Withdrawal	0%	0%						
	Total Percent	0%	0%						
	Total Enrolled	0	0	3	0	3	0		
Middle Eastern									
	Success	0%	0%						
	Non-Success	0%	0%						
	Withdrawal	0%	0%						
	Total Percent	0%	0%	0%	0%	0%	0%		
	Total Enrolled	0	0	0	0	0	0		
Native American									
	Success	100%	0%						
	Non-Success	0%	0%			0%	0%		
	Withdrawal	0%	0%	0%	0%	0%	0%		

	Total Percent	100%	0%	100%	0%	0%	0%
	Total Enrolled	1	0	2	0	0	0
Pacific Is	slander						
	Success	0%	0%	0%	0%	0%	0%
	Non-Success	0%	0%	0%	0%	0%	0%
	Withdrawal	0%	0%	0%	0%	0%	0%
	Total Percent	0%	0%	0%	0%	0%	0%
	Total Enrolled	0	0	0	0	0	0
White							
	Success	100%	0%	100%	0%	90%	0%
	Non-Success	0%	0%	0%	0%	0%	0%
	Withdrawal	0%	0%	0%	0%	10%	0%
	Total Percent	100%	0%	100%	0%	100%	0%
	Total Enrolled	10	0	5	0	10	0