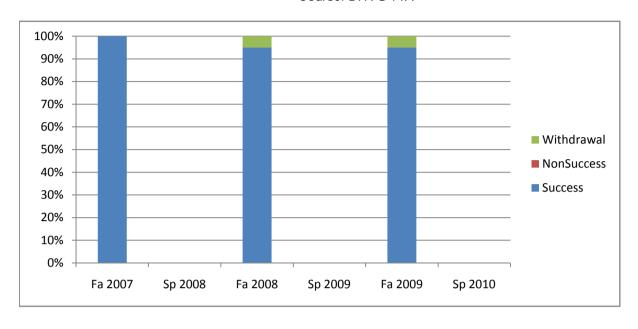
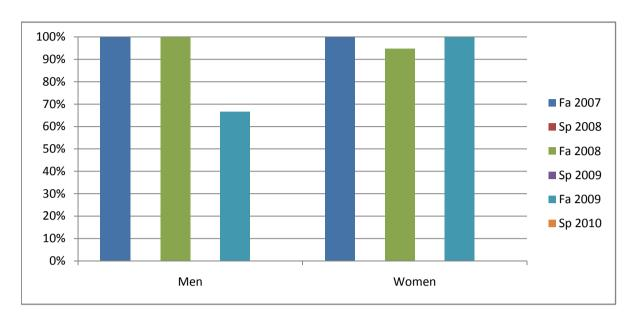
Chabot Success, Non-Success, and Withdrawal Rates By Semester Course: DHYG 71A



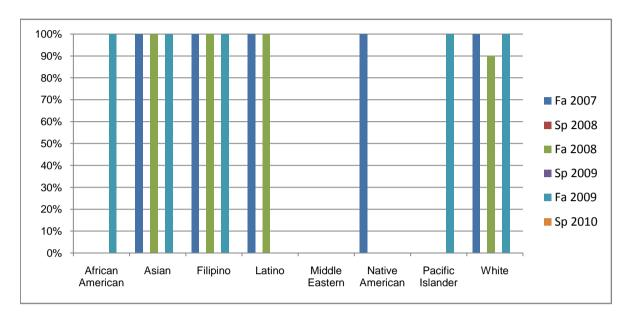
	Fa 2007	Sp 2008	Fa 2008	Sp 2009	Fa 2009	Sp 2010
Success	100%	0%	95%	0%	95%	0%
Non-Success	0%	0%	0%	0%	0%	0%
Withdrawal	0%	0%	5%	0%	5%	0%
Total Percent	100%	0%	100%	0%	100%	0%
Total Enrolled	20	0	20	0	20	0

Chabot Success Rates By Gender and Semester Course: DHYG 71A



	Fa 2007	Sp 2008	Fa 2008	Sp 2009	Fa 2009	Sp 2010
Men		·		•		•
Success	100%	0%	100%	0%	67%	0%
Non-Success	0%	0%	0%	0%	0%	0%
Withdrawal	0%	0%	0%	0%	33%	0%
Total Percent	100%	0%	100%	0%	100%	0%
Total Enrolled	2	0	1	0	3	0
Women						
Success	100%	0%	95%	0%	100%	0%
Non-Success	0%	0%	0%	0%	0%	0%
Withdrawal	0%	0%	5%	0%	0%	0%
Total Percent	100%	0%	100%	0%	100%	0%
Total Enrolled	18	0	19	0	17	0

Chabot Success Rates By Ethnicity and Semester Course: DHYG 71A



		Fa 2007	Sp 2008	Fa 2008	Sp 2009	Fa 2009	Sp 2010
African Ar	nerican						
	Success	0%	0%	0%	0%	100%	0%
	Non-Success	0%	0%	0%	0%	0%	0%
	Withdrawal	0%	0%	0%	0%	0%	0%
	Total Percent	0%	0%	0%	0%	100%	0%
	Total Enrolled	0	0	0	0	1	0
Asian							
	Success	100%	0%	100%	0%	100%	0%
	Non-Success	0%	0%	0%	0%	0%	0%
	Withdrawal	0%	0%	0%	0%	0%	0%
	Total Percent	100%	0%	100%	0%	100%	0%
	Total Enrolled	4	0	5	0	7	0
Filipino							
	Success	100%	0%	100%	0%	100%	0%
	Non-Success	0%	0%	0%	0%	0%	0%
	Withdrawal	0%	0%	0%	0%	0%	0%
	Total Percent	100%	0%		0%	100%	0%
	Total Enrolled	2	0	1	0	4	0
Latino							
	Success	100%	0%		0%	0%	
	Non-Success	0%	0%		0%	0%	0%
	Withdrawal	0%	0%		0%	0%	
	Total Percent	100%	0%		0%	0%	0%
	Total Enrolled	3	0	3	0	0	0
Middle Eastern							
	Success	0%	0%		0%	0%	0%
	Non-Success	0%	0%	0%	0%	0%	0%
	Withdrawal	0%	0%	0%	0%	0%	0%

	Total Percent	0%	0%	0%	0%	0%	0%		
	Total Enrolled	0	0	0	0	0	0		
Native American									
	Success	100%	0%	0%	0%	0%	0%		
	Non-Success	0%	0%	0%	0%	0%	0%		
	Withdrawal	0%	0%	0%	0%	0%	0%		
	Total Percent	100%	0%	0%	0%	0%	0%		
	Total Enrolled	2	0	0	0	0	0		
Pacific Islander									
	Success	0%	0%	0%	0%	100%	0%		
	Non-Success	0%	0%	0%	0%	0%	0%		
	Withdrawal	0%	0%	0%	0%	0%	0%		
	Total Percent	0%	0%	0%	0%	100%	0%		
	Total Enrolled	0	0	0	0	1	0		
White									
	Success	100%	0%	90%	0%	100%	0%		
	Non-Success	0%	0%	0%	0%	0%	0%		
	Withdrawal	0%	0%	10%	0%	0%	0%		
	Total Percent	100%	0%	100%	0%	100%	0%		
	Total Enrolled	5	0	10	0	3	0		