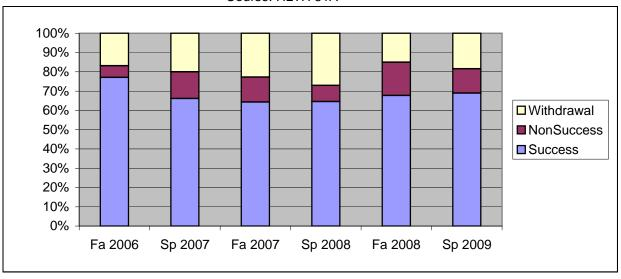
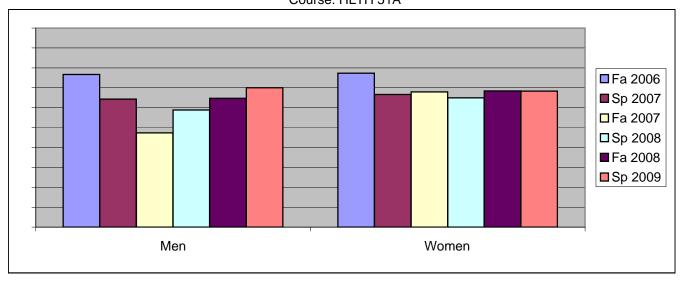
Chabot Success, Non-Success, and Withdrawal Rates By Semester Course: HLTH 51A



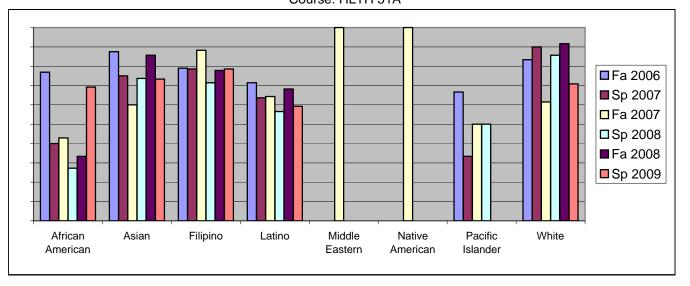
	Fa 2006	Sp 2007	Fa 2007	Sp 2008	Fa 2008	Sp 2009
Success	77%	66%	64%	65%	68%	69%
Non-Success	6%	14%	13%	8%	17%	13%
Withdrawal	17%	20%	23%	27%	15%	18%
Total Percent	100%	100%	100%	100%	100%	100%
Total Enrolled	83	65	101	96	93	103

Chabot Success Rates By Gender and Semester Course: HLTH 51A



	Fa 2006	Sp 2007	Fa 2007	Sp 2008	Fa 2008	Sp 2009
Men		-		-		-
Success	77%	64%	47%	59%	65%	70%
Non-Success	7%	7%	21%	12%	12%	10%
Withdrawal	17%	29%	32%	29%	24%	20%
Total Percent	100%	100%	100%	100%	100%	100%
Total Enrolled	30	14	19	17	17	20
Women						
Success	77%	67%	68%	65%	68%	68%
Non-Success	6%	16%	11%	8%	18%	13%
Withdrawal	17%	18%	21%	27%	13%	18%
Total Percent	100%	100%	100%	100%	100%	100%
Total Enrolled	53	51	81	77	76	82

Chabot Success Rates By Ethnicity and Semester Course: HLTH 51A



		Fa 2006	Sp 2007	Fa 2007	Sp 2008	Fa 2008	Sp 2009
African A	American						
	Success	77%	40%	43%	27%	33%	69%
	Non-Success	0%	20%	14%	18%	33%	23%
	Withdrawal	23%	40%	43%	55%	33%	8%
	Total Percent	100%	100%	100%	100%	100%	100%
	Total Enrolled	13	10	14	11	18	13
Asian							
	Success	88%	75%	60%	74%	86%	73%
	Non-Success	0%	17%	20%	5%	0%	7%
	Withdrawal	13%	8%	20%	21%	14%	20%
	Total Percent	100%	100%	100%	100%	100%	100%
	Total Enrolled	16	12	15	19	14	15
Filipino							
•	Success	79%	79%	88%	71%	78%	79%
	Non-Success	5%	7%	6%	7%	11%	7%
	Withdrawal	16%	14%	6%	21%	11%	14%
	Total Percent	100%	100%	100%		100%	
	Total Enrolled	19	14	17	14	18	14
Latino							
	Success	71%	64%	64%	57%	68%	59%
	Non-Success	21%	9%	7%	13%	23%	
	Withdrawal	7%	27%	29%	30%	9%	
	Total Percent	100%	100%	100%			
	Total Enrolled	14	11	28		22	
Middle E							
	Success	0%	0%	100%	0%	0%	0%
	Non-Success	0%	0%	0%			
	Withdrawal	0%		0%			
	Total Percent	0%	0%	100%		0%	
	Total Enrolled	0	0	1	0		
Native A		•		-	•	•	-
	Success	0%	0%	100%	0%	0%	0%
	Non-Success	0%	0%	0%	0%	0%	
	Withdrawal	0%	0%	0%	0%	0%	
		3 70	370	370	370	370	. 55 76

	Total Percent	0%	0%	100%	0%	0%	100%	
	Total Enrolled	0	0	1	0	0	1	
Pacific Is	slander							
	Success	67%	33%	50%	50%	0%	0%	
	Non-Success	0%	67%	25%	0%	100%	0%	
	Withdrawal	33%	0%	25%	50%	0%	100%	
	Total Percent	100%	100%	100%	100%	100%	100%	
	Total Enrolled	3	3	4	4	1	1	
White								
	Success	83%	90%	62%	86%	92%	71%	
	Non-Success	0%	0%	15%	0%	0%	21%	
	Withdrawal	17%	10%	23%	14%	8%	8%	
	Total Percent	100%	100%	100%	100%	100%	100%	
	Total Enrolled	12	10	13	14	12	24	