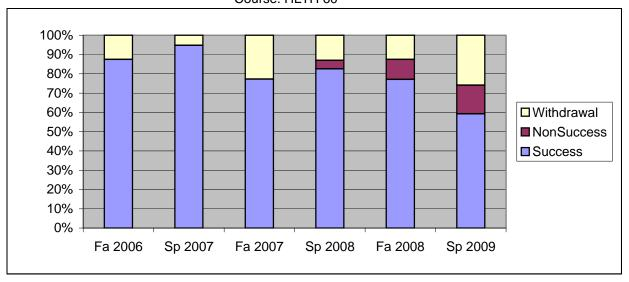
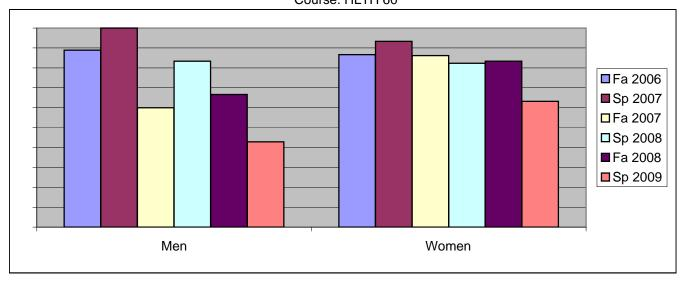
Chabot Success, Non-Success, and Withdrawal Rates By Semester Course: HLTH 60



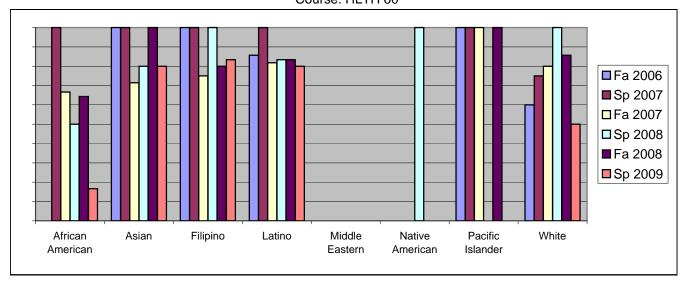
	Fa 2006	Sp 2007	Fa 2007	Sp 2008	Fa 2008	Sp 2009
Success	88%	95%	77%	83%	77%	59%
Non-Success	0%	0%	0%	4%	10%	15%
Withdrawal	13%	5%	23%	13%	13%	26%
Total Percent	100%	100%	100%	100%	100%	100%
Total Enrolled	24	19	44	23	48	27

Chabot Success Rates By Gender and Semester Course: HLTH 60



	Fa 2006	Sp 2007	Fa 2007	Sp 2008	Fa 2008	Sp 2009
Men		-		-		
Success	89%	100%	60%	83%	67%	43%
Non-Success	0%	0%	0%	0%	11%	29%
Withdrawal	11%	0%	40%	17%	22%	29%
Total Percent	100%	100%	100%	100%	100%	100%
Total Enrolled	9	4	15	6	18	7
Women						
Success	87%	93%	86%	82%	83%	63%
Non-Success	0%	0%	0%	6%	10%	11%
Withdrawal	13%	7%	14%	12%	7%	26%
Total Percent	100%	100%	100%	100%	100%	100%
Total Enrolled	15	15	29	17	30	19

Chabot Success Rates By Ethnicity and Semester Course: HLTH 60



		Fa 2006	Sp 2007	Fa 2007	Sp 2008	Fa 2008	Sp 2009
African A	merican						
	Success	0%	100%	67%	50%	64%	17%
	Non-Success	0%	0%	0%	0%	14%	17%
	Withdrawal	0%	0%	33%	50%	21%	67%
	Total Percent	0%	100%	100%	100%	100%	100%
	Total Enrolled	0	4	9	4	14	6
Asian							
	Success	100%	100%	71%	80%	100%	80%
	Non-Success	0%	0%	0%	20%	0%	0%
	Withdrawal	0%	0%	29%	0%	0%	20%
	Total Percent	100%	100%	100%	100%	100%	100%
	Total Enrolled	5	2	7	5	4	5
Filipino							
	Success	100%	100%	75%	100%	80%	83%
	Non-Success	0%	0%	0%	0%	20%	0%
	Withdrawal	0%	0%	25%	0%	0%	17%
	Total Percent	100%	100%	100%	100%	100%	100%
	Total Enrolled	5	2	4	2	5	6
Latino							
	Success	86%	100%	82%	83%	83%	80%
	Non-Success	0%	0%	0%	0%	8%	20%
	Withdrawal	14%	0%	18%	17%	8%	0%
	Total Percent	100%	100%	100%	100%	100%	100%
	Total Enrolled	7	4	11	6	12	5
Middle E	astern						
	Success	0%	0%	0%	0%	0%	0%
	Non-Success	0%	0%	0%	0%	0%	0%
	Withdrawal	0%	0%	0%	0%	0%	100%
	Total Percent	0%	0%	0%	0%	0%	100%
	Total Enrolled	0	0	0	0	0	1
Native A	merican						
	Success	0%	0%	0%	100%	0%	
	Non-Success	0%	0%	0%	0%	0%	0%
	Withdrawal	0%	0%	0%	0%	0%	0%

	Total Percent	0%	0%	0%	100%	0%	0%	
	Total Enrolled	0	0	0	1	0	0	
Pacific Is	slander							
	Success	100%	100%	100%	0%	100%	0%	
	Non-Success	0%	0%	0%	0%	0%	0%	
	Withdrawal	0%	0%	0%	0%	0%	0%	
	Total Percent	100%	100%	100%	0%	100%	0%	
	Total Enrolled	1	1	1	0	1	0	
White								
	Success	60%	75%	80%	100%	86%	50%	
	Success Non-Success	60% 0%	75% 0%	80% 0%	100% 0%	86% 14%	50% 50%	
	Non-Success	0%	0%	0%	0%	14%	50%	