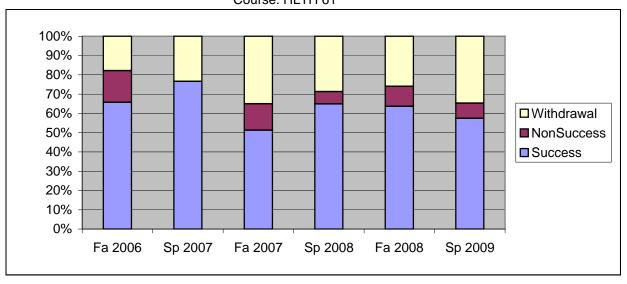
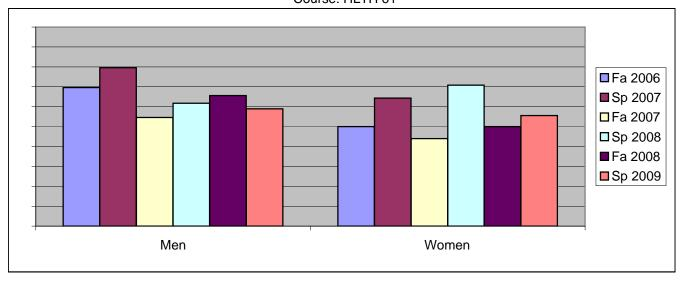
Chabot Success, Non-Success, and Withdrawal Rates By Semester Course: HLTH 61



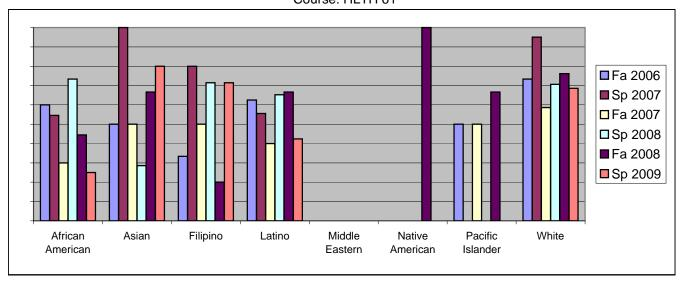
	Fa 2006	Sp 2007	Fa 2007	Sp 2008	Fa 2008	Sp 2009
Success	66%	77%	51%	65%	64%	57%
Non-Success	16%	0%	14%	6%	10%	8%
Withdrawal	18%	23%	35%	29%	26%	35%
Total Percent	100%	100%	100%	100%	100%	100%
Total Enrolled	73	64	80	94	77	101

Chabot Success Rates By Gender and Semester Course: HLTH 61



	Fa 2006	Sp 2007	Fa 2007	Sp 2008	Fa 2008	Sp 2009
Men		-		-		
Success	70%	80%	55%	62%	66%	59%
Non-Success	14%	0%	16%	6%	11%	11%
Withdrawal	16%	20%	29%	32%	23%	30%
Total Percent	100%	100%	100%	100%	100%	100%
Total Enrolled	56	49	55	68	61	73
Women						
Success	50%	64%	44%	71%	50%	56%
Non-Success	25%	0%	8%	8%	7%	0%
Withdrawal	25%	36%	48%	21%	43%	44%
Total Percent	100%	100%	100%	100%	100%	100%
Total Enrolled	16	14	25	24	14	27

Chabot Success Rates By Ethnicity and Semester Course: HLTH 61



		Fa 2006	Sp 2007	Fa 2007	Sp 2008	Fa 2008	Sp 2009
African A							
	Success	60%					
	Non-Success	20%		10%	0%		
	Withdrawal	20%		60%	27%		
	Total Percent	100%					
	Total Enrolled	5	11	10	15	9	8
Asian							
	Success	50%					
	Non-Success	50%					
	Withdrawal	0%	0%	33%	57%		
	Total Percent	100%		100%	100%	100%	100%
	Total Enrolled	2	2	6	7	6	5
Filipino							
	Success	33%	80%	50%	71%	20%	71%
	Non-Success	0%	0%	17%	14%	0%	0%
	Withdrawal	67%	20%	33%	14%	80%	29%
	Total Percent	100%	100%	100%	100%	100%	100%
	Total Enrolled	6	5	6	7	5	7
Latino							
	Success	63%	56%	40%	65%	67%	42%
	Non-Success	19%	0%	20%	4%	13%	9%
	Withdrawal	19%	44%	40%	30%	21%	48%
	Total Percent	100%	100%	100%	100%	100%	100%
	Total Enrolled	16	18	15	23	24	33
Middle Ea	astern						
	Success	0%	0%	0%	0%	0%	0%
	Non-Success	0%	0%	0%	0%	0%	0%
	Withdrawal	0%	0%	0%	0%	0%	0%
	Total Percent	0%	0%	0%	0%	0%	0%
	Total Enrolled	0	0	0	0	0	0
Native Ar	merican						
	Success	0%	0%	0%	0%	100%	0%
	Non-Success	0%	0%	0%	0%	0%	0%
	Withdrawal	0%	0%	0%	0%	0%	0%

	Total Percent	0%	0%	0%	0%	100%	0%	
	Total Enrolled	0	0	0	0	2	0	
Pacific Is	slander							
	Success	50%	0%	50%	0%	67%	0%	
	Non-Success	0%	0%	0%	67%	0%	50%	
	Withdrawal	50%	0%	50%	33%	33%	50%	
	Total Percent	100%	0%	100%	100%	100%	100%	
	Total Enrolled	2	0	2	3	3	2	
White	Total Enrolled	2	0	2	3	3	2	
White	Total Enrolled Success	2 73%	0 95%	2 59%	3 71%	3 76%	2 69%	
White		_	-	_	_	•	_	
White	Success	73%	95%	59%	71%	76%	69%	
White	Success Non-Success	73% 17%	95% 0%	59% 3%	71% 3%	76% 19%	69% 6%	