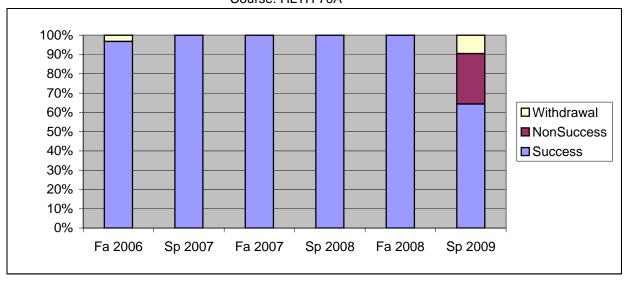
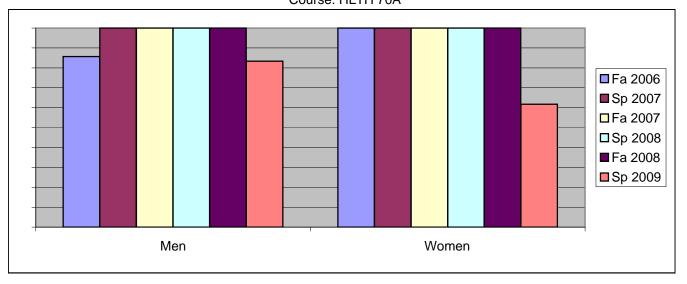
Chabot Success, Non-Success, and Withdrawal Rates By Semester Course: HLTH 70A



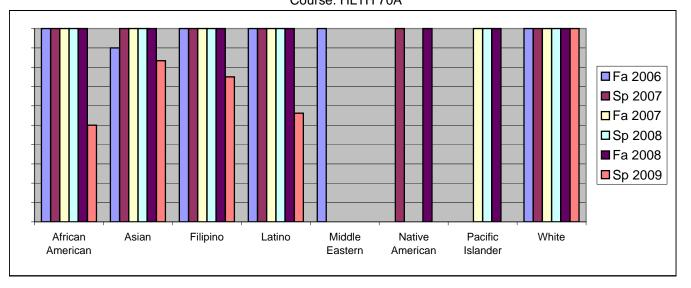
	Fa 2006	Sp 2007	Fa 2007	Sp 2008	Fa 2008	Sp 2009
Success	97%	100%	100%	100%	100%	64%
Non-Success	0%	0%	0%	0%	0%	26%
Withdrawal	3%	0%	0%	0%	0%	10%
Total Percent	100%	100%	100%	100%	100%	100%
Total Enrolled	31	27	28	28	29	42

Chabot Success Rates By Gender and Semester Course: HLTH 70A



	Fa 2006	Sp 2007	Fa 2007	Sp 2008	Fa 2008	Sp 2009
Men		•		·		
Success	86%	100%	100%	100%	100%	83%
Non-Success	0%	0%	0%	0%	0%	17%
Withdrawal	14%	0%	0%	0%	0%	0%
Total Percent	100%	100%	100%	100%	100%	100%
Total Enrolled	7	7	5	5	2	6
Women						
Success	100%	100%	100%	100%	100%	62%
Non-Success	0%	0%	0%	0%	0%	29%
Withdrawal	0%	0%	0%	0%	0%	9%
Total Percent	100%	100%	100%	100%	100%	100%
Total Enrolled	24	19	21	23	27	34

Chabot Success Rates By Ethnicity and Semester Course: HLTH 70A



		Fa 2006	Sp 2007	Fa 2007	Sp 2008	Fa 2008	Sp 2009
African A	American						
	Success	100%	100%	100%	100%	100%	50%
	Non-Success	0%	0%	0%	0%	0%	50%
	Withdrawal	0%	0%	0%	0%	0%	0%
	Total Percent	100%	100%	100%	100%	100%	100%
	Total Enrolled	3	5	2	1	1	4
Asian							
	Success	90%	100%	100%	100%	100%	83%
	Non-Success	0%	0%	0%	0%	0%	17%
	Withdrawal	10%	0%	0%	0%	0%	0%
	Total Percent	100%	100%	100%	100%	100%	100%
	Total Enrolled	10	7	6	4	6	6
Filipino							
	Success	100%	100%	100%	100%	100%	75%
	Non-Success	0%	0%	0%	0%	0%	0%
	Withdrawal	0%	0%	0%	0%	0%	25%
	Total Percent	100%	100%	100%	100%	100%	100%
	Total Enrolled	5	3	6	3	6	4
Latino							
	Success	100%	100%	100%	100%	100%	56%
	Non-Success	0%	0%	0%	0%	0%	38%
	Withdrawal	0%	0%	0%	0%	0%	6%
	Total Percent	100%	100%	100%	100%	100%	100%
	Total Enrolled	5	2	6	6	8	16
Middle Eastern							
	Success	100%	0%	0%	0%	0%	0%
	Non-Success	0%	0%	0%	0%	0%	0%
	Withdrawal	0%	0%	0%	0%	0%	0%
	Total Percent	100%	0%	0%	0%	0%	0%
	Total Enrolled	1	0	0	0	0	0
Native A	merican						
	Success	0%	100%				0%
	Non-Success	0%	0%		0%		0%
	Withdrawal	0%	0%	0%	0%	0%	0%

	Total Percent	0%	100%	0%	0%	100%	0%	
	Total Enrolled	C	2	0	0	1	0	
Pacific Is	slander							
	Success	0%	0%	100%	100%	100%	0%	
	Non-Success	0%	0%	0%	0%	0%	100%	
	Withdrawal	0%	0%	0%	0%	0%	0%	
	Total Percent	0%	0%	100%	100%	100%	100%	
	Total Enrolled	C	0	1	2	2	1	
White								
	Success	100%	100%	100%	100%	100%	100%	
	Non-Success	0%	0%	0%	0%	0%	0%	
	Withdrawal	0%	0%	0%	0%	0%	0%	
	Total Percent	100%	100%	100%	100%	100%	100%	
	Total Enrolled	5	5 5	3	8	3	5	