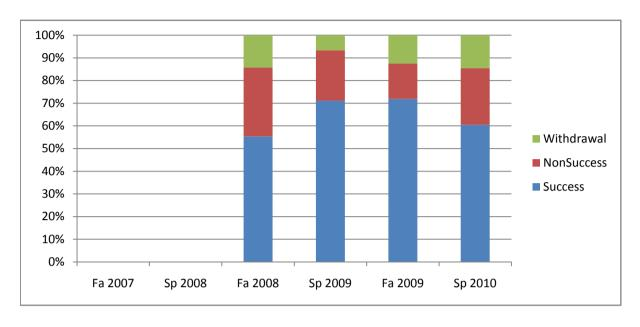
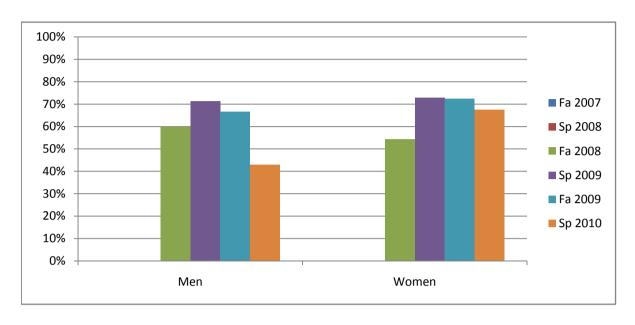
Chabot Success, Non-Success, and Withdrawal Rates By Semester Course: HLTH 16



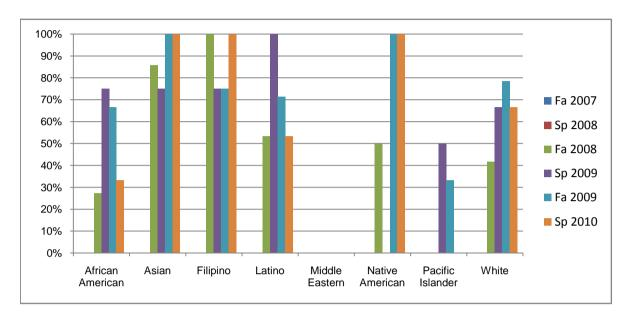
	Fa 2007	Sp 2008	Fa 2008	Sp 2009	Fa 2009	Sp 2010
Success	0%	0%	55%	71%	72%	60%
Non-Success	0%	0%	30%	22%	16%	25%
Withdrawal	0%	0%	14%	7%	13%	15%
Total Percent	0%	0%	100%	100%	100%	100%
Total Enrolled	0	0	56	45	64	48

Chabot Success Rates By Gender and Semester Course: HLTH 16



	Fa 2007	Sp 2008	Fa 2008	Sp 2009	Fa 2009	Sp 2010
Men		•		·		•
Success	0%	0%	60%	71%	67%	43%
Non-Success	0%	0%	30%	29%	33%	43%
Withdrawal	0%	0%	10%	0%	0%	14%
Total Percent	0%	0%	100%	100%	100%	100%
Total Enrolled	0	0	10	7	6	14
Women						
Success	0%	0%	54%	73%	72%	68%
Non-Success	0%	0%	30%	19%	14%	18%
Withdrawal	0%	0%	15%	8%	14%	15%
Total Percent	0%	0%	100%	100%	100%	100%
Total Enrolled	0	0	46	37	58	34

Chabot Success Rates By Ethnicity and Semester Course: HLTH 16



		Fa 2007	Sp 2008	Fa 2008	Sp 2009	Fa 2009	Sp 2010
African Ar	nerican						
	Success	0%	0%	27%	75%	67%	33%
	Non-Success	0%	0%	55%	13%	27%	58%
	Withdrawal	0%	0%	18%	13%	7%	8%
	Total Percent	0%	0%	100%	100%	100%	100%
	Total Enrolled	0	0	11	8	15	12
Asian							
	Success	0%	0%	86%	75%	100%	100%
	Non-Success	0%	0%	14%	25%	0%	0%
	Withdrawal	0%	0%	0%	0%	0%	0%
	Total Percent	0%	0%	100%	100%	100%	100%
	Total Enrolled	0	0	7	4	6	2
Filipino							
	Success	0%	0%	100%	75%	75%	100%
	Non-Success	0%	0%	0%	25%	0%	0%
	Withdrawal	0%	0%	0%	0%	25%	0%
	Total Percent	0%	0%	100%	100%	100%	100%
	Total Enrolled	0	0	6	4	4	3
Latino							
	Success	0%	0%	53%	100%	71%	53%
	Non-Success	0%	0%	20%	0%	14%	20%
	Withdrawal	0%	0%	27%	0%	14%	27%
	Total Percent	0%	0%	100%	100%	100%	100%
	Total Enrolled	0	0	15	6	14	15
Middle Ea	stern						
	Success	0%	0%	0%	0%	0%	0%
	Non-Success	0%	0%	0%	0%	0%	0%
	Withdrawal	0%	0%	0%	0%	0%	0%

	Total Percent	0%	0%	0%	0%	0%	0%
	Total Enrolled	0	0	0	0	0	0
Native A	merican						
	Success	0%	0%	50%	0%	100%	100%
	Non-Success	0%	0%	50%	0%	0%	0%
	Withdrawal	0%	0%	0%	0%	0%	0%
	Total Percent	0%	0%	100%	0%	100%	100%
	Total Enrolled	0	0	2	0	2	1
Pacific Is	slander						
	Success	0%	0%	0%	50%	33%	0%
	Non-Success	0%	0%	0%	50%	33%	0%
	Withdrawal	0%	0%	0%	0%	33%	0%
	Total Percent	0%	0%	0%	100%	100%	0%
	Total Enrolled	0	0	0	2	3	0
White							
	Success	0%	0%	42%	67%	79%	67%
	Non-Success	0%	0%	42%	27%	14%	11%
	Withdrawal	0%	0%	17%	7%	7%	22%
	Total Percent	0%	0%	100%	100%	100%	100%
	Total Enrolled	0	0	12	15	14	9