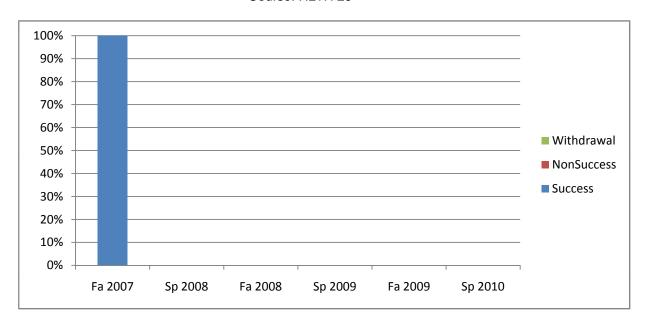
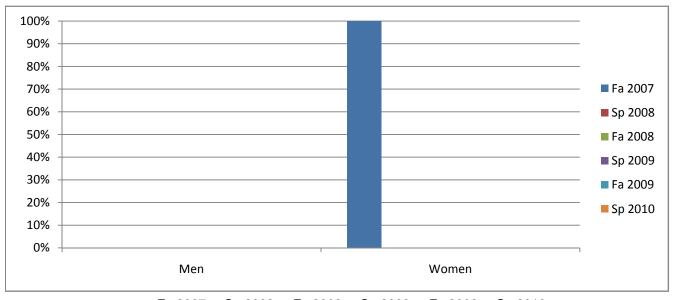
Chabot Success, Non-Success, and Withdrawal Rates By Semester Course: HLTH 29



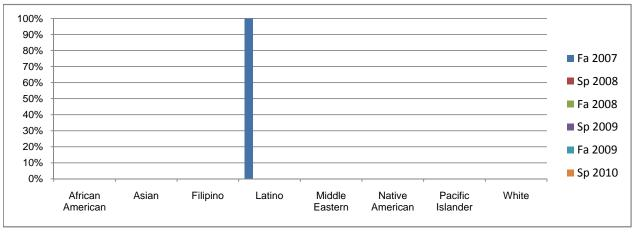
	Fa 2007	Sp 2008	Fa 2008	Sp 2009	Fa 2009	Sp 2010
Success	100%	0%	0%	0%	0%	0%
Non-Success	0%	0%	0%	0%	0%	0%
Withdrawal	0%	0%	0%	0%	0%	0%
Total Percent	100%	0%	0%	0%	0%	0%
Total Enrolled	2	0	0	0	0	0

Chabot Success Rates By Gender and Semester Course: HLTH 29



	Fa 2007	Sp 2008	Fa 2008	Sp 2009	Fa 2009	Sp 2010
Men						
Success	0%	0%	0%	0%	0%	0%
Non-Success	0%	0%	0%	0%	0%	0%
Withdrawal	0%	0%	0%	0%	0%	0%
Total Percent	0%	0%	0%	0%	0%	0%
Total Enrolled	0	0	0	0	0	0
Women						
Success	100%	0%	0%	0%	0%	0%
Non-Success	0%	0%	0%	0%	0%	0%
Withdrawal	0%	0%	0%	0%	0%	0%
Total Percent	100%	0%	0%	0%	0%	0%
Total Enrolled	2	0	0	0	0	0

Chabot Success Rates By Ethnicity and Semester Course: HLTH 29



		Fa 2007	Sp 2008	Fa 2008	Sp 2009	Fa 2009	Sp 2010
African Ameri							
5	Success	0%	0%	0%	0%	0%	0%
	Non-Success	0%	0%	0%	0%	0%	0%
	Nithdrawal	0%	0%	0%	0%	0%	0%
-	Total Percent	0%	0%	0%	0%	0%	0%
-	Total Enrolled	0	0	0	0	0	0
Asian							
	Success	0%	0%	0%	0%	0%	0%
1	Non-Success	0%	0%	0%	0%	0%	0%
1	Nithdrawal	0%	0%	0%	0%	0%	0%
-	Total Percent	0%	0%	0%	0%	0%	0%
-	Total Enrolled	0	0	0	0	0	0
ilipino							
•	Success	0%	0%	0%	0%	0%	0%
1	Non-Success	0%	0%	0%	0%	0%	0%
	Nithdrawal	0%	0%	0%	0%	0%	0%
	Total Percent	0%	0%	0%	0%	0%	0%
	Total Enrolled	0	0	0	0	0	0
_atino		· ·	•	•	•	•	·
	Success	100%	0%	0%	0%	0%	0%
	Non-Success	0%	0%	0%	0%	0%	0%
	Nithdrawal	0%	0%	0%	0%	0%	0%
	Total Percent	100%	0%	0%	0%	0%	0%
	Total Enrolled	2	0	0	0	0	0
liddle Easter		_	· ·	Ū	·	· ·	Ū
	Success	0%	0%	0%	0%	0%	0%
	Non-Success	0%	0%	0%	0%	0%	0%
	Nithdrawal	0%	0%	0%	0%	0%	0%
	Total Percent	0%	0%	0%	0%	0%	0%
	Total Enrolled	0 %	0	0%	0	0 %	0%
lative Americ		U	U	U	U	U	U
	Success	0%	0%	0%	0%	0%	0%
	Non-Success	0%	0% 0%	0% 0%	0%	0% 0%	0%
	Non-Success Withdrawal	0%	0% 0%	0% 0%	0% 0%	0% 0%	0%
	Total Percent	0%	0%	0%	0%	0%	0%
	Total Enrolled	0	0	0	0	0	0
Pacific Island		00/	00/	00/	00/	00/	00/
	Success	0%	0%	0%	0%	0%	0%
	Non-Success	0%	0%	0%	0%	0%	0%
	Withdrawal	0%	0%	0%	0%	0%	0%
	Total Percent	0%	0%	0%	0%	0%	0%
	Total Enrolled	0	0	0	0	0	0
Vhite	_						
	Success	0%	0%	0%	0%	0%	0%
	Non-Success	0%	0%	0%	0%	0%	0%
	Nithdrawal	0%	0%	0%	0%	0%	0%
	Total Percent	0%	0%	0%	0%	0%	0%
-	Total Enrolled	0	0	0	0	0	0