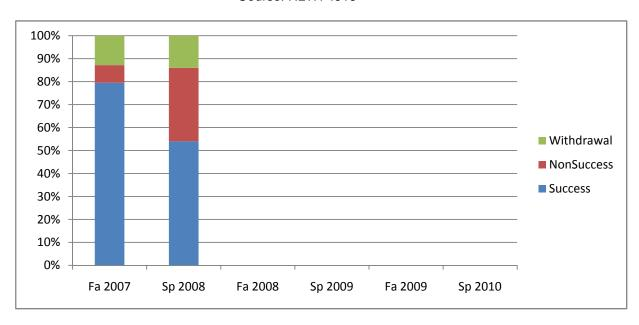
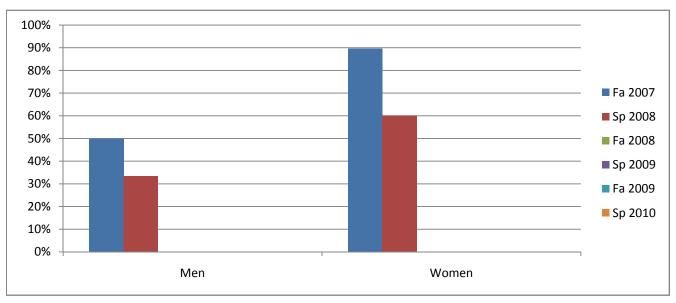
Chabot Success, Non-Success, and Withdrawal Rates By Semester Course: HLTH 4916



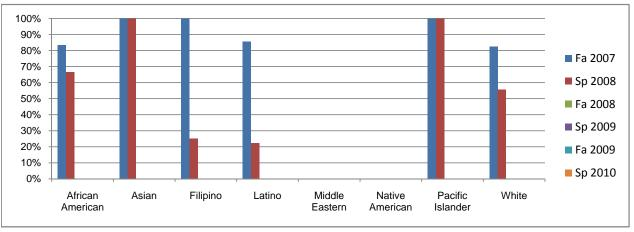
	Fa 2007	Sp 2008	Fa 2008	Sp 2009	Fa 2009	Sp 2010
Success	79%	54%	0%	0%	0%	0%
Non-Success	8%	32%	0%	0%	0%	0%
Withdrawal	13%	14%	0%	0%	0%	0%
Total Percent	100%	100%	0%	0%	0%	0%
Total Enrolled	39	50	0	0	0	0

Chabot Success Rates By Gender and Semester Course: HLTH 4916



	Fa 2007	Sp 2008	Fa 2008	Sp 2009	Fa 2009	Sp 2010
Men						
Success	50%	33%	0%	0%	0%	0%
Non-Success	30%	44%	0%	0%	0%	0%
Withdrawal	20%	22%	0%	0%	0%	0%
Total Percent	100%	100%	0%	0%	0%	0%
Total Enrolled	10	9	0	0	0	0
Women						
Success	90%	60%	0%	0%	0%	0%
Non-Success	0%	28%	0%	0%	0%	0%
Withdrawal	10%	13%	0%	0%	0%	0%
Total Percent	100%	100%	0%	0%	0%	0%
Total Enrolled	29	40	0	0	0	0

Chabot Success Rates By Ethnicity and Semester Course: HLTH 4916



A f		Fa 2007	Sp 2008	Fa 2008	Sp 2009	Fa 2009	Sp 2010
African A		000/	070/	00/	00/	00/	00/
	Success	83%	67%	0%	0%	0%	0%
	Non-Success	0%	25% 8%	0%	0% 0%	0% 0%	0% 0%
	Withdrawal	17%		0%			
	Total Percent	100%	100%	0%	0%	0%	0%
	Total Enrolled	6	12	0	0	0	0
Asian		4000/	1000/	00/	00/	00/	201
	Success	100%	100%	0%	0%	0%	0%
	Non-Success	0%	0%	0%	0%	0%	0%
	Withdrawal	0%	0%	0%	0%	0%	0%
	Total Percent	100%	100%	0%	0%	0%	0%
	Total Enrolled	3	1	0	0	0	0
Filipino	_						
	Success	100%	25%	0%	0%	0%	0%
	Non-Success	0%	25%	0%	0%	0%	0%
	Withdrawal	0%	50%	0%	0%	0%	0%
	Total Percent	100%	100%	0%	0%	0%	0%
	Total Enrolled	2	4	0	0	0	0
Latino							
	Success	86%	22%	0%	0%	0%	0%
	Non-Success	0%	56%	0%	0%	0%	0%
	Withdrawal	14%	22%	0%	0%	0%	0%
	Total Percent	100%	100%	0%	0%	0%	0%
	Total Enrolled	7	9	0	0	0	0
Middle Ea	stern						
	Success	0%	0%	0%	0%	0%	0%
	Non-Success	0%	0%	0%	0%	0%	0%
	Withdrawal	0%	0%	0%	0%	0%	0%
	Total Percent	0%	0%	0%	0%	0%	0%
	Total Enrolled	0	0	0	0	0	0
Native An	nerican						
	Success	0%	0%	0%	0%	0%	0%
	Non-Success	100%	0%	0%	0%	0%	0%
	Withdrawal	0%	0%	0%	0%	0%	0%
	Total Percent	100%	0%	0%	0%	0%	0%
	Total Enrolled	1	0	0	0	0	0
Pacific Isl	ander						
	Success	100%	100%	0%	0%	0%	0%
	Non-Success	0%	0%	0%	0%	0%	0%
	Withdrawal	0%	0%	0%	0%	0%	0%
	Total Percent	100%	100%	0%	0%	0%	0%
	Total Enrolled	1	1	0	0	0	0
White							
	Success	82%	56%	0%	0%	0%	0%
	Non-Success	6%	33%	0%	0%	0%	0%
	Withdrawal	12%	11%	0%	0%	0%	0%
	Total Percent	100%	100%	0%	0%	0%	0%
	Total Enrolled	17	18	0	0	0	0