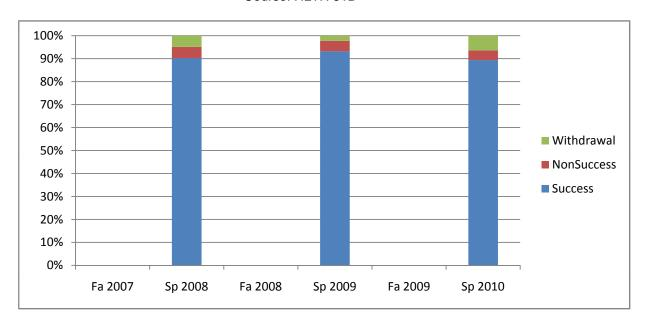
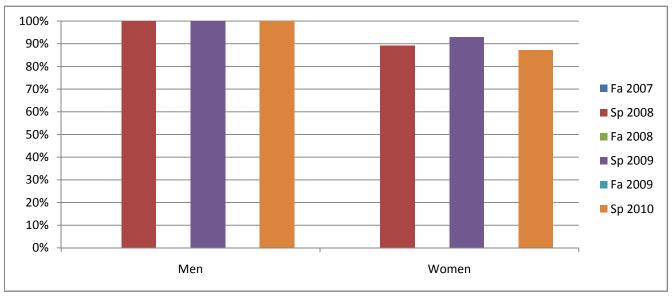
Chabot Success, Non-Success, and Withdrawal Rates By Semester Course: HLTH 51B



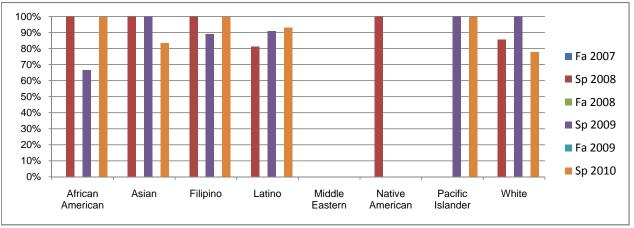
	Fa 2007	Sp 2008	Fa 2008	Sp 2009	Fa 2009	Sp 2010
Success	0%	90%	0%	93%	0%	89%
Non-Success	0%	5%	0%	5%	0%	4%
Withdrawal	0%	5%	0%	2%	0%	6%
Total Percent	0%	100%	0%	100%	0%	100%
Total Enrolled	0	41	0	44	0	47

Chabot Success Rates By Gender and Semester Course: HLTH 51B



	Fa 2007	Sp 2008	Fa 2008	Sp 2009	Fa 2009	Sp 2010
Men						
Success	0%	100%	0%	100%	0%	100%
Non-Success	0%	0%	0%	0%	0%	0%
Withdrawal	0%	0%	0%	0%	0%	0%
Total Percent	0%	100%	0%	100%	0%	100%
Total Enrolled	0	3	0	1	0	6
Women						
Success	0%	89%	0%	93%	0%	87%
Non-Success	0%	5%	0%	5%	0%	5%
Withdrawal	0%	5%	0%	2%	0%	8%
Total Percent	0%	100%	0%	100%	0%	100%
Total Enrolled	0	37	0	42	0	39

Chabot Success Rates By Ethnicity and Semester Course: HLTH 51B



		Fa 2007	Sp 2008	Fa 2008	Sp 2009	Fa 2009	Sp 2010
African A		201	1000/	00/	0=0/	201	4000/
	Success	0%	100%	0%	67%	0%	100%
	Non-Success	0%	0%	0%	33%	0%	0%
	Withdrawal	0%	0%	0%	0%	0%	0%
	Total Percent	0%	100%	0%	100%	0%	100%
	Total Enrolled	0	3	0	3	0	8
Asian							
	Success	0%	100%	0%	100%	0%	83%
	Non-Success	0%	0%	0%	0%	0%	0%
	Withdrawal	0%	0%	0%	0%	0%	17%
	Total Percent	0%	100%	0%	100%	0%	100%
	Total Enrolled	0	6	0	9	0	6
Filipino							
	Success	0%	100%	0%	89%	0%	100%
	Non-Success	0%	0%	0%	11%	0%	0%
	Withdrawal	0%	0%	0%	0%	0%	0%
	Total Percent	0%	100%	0%	100%	0%	100%
	Total Enrolled	0	5	0	9	0	3
Latino							
	Success	0%	81%	0%	91%	0%	93%
	Non-Success	0%	6%	0%	0%	0%	0%
	Withdrawal	0%	13%	0%	9%	0%	7%
	Total Percent	0%	100%	0%	100%	0%	100%
	Total Enrolled	0	16	0	11	0	14
Middle Ea	astern	-				_	
	Success	0%	0%	0%	0%	0%	0%
	Non-Success	0%	0%	0%	0%	0%	0%
	Withdrawal	0%	0%	0%	0%	0%	0%
	Total Percent	0%	0%	0%	0%	0%	0%
	Total Enrolled	0	0	0	0	0	0
Native An		·	•	•	•	•	•
	Success	0%	100%	0%	0%	0%	0%
	Non-Success	0%	0%	0%	0%	0%	0%
	Withdrawal	0%	0%	0%	0%	0%	0%
	Total Percent	0%	100%	0%	0%	0%	0%
	Total Enrolled	0	100%	0	0	0	0
Pacific Is		U	•	U	U	U	U
r acilic is	Success	0%	0%	0%	100%	0%	100%
	Non-Success	0%	0%	0%	0%	0%	0%
	Withdrawal	0%	0%	0%	0%	0%	0%
	Total Percent	0%	0%		100%	0%	100%
	Total Percent Total Enrolled	0% 0	0% 0	0% 0	100%	0% 0	100% 2
VA/II- ! 4 -	rotal Enrolled	U	U	U	1	U	2
White	Cusasa	00/	000/	001	4000/	00/	700/
	Success	0%	86%	0%	100%	0%	78%
	Non-Success	0%	14%	0%	0%	0%	22%
	Withdrawal	0%	0%	0%	0%	0%	0%
	Total Percent	0%	100%	0%	100%	0%	100%
	Total Enrolled	0	7	0	8	0	9