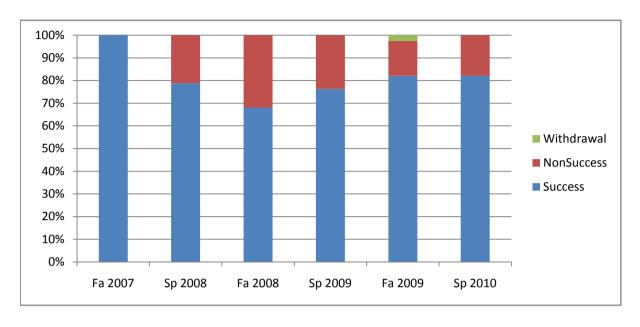
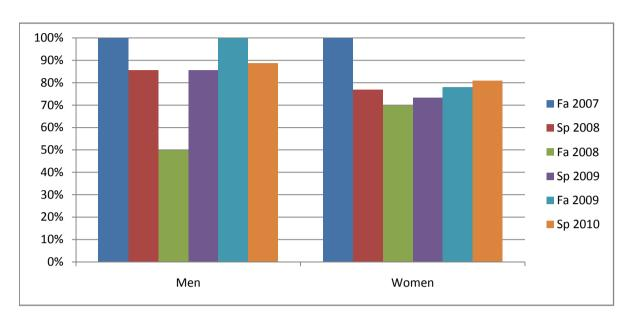
Chabot Success, Non-Success, and Withdrawal Rates By Semester Course: HLTH 70B



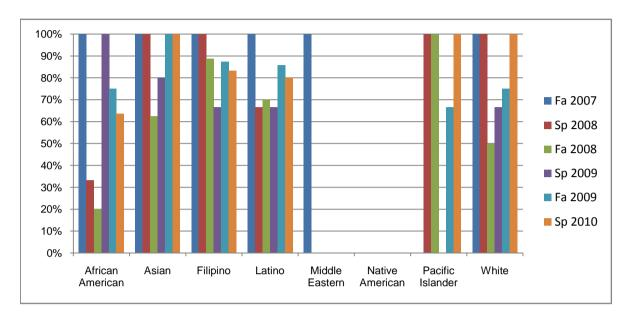
	Fa 2007	Sp 2008	Fa 2008	Sp 2009	Fa 2009	Sp 2010
Success	100%	79%	68%	76%	82%	82%
Non-Success	0%	21%	32%	24%	15%	18%
Withdrawal	0%	0%	0%	0%	3%	0%
Total Percent	100%	100%	100%	100%	100%	100%
Total Enrolled	23	33	47	38	39	56

Chabot Success Rates By Gender and Semester Course: HLTH 70B



	Fa 2007	Sp 2008	Fa 2008	Sp 2009	Fa 2009	Sp 2010
Men		•		•		·
Success	100%	86%	50%	86%	100%	89%
Non-Success	0%	14%	50%	14%	0%	11%
Withdrawal	0%	0%	0%	0%	0%	0%
Total Percent	100%	100%	100%	100%	100%	100%
Total Enrolled	3	7	4	7	6	9
Women						
Success	100%	77%	70%	73%	78%	81%
Non-Success	0%	23%	30%	27%	19%	19%
Withdrawal	0%	0%	0%	0%	3%	0%
Total Percent	100%	100%	100%	100%	100%	100%
Total Enrolled	17	26	43	30	32	47

Chabot Success Rates By Ethnicity and Semester Course: HLTH 70B



	Fa 2007	Sp 2008	Fa 2008	Sp 2009	Fa 2009	Sp 2010
African American		•		•		-
Success	100%	33%	20%	100%	75%	64%
Non-Success	0%	67%	80%	0%	25%	36%
Withdrawal	0%	0%	0%	0%	0%	0%
Total Percent	100%	100%	100%	100%	100%	100%
Total Enrolled	3	3	5	1	4	11
Asian						
Success	100%	100%	63%	80%	100%	100%
Non-Success	0%	0%	38%	20%	0%	0%
Withdrawal	0%	0%	0%	0%	0%	0%
Total Percent	100%	100%	100%	100%	100%	100%
Total Enrolled	8	4	8	10	8	9
Filipino						
Success	100%	100%	89%	67%	88%	83%
Non-Success	0%	0%	11%	33%	0%	17%
Withdrawal	0%	0%	0%	0%	13%	0%
Total Percent	100%	100%	100%	100%	100%	100%
Total Enrolled	1	2	9	3	8	6
Latino						
Success	100%	67%	70%	67%	86%	80%
Non-Success	0%		30%	33%	14%	20%
Withdrawal	0%	0%	0%	0%	0%	0%
Total Percent	100%	100%	100%	100%	100%	100%
Total Enrolled	6	9	10	12	7	15
Middle Eastern						
Success	100%	0%				
Non-Success	0%		0%	0%		0%
Withdrawal	0%	0%	0%	0%	0%	0%

	Total Percent	100%	0%	0%	0%	0%	0%
	Total Enrolled	1	0	0	0	0	0
Native A	merican						
	Success	0%	0%	0%	0%	0%	0%
	Non-Success	0%	0%	0%	0%	0%	0%
	Withdrawal	0%	0%	0%	0%	0%	0%
	Total Percent	0%	0%	0%	0%	0%	0%
	Total Enrolled	0	0	0	0	0	0
Pacific Is	lander						
	Success	0%	100%	100%	0%	67%	100%
	Non-Success	0%	0%	0%	0%	33%	0%
	Withdrawal	0%	0%	0%	0%	0%	0%
	Total Percent	0%	100%	100%	0%	100%	100%
	Total Enrolled	0	1	3	0	3	1
White							
	Success	100%	100%	50%	67%	75%	100%
	Non-Success	0%	0%	50%	33%	25%	0%
	Withdrawal	0%	0%	0%	0%	0%	0%
	Total Percent	100%	100%	100%	100%	100%	100%
	Total Enrolled	2	9	8	6	8	11