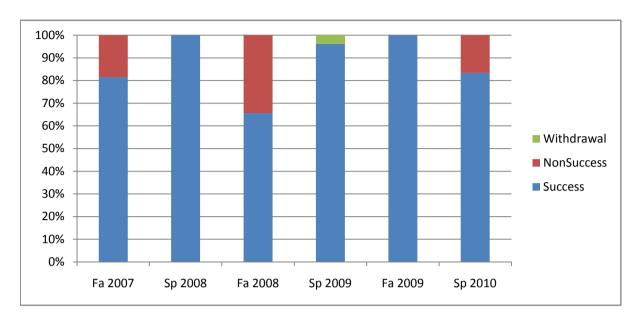
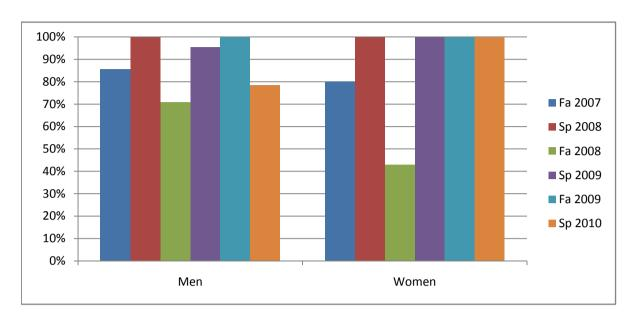
Chabot Success, Non-Success, and Withdrawal Rates By Semester Course: HLTH 83



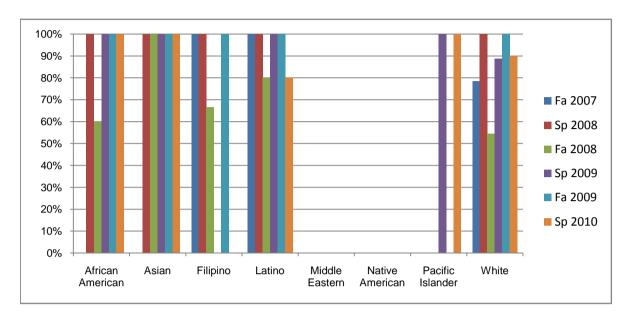
	Fa 2007	Sp 2008	Fa 2008	Sp 2009	Fa 2009	Sp 2010
Success	81%	100%	66%	96%	100%	83%
Non-Success	19%	0%	34%	0%	0%	17%
Withdrawal	0%	0%	0%	4%	0%	0%
Total Percent	100%	100%	100%	100%	100%	100%
Total Enrolled	27	28	32	26	30	42

Chabot Success Rates By Gender and Semester Course: HLTH 83



	Fa 2007	Sp 2008	Fa 2008	Sp 2009	Fa 2009	Sp 2010
Men		•		·		
Success	86%	100%	71%	95%	100%	79%
Non-Success	14%	0%	29%	0%	0%	21%
Withdrawal	0%	0%	0%	5%	0%	0%
Total Percent	100%	100%	100%	100%	100%	100%
Total Enrolled	21	23	24	22	23	28
Women						
Success	80%	100%	43%	100%	100%	100%
Non-Success	20%	0%	57%	0%	0%	0%
Withdrawal	0%	0%	0%	0%	0%	0%
Total Percent	100%	100%	100%	100%	100%	100%
Total Enrolled	5	5	7	2	7	12

Chabot Success Rates By Ethnicity and Semester Course: HLTH 83



		Fa 2007	Sp 2008	Fa 2008	Sp 2009	Fa 2009	Sp 2010
African Ar	merican						
	Success	0%	100%	60%	100%	100%	100%
	Non-Success	0%	0%	40%	0%	0%	0%
	Withdrawal	0%	0%	0%	0%	0%	0%
	Total Percent	0%	100%	100%	100%	100%	100%
	Total Enrolled	0	2	5	3	2	2
Asian							
	Success	0%	100%	100%	100%	100%	100%
	Non-Success	0%	0%	0%	0%	0%	0%
	Withdrawal	0%	0%	0%	0%	0%	0%
	Total Percent	0%	100%	100%	100%	100%	100%
	Total Enrolled	0	3	2	1	3	5
Filipino							
	Success	100%	100%	67%	0%	100%	0%
	Non-Success	0%	0%	33%	0%	0%	100%
	Withdrawal	0%	0%	0%	0%	0%	0%
	Total Percent	100%	100%	100%	0%	100%	100%
	Total Enrolled	1	1	3	0	1	1
Latino							
	Success	100%	100%	80%		100%	80%
	Non-Success	0%	0%			0%	20%
	Withdrawal	0%	0%			0%	
	Total Percent	100%	100%	100%	100%	100%	100%
	Total Enrolled	7	2	5	7	8	10
Middle Ea	stern						
	Success	0%	0%				
	Non-Success	0%	0%	0%	0%	0%	0%
	Withdrawal	0%	0%	0%	0%	0%	0%

	Total Percent	0%	0%	0%	0%	0%	0%
	Total Enrolled	0	0	0	0	0	0
Native A	merican						
	Success	0%	0%	0%	0%	0%	0%
	Non-Success	0%	0%	0%	0%	0%	0%
	Withdrawal	0%	0%	0%	0%	0%	0%
	Total Percent	0%	0%	0%	0%	0%	0%
	Total Enrolled	0	0	0	0	0	0
Pacific Is	slander						
	Success	0%	0%	0%	100%	0%	100%
	Non-Success	0%	0%	0%	0%	0%	0%
	Withdrawal	0%	0%	0%	0%	0%	0%
	Total Percent	0%	0%	0%	100%	0%	100%
	Total Enrolled	0	0	0	1	0	1
White							
	Success	79%	100%	55%	89%	100%	90%
	Non-Success	21%	0%	45%	0%	0%	10%
	Withdrawal	0%	0%	0%	11%	0%	0%
	Total Percent	100%	100%	100%	100%	100%	100%
	Total Enrolled	14	15	11	9	12	20