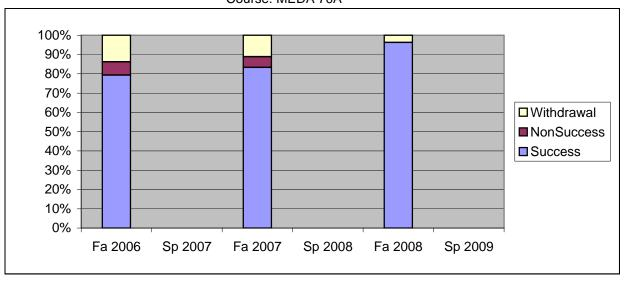
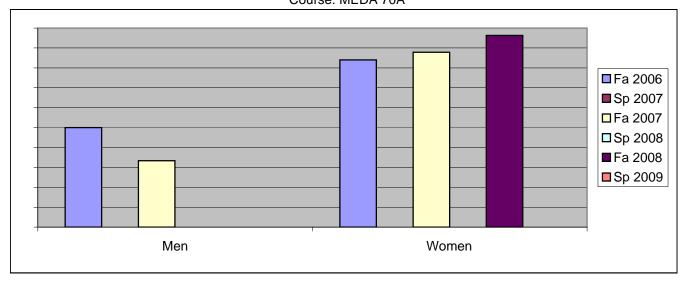
Chabot Success, Non-Success, and Withdrawal Rates By Semester Course: MEDA 70A



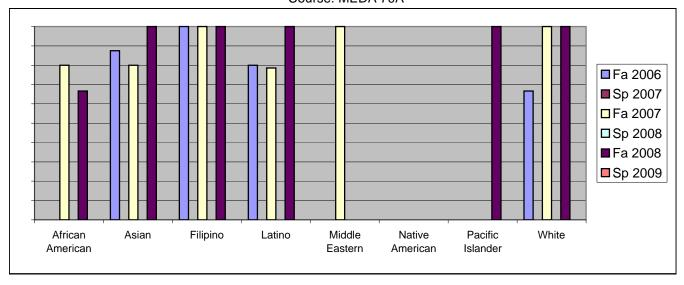
	Fa 2006	Sp 2007	Fa 2007	Sp 2008	Fa 2008	Sp 2009
Success	79%	0%	83%	0%	96%	0%
Non-Success	7%	0%	6%	0%	0%	0%
Withdrawal	14%	0%	11%	0%	4%	0%
Total Percent	100%	0%	100%	0%	100%	0%
Total Enrolled	29	0	36	0	27	0

Chabot Success Rates By Gender and Semester Course: MEDA 70A



	Fa 2006	Sp 2007	Fa 2007	Sp 2008	Fa 2008	Sp 2009
Men		•		·		•
Success	50%	0%	33%	0%	0%	0%
Non-Success	0%	0%	33%	0%	0%	0%
Withdrawal	50%	0%	33%	0%	0%	0%
Total Percent	100%	0%	100%	0%	0%	0%
Total Enrolled	4	0	3	0	0	0
Women						
Success	84%	0%	88%	0%	96%	0%
Non-Success	8%	0%	3%	0%	0%	0%
Withdrawal	8%	0%	9%	0%	4%	0%
Total Percent	100%	0%	100%	0%	100%	0%
Total Enrolled	25	0	33	0	27	0

Chabot Success Rates By Ethnicity and Semester Course: MEDA 70A



		Fa 2006	Sp 2007	Fa 2007	Sp 2008	Fa 2008	Sp 2009
African A	merican						
	Success	0%	0%	80%	0%	67%	0%
	Non-Success	0%	0%	0%	0%	0%	0%
	Withdrawal	0%	0%	20%	0%	33%	0%
	Total Percent	0%	0%	100%	0%	100%	0%
	Total Enrolled	0	0	5	0	3	0
Asian							
	Success	88%	0%	80%	0%	100%	0%
	Non-Success	0%	0%	0%	0%	0%	0%
	Withdrawal	13%	0%	20%	0%	0%	0%
	Total Percent	100%	0%	100%	0%	100%	0%
	Total Enrolled	8	0	5	0	4	0
Filipino							
	Success	100%	0%	100%	0%	100%	0%
	Non-Success	0%	0%	0%	0%	0%	0%
	Withdrawal	0%	0%	0%	0%	0%	0%
	Total Percent	100%	0%	100%	0%	100%	0%
	Total Enrolled	3	0	3	0	2	0
Latino							
	Success	80%	0%	79%	0%	100%	0%
	Non-Success	20%	0%	7%	0%	0%	0%
	Withdrawal	0%	0%	14%	0%	0%	0%
	Total Percent	100%	0%	100%	0%	100%	0%
	Total Enrolled	10	0	14	0	9	0
Middle Eastern							
	Success	0%	0%	100%	0%	0%	0%
	Non-Success	0%	0%	0%	0%	0%	0%
	Withdrawal	100%	0%	0%	0%	0%	0%

	Total Percent	100%	0%	100%	0%	0%	0%
	Total Enrolled	1	0	1	0	0	0
Native A	merican						
	Success	0%	0%	0%	0%	0%	0%
	Non-Success	0%	0%	0%	0%	0%	0%
	Withdrawal	0%	0%	0%	0%	0%	0%
	Total Percent	0%	0%	0%	0%	0%	0%
	Total Enrolled	0	0	0	0	0	0
Pacific Is	slander						
	Success	0%	0%	0%	0%	100%	0%
	Non-Success	0%	0%	0%	0%	0%	0%
	Withdrawal	0%	0%	0%	0%	0%	0%
	Total Percent	0%	0%	0%	0%	100%	0%
	Total Enrolled	0	0	0	0	1	0
White							
	Success	67%	0%	100%	0%	100%	0%
	Non-Success	0%	0%	0%	0%	0%	0%
	Withdrawal	33%	0%	0%	0%	0%	0%
	Total Percent	100%	0%	100%	0%	100%	0%
	Total Enrolled	6	0	6	0	8	0