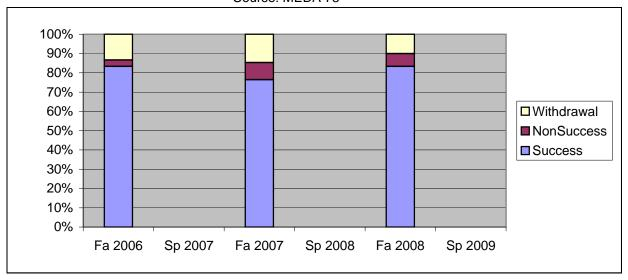
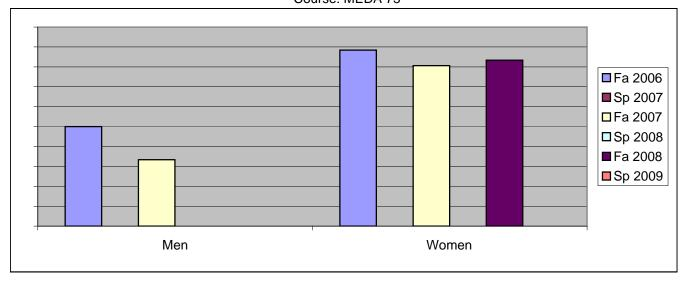
Chabot Success, Non-Success, and Withdrawal Rates By Semester Course: MEDA 75



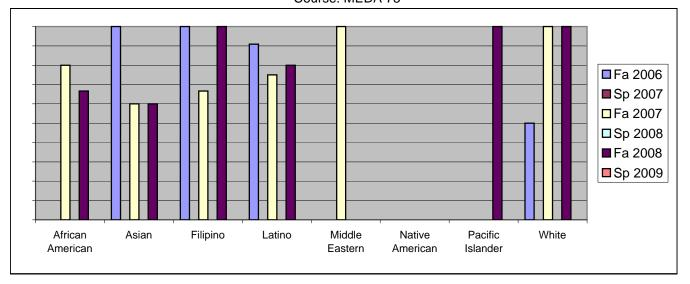
	Fa 2006	Sp 2007	Fa 2007	Sp 2008	Fa 2008	Sp 2009
Success	83%	0%	76%	0%	83%	0%
Non-Success	3%	0%	9%	0%	7%	0%
Withdrawal	13%	0%	15%	0%	10%	0%
Total Percent	100%	0%	100%	0%	100%	0%
Total Enrolled	30	0	34	0	30	0

Chabot Success Rates By Gender and Semester Course: MEDA 75



	Fa 2006	Sp 2007	Fa 2007	Sp 2008	Fa 2008	Sp 2009
Men		•		•		•
Success	50%	0%	33%	0%	0%	0%
Non-Success	0%	0%	33%	0%	0%	0%
Withdrawal	50%	0%	33%	0%	0%	0%
Total Percent	100%	0%	100%	0%	0%	0%
Total Enrolled	4	0	3	0	0	0
Women						
Success	88%	0%	81%	0%	83%	0%
Non-Success	4%	0%	6%	0%	7%	0%
Withdrawal	8%	0%	13%	0%	10%	0%
Total Percent	100%	0%	100%	0%	100%	0%
Total Enrolled	26	0	31	0	30	0

Chabot Success Rates By Ethnicity and Semester Course: MEDA 75



		Fa 2006	Sp 2007	Fa 2007	Sp 2008	Fa 2008	Sp 2009
African A	merican						
	Success	0%	0%		0%		
	Non-Success	0%	0%		0%		0%
	Withdrawal	0%	0%		0%		0%
	Total Percent	0%			0%		0%
	Total Enrolled	0	0	5	0	3	0
Asian							
	Success	100%	0%		0%		
	Non-Success	0%	0%	0%	0%	20%	0%
	Withdrawal	0%	0%		0%		0%
	Total Percent	100%	0%		0%		
	Total Enrolled	8	0	5	0	5	0
Filipino							
	Success	100%	0%	67%	0%	100%	0%
	Non-Success	0%	0%	33%	0%	0%	0%
	Withdrawal	0%	0%	0%	0%	0%	0%
	Total Percent	100%	0%	100%	0%	100%	0%
	Total Enrolled	3	0	3	0	3	0
Latino							
	Success	91%	0%	75%	0%	80%	0%
	Non-Success	9%	0%	8%	0%	10%	0%
	Withdrawal	0%	0%	17%	0%	10%	0%
	Total Percent	100%	0%	100%	0%	100%	0%
	Total Enrolled	11	0	12	0	10	0
Middle Eastern							
	Success	0%	0%	100%	0%	0%	0%
	Non-Success	0%	0%	0%	0%	0%	0%
	Withdrawal	100%	0%	0%	0%	0%	0%
	Total Percent	100%	0%	100%	0%	0%	0%
	Total Enrolled	1	0	1	0	0	0
Native American							
	Success	0%	0%	0%	0%	0%	0%
	Non-Success	0%	0%	0%	0%	0%	0%
	Withdrawal	0%	0%	0%	0%	0%	0%

	Total Percent	0%	0%	0%	0%	0%	0%
	Total Enrolled	0	0	0	0	0	0
Pacific I	slander						
	Success	0%	0%	0%	0%	100%	0%
	Non-Success	0%	0%	0%	0%	0%	0%
	Withdrawal	0%	0%	0%	0%	0%	0%
	Total Percent	0%	0%	0%	0%	100%	0%
	Total Enrolled	0	0	0	0	1	0
White							
	Success	50%	0%	100%	0%	100%	0%
	Non-Success	0%	0%	0%	0%	0%	0%
	Withdrawal	50%	0%	0%	0%	0%	0%
	Total Percent	100%	0%	100%	0%	100%	0%
	Total Enrolled	6	0	6	0	8	0