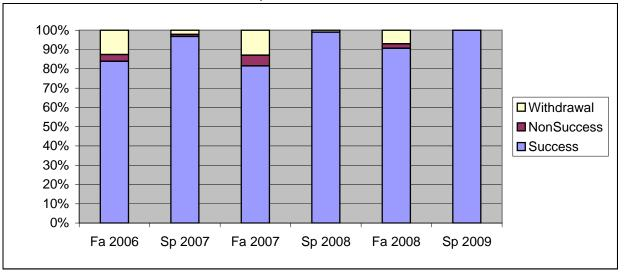
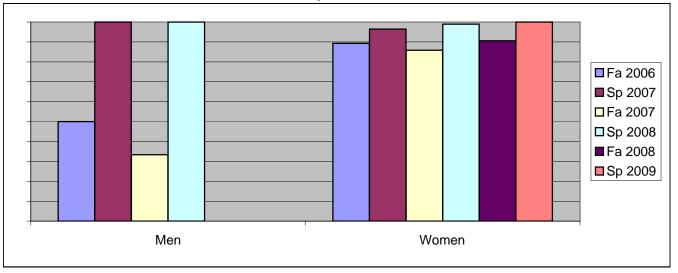
Chabot Success, Non-Success, and Withdrawal Rates By Semester Discipline: MEDA



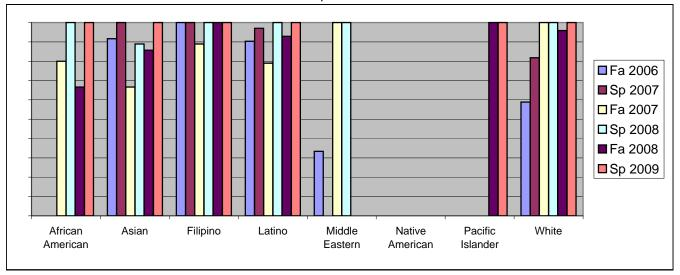
	Fa 2006	Sp 2007	Fa 2007	Sp 2008	Fa 2008	Sp 2009
Success	84%	97%	81%	99%	91%	100%
Non-Success	3%	1%	6%	0%	2%	0%
Withdrawal	13%	2%	13%	1%	7%	0%
Total Percent	100%	100%	100%	100%	100%	100%
Total Enrolled	87	92	108	103	85	102

Chabot Success Rates By Gender and Semester Discipline: MEDA



	Fa 2006	Sp 2007	Fa 2007	Sp 2008	Fa 2008	Sp 2009
Men						
Success	50%	100%	33%	100%	0%	0%
Non-Success	0%	0%	33%	0%	0%	0%
Withdrawal	50%	0%	33%	0%	0%	0%
Total Percent	100%	100%	100%	100%	0%	0%
Total Enrolled	12	8	9	4	0	0
Women						
Success	89%	96%	86%	99%	91%	100%
Non-Success	4%	1%	3%	0%	2%	0%
Withdrawal	7%	2%	11%	1%	7%	0%
Total Percent	100%	100%	100%	100%	100%	100%
Total Enrolled	75	84	99	99	85	102

Chabot Success Rates By Ethnicity and Semester Discipline: MEDA



		Fa 2006	Sp 2007	Fa 2007	Sp 2008	Fa 2008	Sp 2009
African American							
	Success	0%	0%	80%	100%	67%	100%
	Non-Success	0%	0%	0%	0%	0%	0%
	Withdrawal	0%	0%	20%	0%	33%	0%
	Total Percent	0%	0%	100%	100%	100%	100%
	Total Enrolled	0	0	15	16	9	8
Asian							
	Success	92%	100%	67%	89%	86%	100%
	Non-Success	0%	0%	0%	0%	7%	0%
	Withdrawal	8%	0%	33%	11%	7%	0%
	Total Percent	100%	100%	100%	100%	100%	100%
	Total Enrolled	24	31	15	9	14	14
Filipino							
•	Success	100%	100%	89%	100%	100%	100%
	Non-Success	0%	0%	11%	0%	0%	0%
	Withdrawal	0%	0%	0%	0%	0%	0%
	Total Percent	100%	100%	100%	100%	100%	100%
	Total Enrolled	9	12	9	9	7	11
Latino							
	Success	90%	97%	79%	100%	93%	100%
	Non-Success	10%	0%	5%	0%	4%	0%
	Withdrawal	0%	3%	16%	0%	4%	0%
	Total Percent	100%	100%	100%	100%	100%	100%
	Total Enrolled	31	34	38	39	28	31
Middle Ea	astern						
	Success	33%	0%	100%	100%	0%	0%
	Non-Success	0%	0%	0%	0%	0%	0%
	Withdrawal	67%	0%	0%	0%	0%	0%

	Total Percent	100%	0%	100%	100%	0%	0%
	Total Enrolled	3	0	3	4	0	0
Native A	merican						
	Success	0%	0%	0%	0%	0%	0%
	Non-Success	0%	0%	0%	0%	0%	0%
	Withdrawal	0%	0%	0%	0%	0%	0%
	Total Percent	0%	0%	0%	0%	0%	0%
	Total Enrolled	0	0	0	0	0	0
Pacific Is	slander						
	Success	0%	0%	0%	0%	100%	100%
	Non-Success	0%	0%	0%	0%	0%	0%
	Withdrawal	0%	0%	0%	0%	0%	0%
	Total Percent	0%	0%	0%	0%	100%	100%
	Total Enrolled	0	0	0	0	3	4
White							
	Success	59%	82%	100%	100%	96%	100%
	Non-Success	0%	9%	0%	0%	0%	0%
	Withdrawal	41%	9%	0%	0%	4%	0%
	Total Percent	100%	100%	100%	100%	100%	100%
	Total Enrolled	17	11	22	22	24	34