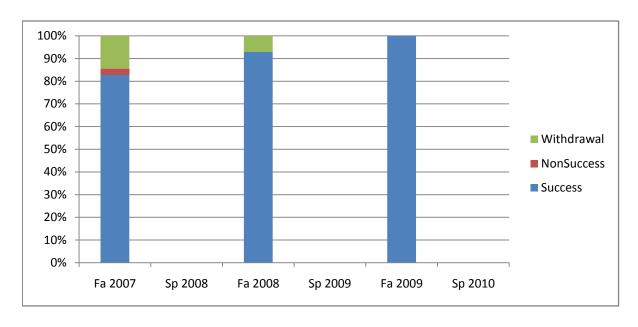
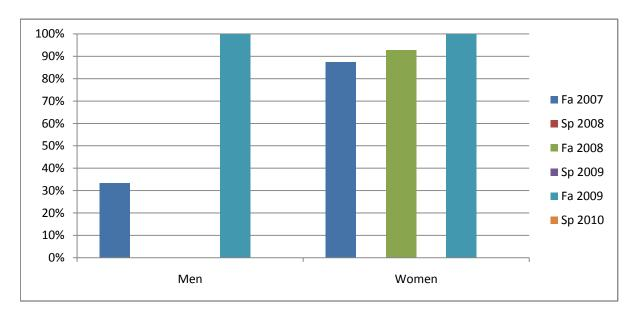
Chabot Success, Non-Success, and Withdrawal Rates By Semester Course: MEDA 71A



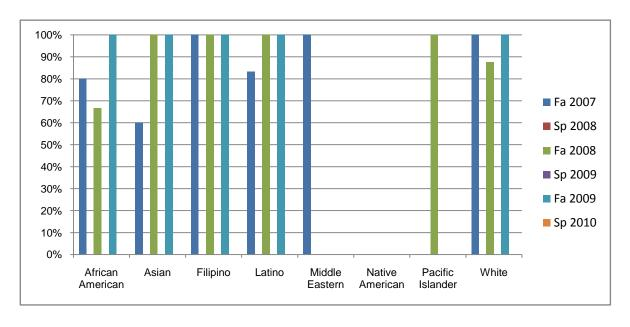
	Fa 2007	Sp 2008	Fa 2008	Sp 2009	Fa 2009	Sp 2010
Success	83%	0%	93%	0%	100%	0%
Non-Success	3%	0%	0%	0%	0%	0%
Withdrawal	14%	0%	7%	0%	0%	0%
Total Percent	100%	0%	100%	0%	100%	0%
Total Enrolled	35	0	28	0	32	0

Chabot Success Rates By Gender and Semester Course: MEDA 71A



	Fa 2007	Sp 2008	Fa 2008	Sp 2009	Fa 2009	Sp 2010
Men						
Success	33%	0%	0%	0%	100%	0%
Non-Success	33%	0%	0%	0%	0%	0%
Withdrawal	33%	0%	0%	0%	0%	0%
Total Percent	100%	0%	0%	0%	100%	0%
Total Enrolled	3	0	0	0	3	0
Women						
Success	88%	0%	93%	0%	100%	0%
Non-Success	0%	0%	0%	0%	0%	0%
Withdrawal	13%	0%	7%	0%	0%	0%
Total Percent	100%	0%	100%	0%	100%	0%
Total Enrolled	32	0	28	0	29	0

Chabot Success Rates By Ethnicity and Semester Course: MEDA 71A



		Fa 2007	Sp 2008	Fa 2008	Sp 2009	Fa 2009	Sp 2010
African A	merican						
	Success	80%	0%	67%	0%	100%	0%
	Non-Success	0%	0%	0%	0%	0%	0%
	Withdrawal	20%	0%	33%	0%	0%	0%
	Total Percent	100%	0%	100%	0%	100%	0%
	Total Enrolled	5	0	3	0	7	0
Asian							
	Success	60%	0%	100%	0%	100%	0%
	Non-Success	0%	0%	0%	0%	0%	0%
	Withdrawal	40%	0%	0%	0%	0%	0%
	Total Percent	100%	0%	100%	0%	100%	0%
	Total Enrolled	5	0	5	0	5	0
Filipino							
	Success	100%	0%	100%	0%	100%	0%
	Non-Success	0%	0%	0%	0%	0%	0%
	Withdrawal	0%	0%	0%	0%	0%	0%
	Total Percent	100%	0%	100%	0%	100%	0%
	Total Enrolled	3	0	2	0	6	0
Latino							
	Success	83%	0%	100%	0%	100%	0%
	Non-Success	0%	0%	0%	0%	0%	0%
	Withdrawal	17%	0%	0%	0%	0%	0%
	Total Percent	100%	0%	100%	0%	100%	0%
	Total Enrolled	12	0	9	0	7	0
Middle Ea	astern						
	Success	100%	0%	0%	0%	0%	0%
	Non-Success	0%	0%	0%	0%	0%	0%
	Withdrawal	0%	0%	0%	0%	0%	0%

	Total Percent	100%	0%	0%	0%	0%	0%
	Total Enrolled	1	0	0	0	0	0
Native American							
	Success	0%	0%	0%	0%	0%	0%
	Non-Success	0%	0%	0%	0%	0%	0%
	Withdrawal	0%	0%	0%	0%	0%	0%
	Total Percent	0%	0%	0%	0%	0%	0%
	Total Enrolled	0	0	0	0	0	0
Pacific Is	lander						
	Success	0%	0%	100%	0%	0%	0%
	Non-Success	0%	0%	0%	0%	0%	0%
	Withdrawal	0%	0%	0%	0%	0%	0%
	Total Percent	0%	0%	100%	0%	0%	0%
	Total Enrolled	0	0	1	0	0	0
White							
	Success	100%	0%	88%	0%	100%	0%
	Non-Success	0%	0%	0%	0%	0%	0%
	Withdrawal	0%	0%	13%	0%	0%	0%
	Total Percent	100%	0%	100%	0%	100%	0%
	Total Enrolled	7	0	8	0	4	0