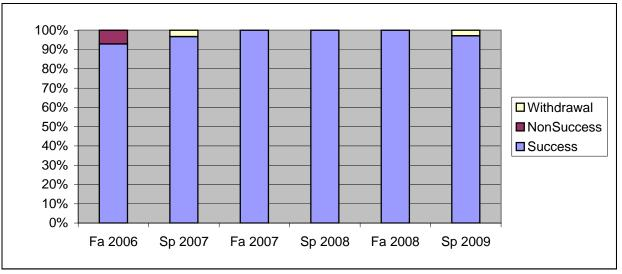
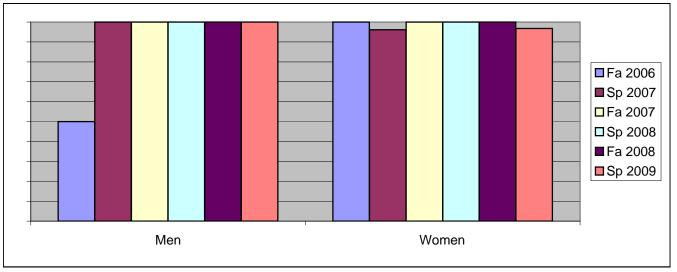
Chabot Success, Non-Success, and Withdrawal Rates By Semester Course: NURS 59



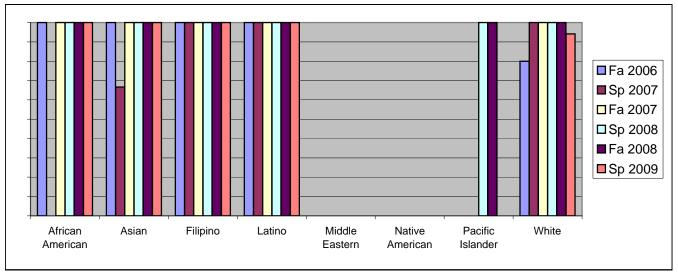
	Fa 2006	Sp 2007	Fa 2007	Sp 2008	Fa 2008	Sp 2009
Success	93%	97%	100%	100%	100%	97%
Non-Success	7%	0%	0%	0%	0%	0%
Withdrawal	0%	3%	0%	0%	0%	3%
Total Percent	100%	100%	100%	100%	100%	100%
Total Enrolled	14	30	12	38	13	34

Chabot Success Rates By Gender and Semester Course: NURS 59



	Fa 2006	Sp 2007	Fa 2007	Sp 2008	Fa 2008	Sp 2009
Men		-		-		-
Success	50%	100%	100%	100%	100%	100%
Non-Success	50%	0%	0%	0%	0%	0%
Withdrawal	0%	0%	0%	0%	0%	0%
Total Percent	100%	100%	100%	100%	100%	100%
Total Enrolled	2	4	1	6	3	3
Women						
Success	100%	96%	100%	100%	100%	97%
Non-Success	0%	0%	0%	0%	0%	0%
Withdrawal	0%	4%	0%	0%	0%	3%
Total Percent	100%	100%	100%	100%	100%	100%
Total Enrolled	12	26	11	32	10	31

Chabot Success Rates By Ethnicity and Semester Course: NURS 59



		Fa 2006	Sp 2007	Fa 2007	Sp 2008	Fa 2008	Sp 2009
African A	merican						
	Success	100%	0%	100%	100%	100%	100%
	Non-Success	0%	0%	0%			0%
	Withdrawal	0%	0%	0%	0%	0%	0%
	Total Percent	100%	0%	100%	100%	100%	100%
	Total Enrolled	1	0	1	3	2	1
Asian							
	Success	100%	67%	100%	100%	100%	100%
	Non-Success	0%	0%	0%	0%	0%	0%
	Withdrawal	0%	33%	0%	0%	0%	0%
	Total Percent	100%	100%	100%	100%	100%	100%
	Total Enrolled	4	3	2	2	1	6
Filipino							
	Success	100%	100%	100%	100%	100%	100%
	Non-Success	0%	0%	0%	0%	0%	0%
	Withdrawal	0%	0%	0%	0%	0%	0%
	Total Percent	100%	100%	100%	100%	100%	100%
	Total Enrolled	2	10	3	10	4	4
Latino							
	Success	100%	100%	100%	100%	100%	100%
	Non-Success	0%	0%	0%	0%	0%	0%
	Withdrawal	0%	0%	0%	0%	0%	0%
	Total Percent	100%	100%	100%	100%	100%	100%
	Total Enrolled	1	2	2	6	2	3
Middle E	astern						
	Success	0%	0%	0%	0%	0%	0%
	Non-Success	0%	0%	0%	0%	0%	0%
	Withdrawal	0%	0%	0%	0%	0%	0%
	Total Percent	0%	0%	0%	0%	0%	0%
	Total Enrolled	0	0	0	0	0	0
Native A	merican						
	Success	0%	0%	0%	0%	0%	0%
	Non-Success	0%	0%	0%	0%	0%	0%
	Withdrawal	0%	0%	0%	0%	0%	0%

	Total Percent	0%	0%	0%	0%	0%	0%
	Total Enrolled	0	0	0	0	0	0
Pacific Is	slander						
	Success	0%	0%	0%	100%	100%	0%
	Non-Success	0%	0%	0%	0%	0%	0%
	Withdrawal	0%	0%	0%	0%	0%	0%
	Total Percent	0%	0%	0%	100%	100%	0%
	Total Enrolled	0	0	0	1	1	0
White							
WINCO							
Tinte	Success	80%	100%	100%	100%	100%	94%
White	Success Non-Success	80% 20%	100% 0%	100% 0%	100% 0%	100% 0%	94% 0%
mile							• • • • •
Wince	Non-Success	20%	0%	0%	0%	0%	0%