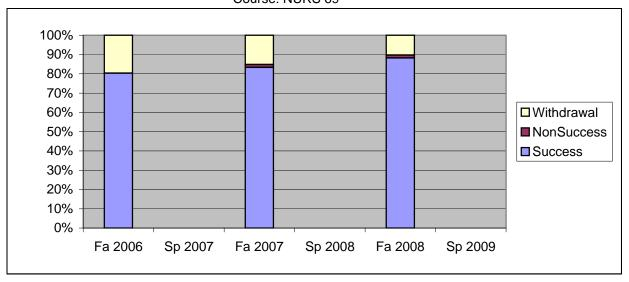
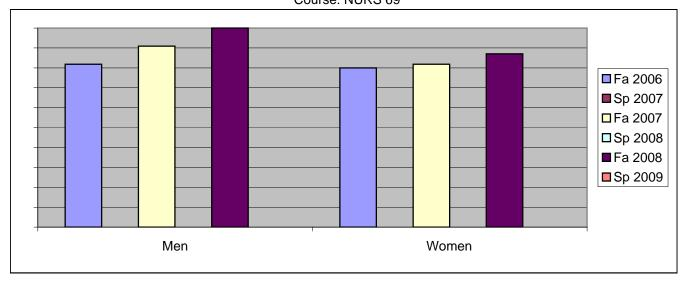
Chabot Success, Non-Success, and Withdrawal Rates By Semester Course: NURS 69



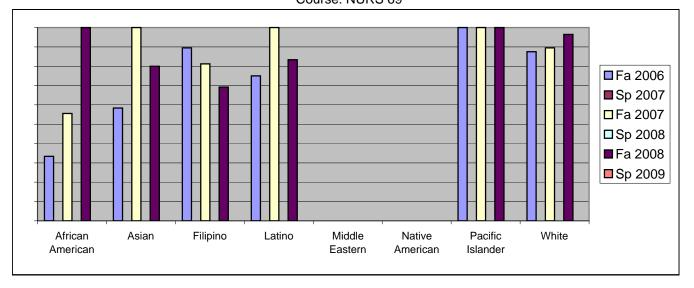
	Fa 2006	Sp 2007	Fa 2007	Sp 2008	Fa 2008	Sp 2009
Success	80%	0%	83%	0%	88%	0%
Non-Success	0%	0%	2%	0%	1%	0%
Withdrawal	20%	0%	15%	0%	10%	0%
Total Percent	100%	0%	100%	0%	100%	0%
Total Enrolled	61	0	66	0	68	0

Chabot Success Rates By Gender and Semester Course: NURS 69



	Fa 2006	Sp 2007	Fa 2007	Sp 2008	Fa 2008	Sp 2009
Men						
Success	82%	0%	91%	0%	100%	0%
Non-Success	0%	0%	0%	0%	0%	0%
Withdrawal	18%	0%	9%	0%	0%	0%
Total Percent	100%	0%	100%	0%	100%	0%
Total Enrolled	11	0	11	0	6	0
Women						
Success	80%	0%	82%	0%	87%	0%
Non-Success	0%	0%	2%	0%	2%	0%
Withdrawal	20%	0%	16%	0%	11%	0%
Total Percent	100%	0%	100%	0%	100%	0%
Total Enrolled	50	0	55	0	62	0

Chabot Success Rates By Ethnicity and Semester Course: NURS 69



		Fa 2006	Sp 2007	Fa 2007	Sp 2008	Fa 2008	Sp 2009
African A	merican						
	Success	33%	0%	56%	0%	100%	0%
	Non-Success	0%	0%	11%	0%		
	Withdrawal	67%	0%	33%	0%		
	Total Percent	100%	0%	100%	0%	100%	0%
	Total Enrolled	3	0	9	0	4	0
Asian							
	Success	58%	0%	100%	0%	80%	0%
	Non-Success	0%	0%	0%	0%	0%	0%
	Withdrawal	42%	0%	0%	0%	20%	0%
	Total Percent	100%	0%	100%	0%	100%	0%
	Total Enrolled	12	0	3	0	10	0
Filipino							
	Success	89%	0%	81%	0%	69%	0%
	Non-Success	0%	0%	0%	0%	0%	0%
	Withdrawal	11%	0%	19%	0%	31%	0%
	Total Percent	100%	0%	100%	0%	100%	0%
	Total Enrolled	19	0	16	0	13	0
Latino							
	Success	75%	0%	100%	0%	83%	0%
	Non-Success	0%	0%	0%	0%	17%	0%
	Withdrawal	25%	0%	0%	0%	0%	0%
	Total Percent	100%	0%	100%	0%	100%	0%
	Total Enrolled	4	0	10	0	6	0
Middle E	astern						
	Success	0%	0%	0%	0%	0%	0%
	Non-Success	0%	0%	0%	0%	0%	0%
	Withdrawal	0%	0%	0%	0%	0%	0%
	Total Percent	0%	0%	0%	0%	0%	0%
	Total Enrolled	0	0	0	0	0	0
Native Ar	merican						
	Success	0%	0%	0%	0%	0%	0%
	Non-Success	0%	0%	0%	0%	0%	0%
	Withdrawal	0%	0%	0%	0%	0%	0%

	Total Percent	0%	0%	0%	0%	0%	0%	
	Total Enrolled	0	0	0	0	0	0	
Pacific Is	slander							
	Success	100%	0%	100%	0%	100%	0%	
	Non-Success	0%	0%	0%	0%	0%	0%	
	Withdrawal	0%	0%	0%	0%	0%	0%	
	Total Percent	100%	0%	100%	0%	100%	0%	
	Total Enrolled	1	0	3	0	2	0	
White	Total Enrolled	1	0	3	0	2	0	
White	Total Enrolled Success	1 88%	0	3 89%	0	2 96%	0 0%	
White		-	-	-	-	_	-	
White	Success	88%	0%	89%	0%	96%	0%	
White	Success Non-Success	88% 0%	0% 0%	89% 0%	0% 0%	96% 0%	0% 0%	