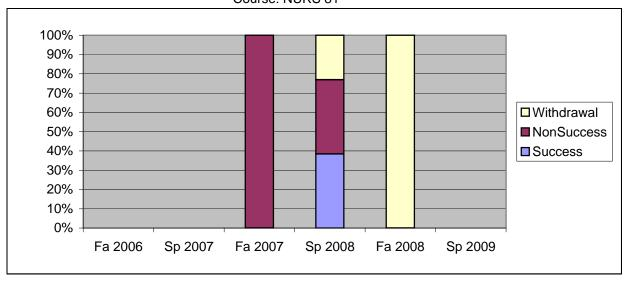
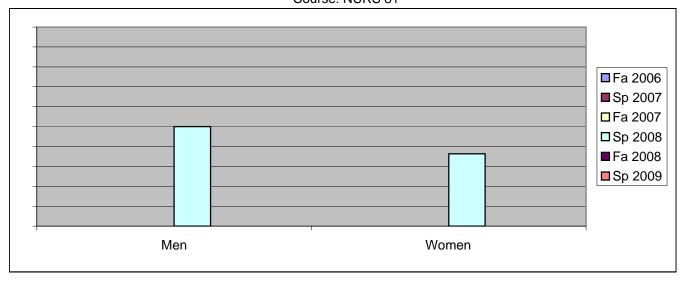
Chabot Success, Non-Success, and Withdrawal Rates By Semester Course: NURS 81



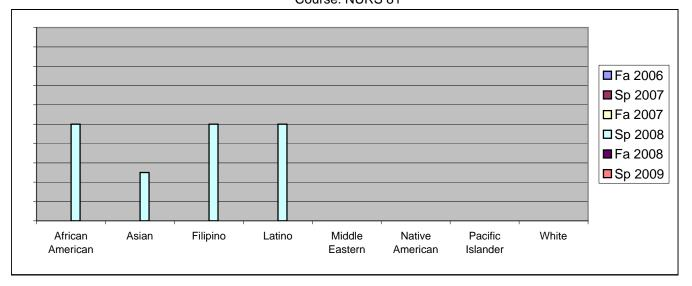
	Fa 2006	Sp 2007	Fa 2007	Sp 2008	Fa 2008	Sp 2009
Success	0%	0%	0%	38%	0%	0%
Non-Success	0%	0%	100%	38%	0%	0%
Withdrawal	0%	0%	0%	23%	100%	0%
Total Percent	0%	0%	100%	100%	100%	0%
Total Enrolled	0	0	1	13	1	0

Chabot Success Rates By Gender and Semester Course: NURS 81



	Fa 2006	Sp 2007	Fa 2007	Sp 2008	Fa 2008	Sp 2009
Men		•		·		•
Success	0%	0%	0%	50%	0%	0%
Non-Success	0%	0%	0%	50%	0%	0%
Withdrawal	0%	0%	0%	0%	100%	0%
Total Percent	0%	0%	0%	100%	100%	0%
Total Enrolled	0	0	0	2	1	0
Women						
Success	0%	0%	0%	36%	0%	0%
Non-Success	0%	0%	100%	36%	0%	0%
Withdrawal	0%	0%	0%	27%	0%	0%
Total Percent	0%	0%	100%	100%	0%	0%
Total Enrolled	0	0	1	11	0	0

Chabot Success Rates By Ethnicity and Semester Course: NURS 81



		Fa 2006	Sp 2007	Fa 2007	Sp 2008	Fa 2008	Sp 2009		
African American									
	Success	0%							
	Non-Success	0%				0%	0%		
	Withdrawal	0%	0%	0%	0%	0%	0%		
	Total Percent	0%			100%				
	Total Enrolled	0	0	1	4	0	0		
Asian									
	Success	0%					0%		
	Non-Success	0%				0%	0%		
	Withdrawal	0%	0%	0%	75%	100%	0%		
	Total Percent	0%	0%	0%	100%	100%	0%		
	Total Enrolled	0	0	0	4	1	0		
Filipino									
	Success	0%	0%	0%	50%	0%	0%		
	Non-Success	0%	0%	0%	50%	0%	0%		
	Withdrawal	0%	0%	0%	0%	0%	0%		
	Total Percent	0%	0%	0%	100%	0%	0%		
	Total Enrolled	0	0	0	2	0	0		
Latino									
	Success	0%	0%	0%	50%	0%	0%		
	Non-Success	0%	0%	0%	50%	0%	0%		
	Withdrawal	0%	0%	0%	0%	0%	0%		
	Total Percent	0%	0%	0%	100%	0%	0%		
	Total Enrolled	0	0	0	2	0	0		
Middle Eastern									
	Success	0%	0%	0%	0%	0%	0%		
	Non-Success	0%	0%	0%	0%	0%	0%		
	Withdrawal	0%	0%	0%	0%	0%	0%		
	Total Percent	0%	0%	0%	0%	0%	0%		
	Total Enrolled	0	0	0	0	0	0		
Native American									
	Success	0%	0%	0%	0%	0%	0%		
	Non-Success	0%	0%	0%	0%	0%	0%		
	Withdrawal	0%	0%	0%	0%	0%	0%		

	Total Percent	0%	0%	0%	0%	0%	0%
	Total Enrolled	0	0	0	0	0	0
Pacific Is	slander						
	Success	0%	0%	0%	0%	0%	0%
	Non-Success	0%	0%	0%	0%	0%	0%
	Withdrawal	0%	0%	0%	0%	0%	0%
	Total Percent	0%	0%	0%	0%	0%	0%
	Total Enrolled	0	0	0	0	0	0
White							
	Success	0%	0%	0%	0%	0%	0%
	Non-Success	0%	0%	0%	100%	0%	0%
	Withdrawal	0%	0%	0%	0%	0%	0%
	Total Percent	0%	0%	0%	100%	0%	0%
	Total Enrolled	0	0	0	1	0	0