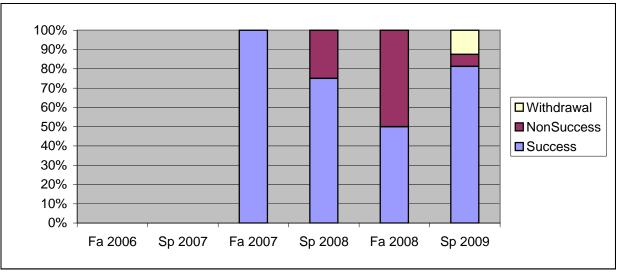
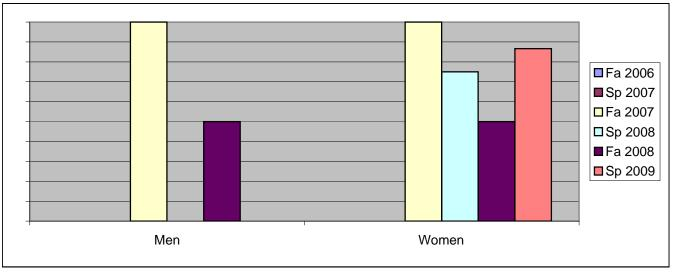
Chabot Success, Non-Success, and Withdrawal Rates By Semester Course: NURS 84



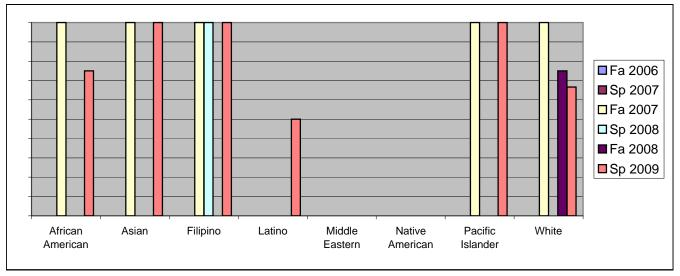
	Fa 2006	Sp 2007	Fa 2007	Sp 2008	Fa 2008	Sp 2009
Success	0%	0%	100%	75%	50%	81%
Non-Success	0%	0%	0%	25%	50%	6%
Withdrawal	0%	0%	0%	0%	0%	13%
Total Percent	0%	0%	100%	100%	100%	100%
Total Enrolled	0	0	11	4	6	16

Chabot Success Rates By Gender and Semester Course: NURS 84



	Fa 2006	Sp 2007	Fa 2007	Sp 2008	Fa 2008	Sp 2009
Men						
Success	0%	0%	100%	0%	50%	0%
Non-Success	0%	0%	0%	0%	50%	0%
Withdrawal	0%	0%	0%	0%	0%	100%
Total Percent	0%	0%	100%	0%	100%	100%
Total Enrolled	0	0	2	0	2	1
Women						
Success	0%	0%	100%	75%	50%	87%
Non-Success	0%	0%	0%	25%	50%	7%
Withdrawal	0%	0%	0%	0%	0%	7%
Total Percent	0%	0%	100%	100%	100%	100%
Total Enrolled	0	0	9	4	4	15

Chabot Success Rates By Ethnicity and Semester Course: NURS 84



		Fa 2006	Sp 2007	Fa 2007	Sp 2008	Fa 2008	Sp 2009
African American							
	Success	0%			0%	0%	75%
	Non-Success	0%					
	Withdrawal	0%					25%
	Total Percent	0%	0%	100%	100%	0%	100%
	Total Enrolled	0	0	2	1	0	4
Asian							
	Success	0%			0%	0%	100%
	Non-Success	0%			0%		
	Withdrawal	0%	0%	0%	0%	0%	0%
	Total Percent	0%	0%	100%	0%	0%	100%
	Total Enrolled	0	0	2	0	0	3
Filipino							
	Success	0%					100%
	Non-Success	0%					0%
	Withdrawal	0%			0%	0%	0%
	Total Percent	0%					100%
	Total Enrolled	0	0	5	2	1	2
Latino							
	Success	0%					
	Non-Success	0%					
	Withdrawal	0%			0%	0%	0%
	Total Percent	0%	0%	0%	0%	0%	100%
	Total Enrolled	0	0	0	0	0	2
Middle E	astern						
	Success	0%					
	Non-Success	0%					
	Withdrawal	0%					
	Total Percent	0%	0%	0%	0%	0%	0%
	Total Enrolled	0	0	0	0	0	0
Native American							
	Success	0%					
	Non-Success	0%			0%	0%	0%
	Withdrawal	0%	0%	0%	0%	0%	0%

	Total Percent	0%	0%	0%	0%	0%	0%
	Total Enrolled	0	0	0	0	0	0
Pacific Is	slander						
	Success	0%	0%	100%	0%	0%	100%
	Non-Success	0%	0%	0%	0%	0%	0%
	Withdrawal	0%	0%	0%	0%	0%	0%
	Total Percent	0%	0%	100%	0%	0%	100%
	Total Enrolled	0	0	1	0	0	1
White							
	Success	0%	0%	100%	0%	75%	67%
	Non-Success	0%	0%	0%	0%	25%	0%
	Withdrawal	0%	0%	0%	0%	0%	33%
	Total Percent	0%	0%	100%	0%	100%	100%
	Total Enrolled	0	0	1	0	4	3