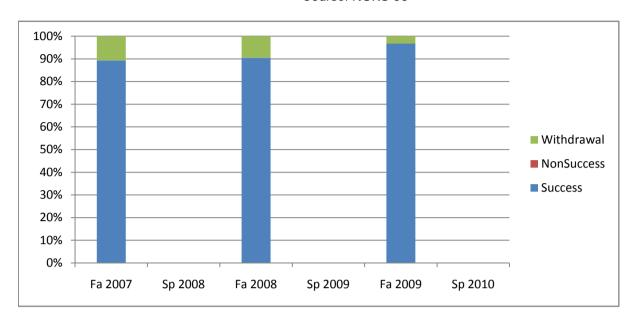
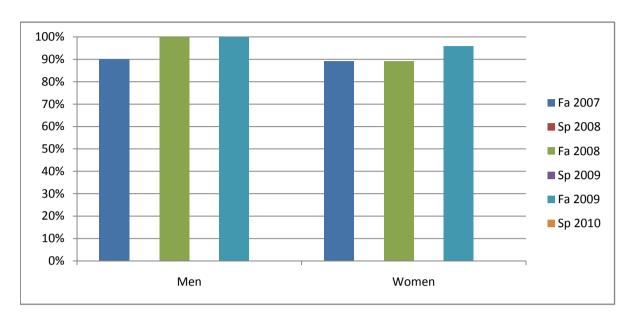
Chabot Success, Non-Success, and Withdrawal Rates By Semester Course: NURS 56



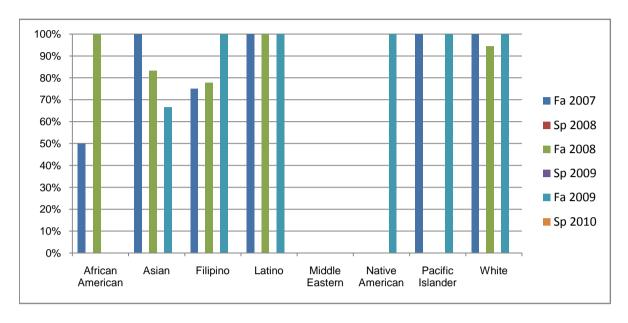
	Fa 2007	Sp 2008	Fa 2008	Sp 2009	Fa 2009	Sp 2010
Success	89%	0%	90%	0%	97%	0%
Non-Success	0%	0%	0%	0%	0%	0%
Withdrawal	11%	0%	10%	0%	3%	0%
Total Percent	100%	0%	100%	0%	100%	0%
Total Enrolled	47	0	42	0	31	0

Chabot Success Rates By Gender and Semester Course: NURS 56



	Fa 2007	Sp 2008	Fa 2008	Sp 2009	Fa 2009	Sp 2010
Men		•		·		•
Success	90%	0%	100%	0%	100%	0%
Non-Success	0%	0%	0%	0%	0%	0%
Withdrawal	10%	0%	0%	0%	0%	0%
Total Percent	100%	0%	100%	0%	100%	0%
Total Enrolled	10	0	5	0	4	0
Women						
Success	89%	0%	89%	0%	96%	0%
Non-Success	0%	0%	0%	0%	0%	0%
Withdrawal	11%	0%	11%	0%	4%	0%
Total Percent	100%	0%	100%	0%	100%	0%
Total Enrolled	37	0	37	0	25	0

Chabot Success Rates By Ethnicity and Semester Course: NURS 56



		Fa 2007	Sp 2008	Fa 2008	Sp 2009	Fa 2009	Sp 2010
African Am	erican						
	Success	50%	0%	100%	0%	0%	0%
	Non-Success	0%	0%	0%	0%	0%	0%
	Withdrawal	50%	0%	0%	0%	0%	0%
	Total Percent	100%	0%	100%	0%	0%	0%
	Total Enrolled	4	0	1	0	0	0
Asian							
	Success	100%	0%	83%	0%	67%	0%
	Non-Success	0%	0%	0%	0%	0%	0%
	Withdrawal	0%	0%	17%	0%	33%	0%
	Total Percent	100%	0%	100%	0%	100%	0%
	Total Enrolled	3	0	6	0	3	0
Filipino							
	Success	75%	0%	78%	0%	100%	0%
	Non-Success	0%	0%	0%	0%	0%	0%
	Withdrawal	25%	0%	22%	0%	0%	0%
	Total Percent	100%	0%	100%	0%	100%	0%
	Total Enrolled	12	0	9	0	4	0
Latino							
	Success	100%	0%	100%	0%	100%	0%
	Non-Success	0%	0%	0%	0%	0%	0%
	Withdrawal	0%	0%	0%	0%	0%	0%
	Total Percent	100%	0%	100%	0%	100%	0%
	Total Enrolled	10	0	4	0	6	0
Middle Eastern							
	Success	0%	0%	0%	0%	0%	0%
	Non-Success	0%	0%	0%	0%	0%	0%
	Withdrawal	0%	0%	0%	0%	0%	0%

	Total Percent	0%	0%	0%	0%	0%	0%
	Total Enrolled	0	0	0	0	0	0
Native A	merican						
	Success	0%	0%	0%	0%	100%	0%
	Non-Success	0%	0%	0%	0%	0%	0%
	Withdrawal	0%	0%	0%	0%	0%	0%
	Total Percent	0%	0%	0%	0%	100%	0%
	Total Enrolled	0	0	0	0	1	0
Pacific Is	lander						
	Success	100%	0%	0%	0%	100%	0%
	Non-Success	0%	0%	0%	0%	0%	0%
	Withdrawal	0%	0%	0%	0%	0%	0%
	Total Percent	100%	0%	0%	0%	100%	0%
	Total Enrolled	3	0	0	0	2	0
White							
	Success	100%	0%	94%	0%	100%	0%
	Non-Success	0%	0%	0%	0%	0%	0%
	Withdrawal	0%	0%	6%	0%	0%	0%
	Total Percent	100%	0%	100%	0%	100%	0%
	Total Enrolled	11	0	18	0	11	0