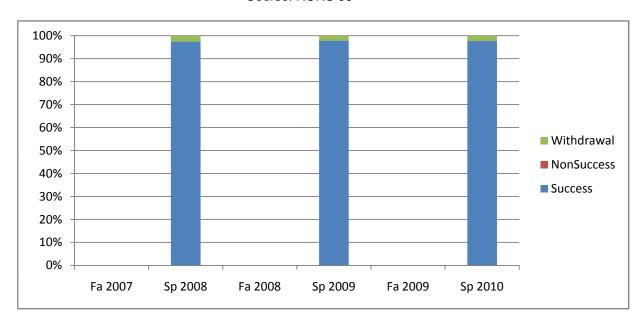
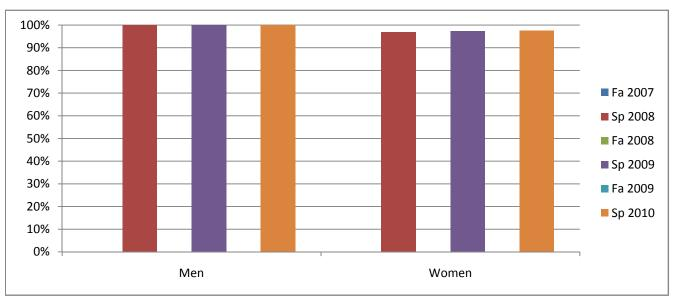
Chabot Success, Non-Success, and Withdrawal Rates By Semester Course: NURS 66



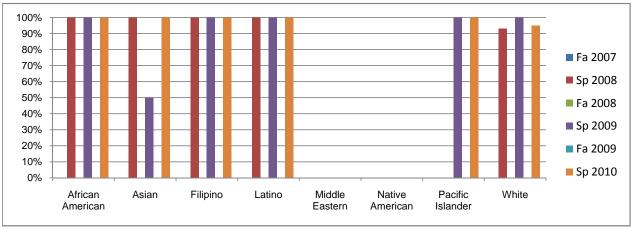
	Fa 2007	Sp 2008	Fa 2008	Sp 2009	Fa 2009	Sp 2010
Success	0%	97%	0%	98%	0%	98%
Non-Success	0%	0%	0%	0%	0%	0%
Withdrawal	0%	3%	0%	2%	0%	2%
Total Percent	0%	100%	0%	100%	0%	100%
Total Enrolled	0	39	0	46	0	43

Chabot Success Rates By Gender and Semester Course: NURS 66



	Fa 2007	Sp 2008	Fa 2008	Sp 2009	Fa 2009	Sp 2010
Men						
Success	0%	100%	0%	100%	0%	100%
Non-Success	0%	0%	0%	0%	0%	0%
Withdrawal	0%	0%	0%	0%	0%	0%
Total Percent	0%	100%	0%	100%	0%	100%
Total Enrolled	0	7	0	8	0	3
Women						
Success	0%	97%	0%	97%	0%	98%
Non-Success	0%	0%	0%	0%	0%	0%
Withdrawal	0%	3%	0%	3%	0%	3%
Total Percent	0%	100%	0%	100%	0%	100%
Total Enrolled	0	32	0	38	0	40

Chabot Success Rates By Ethnicity and Semester Course: NURS 66



		Fa 2007	Sp 2008	Fa 2008	Sp 2009	Fa 2009	Sp 2010
African Ame	rican						
	Success	0%	100%	0%	100%	0%	100%
	Non-Success	0%	0%	0%	0%	0%	0%
	Withdrawal	0%	0%	0%	0%	0%	0%
	Total Percent	0%	100%	0%	100%	0%	100%
	Total Enrolled	0	2	0	5	0	1
Asian							
	Success	0%	100%	0%	50%	0%	100%
	Non-Success	0%	0%	0%	0%	0%	0%
	Withdrawal	0%	0%	0%	50%	0%	0%
	Total Percent	0%	100%	0%	100%	0%	100%
	Total Enrolled	0	5	0	2	0	8
ilipino	Total Ellionoa	· ·	ŭ	ŭ	_	•	ŭ
•	Success	0%	100%	0%	100%	0%	100%
	Non-Success	0%	0%	0%	0%	0%	0%
	Withdrawal	0%	0%	0%	0%	0%	0%
	Total Percent	0%	100%	0%	100%	0%	100%
	Total Enrolled	0	12	0	12	0	9
_atino		•		-		-	
	Success	0%	100%	0%	100%	0%	100%
	Non-Success	0%	0%	0%	0%	0%	0%
	Withdrawal	0%	0%	0%	0%	0%	0%
	Total Percent	0%	100%	0%	100%	0%	100%
	Total Enrolled	0	3	0	5	0	4
/liddle Easte		ŭ	ŭ	ŭ	ŭ	•	-
	Success	0%	0%	0%	0%	0%	0%
	Non-Success	0%	0%	0%	0%	0%	0%
	Withdrawal	0%	0%	0%	0%	0%	0%
	Total Percent	0%	0%	0%	0%	0%	0%
	Total Enrolled	0	0	0	0	0	0
Native Ameri		U	U	U	U	U	U
valive Aillei	Success	0%	0%	0%	0%	0%	0%
	Non-Success	0%	0%	0%	0%	0%	0%
	Withdrawal	0%	0%	0%	0%	0%	0%
	Total Percent	0%	0%	0%	0%	0%	0%
	Total Enrolled	0	0	0	0	0	0
Pacific Island		00/	00/	00/	4000/	00/	4000/
	Success	0%	0%	0%	100%	0%	100%
	Non-Success	0%	0%	0%	0%	0%	0%
	Withdrawal	0%	0%	0%	0%	0%	0%
	Total Percent	0%	0%	0%	100%	0%	100%
	Total Enrolled	0	0	0	1	0	1
White	_						
	Success	0%	93%	0%	100%	0%	95%
	Non-Success	0%	0%	0%	0%	0%	0%
	Withdrawal	0%	7%	0%	0%	0%	5%
	Total Percent	0%	100%	0%	100%	0%	100%
	Total Enrolled	0	14	0	17	0	19