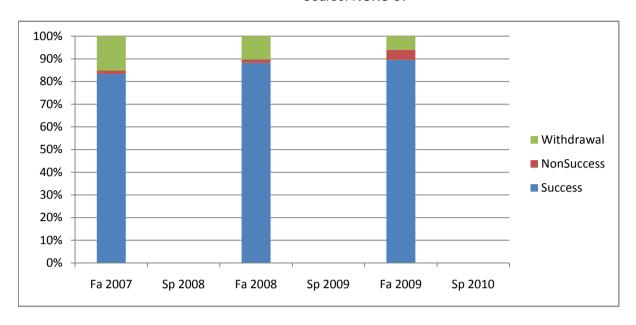
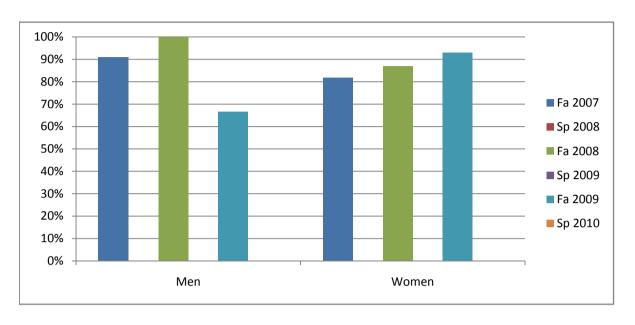
Chabot Success, Non-Success, and Withdrawal Rates By Semester Course: NURS 69



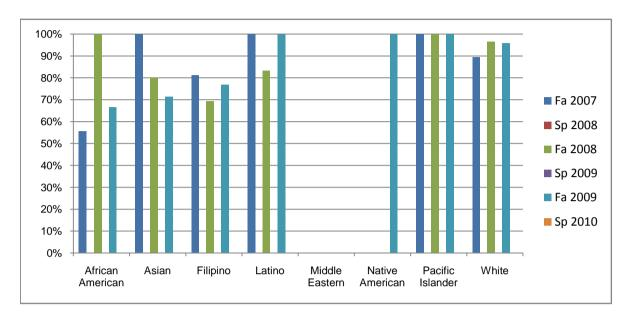
	Fa 2007	Sp 2008	Fa 2008	Sp 2009	Fa 2009	Sp 2010
Success	83%	0%	88%	0%	90%	0%
Non-Success	2%	0%	1%	0%	4%	0%
Withdrawal	15%	0%	10%	0%	6%	0%
Total Percent	100%	0%	100%	0%	100%	0%
Total Enrolled	66	0	68	0	67	0

Chabot Success Rates By Gender and Semester Course: NURS 69



	Fa 2007	Sp 2008	Fa 2008	Sp 2009	Fa 2009	Sp 2010
Men		•		·		
Success	91%	0%	100%	0%	67%	0%
Non-Success	0%	0%	0%	0%	17%	0%
Withdrawal	9%	0%	0%	0%	17%	0%
Total Percent	100%	0%	100%	0%	100%	0%
Total Enrolled	11	0	6	0	6	0
Women						
Success	82%	0%	87%	0%	93%	0%
Non-Success	2%	0%	2%	0%	4%	0%
Withdrawal	16%	0%	11%	0%	4%	0%
Total Percent	100%	0%	100%	0%	100%	0%
Total Enrolled	55	0	62	0	57	0

Chabot Success Rates By Ethnicity and Semester Course: NURS 69



		Fa 2007	Sp 2008	Fa 2008	Sp 2009	Fa 2009	Sp 2010
African Ar	nerican						
	Success	56%	0%	100%	0%	67%	0%
	Non-Success	11%	0%	0%	0%	0%	0%
	Withdrawal	33%	0%	0%	0%	33%	0%
	Total Percent	100%	0%	100%	0%	100%	0%
	Total Enrolled	9	0	4	0	3	0
Asian							
	Success	100%	0%	80%	0%	71%	0%
	Non-Success	0%	0%	0%	0%	14%	0%
	Withdrawal	0%	0%	20%	0%	14%	0%
	Total Percent	100%	0%	100%	0%	100%	0%
	Total Enrolled	3	0	10	0	7	0
Filipino							
	Success	81%	0%	69%	0%	77%	0%
	Non-Success	0%	0%	0%	0%	15%	0%
	Withdrawal	19%	0%	31%	0%	8%	0%
	Total Percent	100%	0%	100%	0%	100%	0%
	Total Enrolled	16	0	13	0	13	0
Latino							
	Success	100%	0%	83%	0%	100%	0%
	Non-Success	0%	0%	17%	0%	0%	0%
	Withdrawal	0%	0%	0%	0%	0%	0%
	Total Percent	100%	0%	100%	0%	100%	0%
	Total Enrolled	10	0	6	0	11	0
Middle Ea	stern						
	Success	0%	0%	0%	0%	0%	0%
	Non-Success	0%	0%	0%	0%	0%	0%
	Withdrawal	0%	0%	0%	0%	0%	0%

	Total Percent	0%	0%	0%	0%	0%	0%
	Total Enrolled	0	0	0	0	0	0
Native A	merican						
	Success	0%	0%	0%	0%	100%	0%
	Non-Success	0%	0%	0%	0%	0%	0%
	Withdrawal	0%	0%	0%	0%	0%	0%
	Total Percent	0%	0%	0%	0%	100%	0%
	Total Enrolled	0	0	0	0	2	0
Pacific Is	slander						
	Success	100%	0%	100%	0%	100%	0%
	Non-Success	0%	0%	0%	0%	0%	0%
	Withdrawal	0%	0%	0%	0%	0%	0%
	Total Percent	100%	0%	100%	0%	100%	0%
	Total Enrolled	3	0	2	0	2	0
White							
	Success	89%	0%	96%	0%	96%	0%
	Non-Success	0%	0%	0%	0%	0%	0%
	Withdrawal	11%	0%	4%	0%	4%	0%
	Total Percent	100%	0%	100%	0%	100%	0%
	Total Enrolled	19	0	28	0	24	0